BCPS Parent Survey 2018

run on 10/18/2018







_	_	
W.	J	
	-4	

Parent Survey for Schools

1 survey(s) 138 response(s)

Report Filters

School: Race: Grade: N/A N/A N/A

Gender: Ethnicity: Tag: N/A N/A N/A

run on 10/18/2018



Parent Survey for Schools

1 survey(s) 138 response(s)



AdvancED Certified Content

Report Summary

Overall Score: 4.1

Network Average: 4.02



By Survey Section

Section Score | Network Average




Network Average: 4.06



Governance and Leadership: 4.08

Network Average: 3.96



Teaching and Assessing for Learning: 4.07

Network Average: 3.98



Resources and Support Systems: 4.05


Network Average: 4.05



Using Results for Continuous

Improvement: 4.09

Network Average: 4.01





BCPS Parent Survey 2018

run on 10/18/2018



Parent Survey for Schools

1 survey(s) 138 response(s)

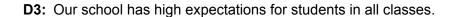


AdvancED Certified Content

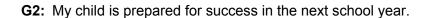
Highest Scoring Items



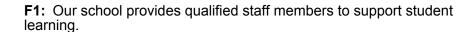















E8: All of my child's teachers report on my child's progress in easy to understand language.





BCPS Parent Survey 2018

run on 10/18/2018



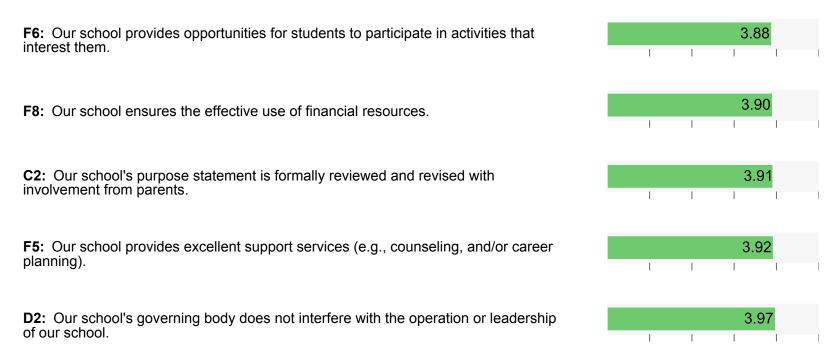
Parent Survey for Schools

1 survey(s) 138 response(s)



AdvancED Certified Content

Lowest Scoring Items





Rarent Survey for Schools

1 survey(s) 138 response(s)



AdvancED Certified Content

Demo	graphics	Number of Responses Percentages of Total Responses						
1. Gender								
	Male	44 33%						
	Female	90 67%	6					
		134 respondents						
2. Race								
	American Indian or Alaska Native	1%						
	Asian	1%						
	Black or African American	10 7%						
	White		109 81%					
	Two or more races	13 10%						
		134 respondents						
3. Ethnicity								
	Hispanic	32 24%						

Not Hispanic or Latino 103 76%

135 respondents

4. Grade

Pre-K 3 2% K 18 13%

1st grade 24 17%

2nd grade 22 16%

3rd grade 23 17%

4th grade 10 7%

5th grade 33 24%

7th grade 3 2%

8th grade 1%

10th grade 1%

138 respondents



BCPS Parent Survey 2018 run on 10/18/2018



Rarent Survey for Schools

1 survey(s) 138 response(s)



AdvancED Certified Content

C. Purpose and Direction

Section score: 4.05 Network average: 4.06	Strongly Agree Neutral Disa Agree		Disagree	Disagree Strongly Disagree				
	5	4	3	2	1			
	Number of Responses							
		Pe	rcentage o	of Total Res	ponses			
Our school's purpose statement is clearly focused on	54	5	59	14 2	2 1	1		
student success.	41% 131 respondent		5% 1	11% 29	% 1%	1%		
2. Our school's purpose statement is formally reviewed and	38	5	50	29 8	3 4	2		
revised with involvement from parents.	29% 131 respondent		3% 2	22% 69	3%	2%		
3. Our school has established goals and a plan for	46	5	59	15 8	3	0		
improving student learning.	35% 131 respondent		5% 1	1% 69	% 2%	0%		

D. Governance and Leadership Section score: 4.08 Network average: 3.96	Strongly Agree	Agree	Neutral	Disagree	Strongly Disagree	Not		
_						Applicable		
	5	4	3	2	1			
			Number	of Respons	f Responses			
		Pe	rcentage o	of Total Res	ponses			
Our school's governing body operates responsibly and	33	6	6	22 2	2 1	0		
functions effectively.	27% 124 responder		3% 1	18% 29	% 1%	0%		
2. Our school's governing body does not interfere with the	31	5	5	30	1 2	5		
operation or leadership of our school.	25% 124 responder		! % 2	24% 19	% 2%	4%		
3. Our school has high expectations for students in all	50	5	9	11 3	1	0		
classes.	40% 124 responder		3%	9% 29	/ 1%	0%		
4. Our school shares responsibility for student learning with	42	5	3	17	1 2	6		
its stakeholders.	34% 124 responder	_	3% 1	3'	% 2%	5%		
5. Our school communicates effectively about the school's	44	5	6	17	1 3	0		
goals and activities.	35% 124 responder		5% 1	14% 3	% 2%	0%		
6. Our school provides opportunities for stakeholders to be	41	5	6	18 2	2 2	5		
involved in the school.	33% 124 responder	45	5% 1	15% 29	% 2%	4%		

E. Teaching and Assessing for Learning Section score: 4.07 Network average: 3.98	Strongly Agree 5	Agree 4	Neutral 3	Disagree 2	Strongly Disagree	Not Applicable
			Number	of Respons	es	
		Pe	rcentage o	of Total Res	ponses	
All of my child's teachers provide an equitable curriculum	53	4	17	4 1	1 4	0
that meets his/her learning needs.	45% 119 responder		9%	3% 9%	% 3%	0%
2. All of my child's teachers give work that challenges my child.	51	4	15	11 9	3	0
	43% 119 responder		8%	9% 8%	% 3%	0%
3. All of my child's teachers use a variety of teaching	52	4	10	16 7	7 4	0
strategies and learning activities.	44% 119 responder		1% 1	3% 69	3%	0%
4. All of my child's teachers meet his/her learning needs by	49	3	37	16 1	0 7	0
individualizing instruction.	41% 119 responder		1% 1	3% 89	% 6%	0%
5. All of my child's teachers work as a team to help my child	48	4	12	19 8	3 2	0
learn.	40% 119 responder		5% 1	6% 79	% 2%	0%
6. All of my child's teachers help me to understand my	50	4	14	12 7		0
child's progress.	42% 119 responder		7% 1	0% 69	% 5%	0%
All of my child's teachers keep me informed regularly of how my child is being graded.	50	4	12	9 12	2 6	0

	42% 119 respondents	35%	8%	10%	5%	0%
8. All of my child's teachers report on my child's progress in	54	46	11	5	3	0
easy to understand language.	45% 119 respondents	39%	9%	4%	3%	0%
9. My child sees a relationship between what is being taught and his/her everyday life.	40	57	13	7	2	0
	34% 119 respondents	48%	11%	6%	2%	0%
10. My child knows the expectations for learning in all classes.	48	55	7	8	1	0
	40% 119 respondents	46%	6%	7%	1%	0%
	42	45	19	7	2	4
11. My child has at least one adult advocate in the school.	35% 119 respondents	38%	16%	6%	2%	3%
12. My child is given multiple assessments to measure his/	44	56	13	3	3	0
her understanding of what was taught.	37% 119 respondents	47%	11%	3%	3%	0%
13. My child has up-to-date computers and other	43	53	14	7	2	0
technology to learn.	36% 119 respondents	45%	12%	6%	2%	0%
14. My child has access to support services based on his/	38	50	18	8	1	4
her identified needs.	32% 119 respondents	42%	15%	7%	1%	3%

F. Resources	and	Support
Systems		

Strongly Agree	Agree	Neutral	Disagree	Strongly Disagree	Not Applicable
5	4	3	2	1	

Section score: 4.05 Network average: 4.05	5	4	3	2		1		
		Number of Responses						
		Perc	entage of	Total	Respon	ses		
Our school provides qualified staff members to support	48	50	1;	3	3	1	0	
student learning.	42% 115 respondents	43%	11	%	3%	1%	0%	
2. Our school provides an adequate supply of learning resources that are current and in good condition.	40	58	14	1	3	0	0	
	35% 115 respondents	50%	12	%	3%	0%	0%	
3. Our school provides a safe learning environment.	45	51	10)	3	6	0	
	39% 115 respondents	44%	9%	6	3%	5%	0%	
4. Our school provides students with access to a variety of	44	54	12	2	3	1	1	
information resources to support their learning.	38% 115 respondents	47%	10	%	3%	1%	1%	
5. Our school provides excellent support services (e.g.,	32	35	3	5	5	0	8	
counseling, and/or career planning).	28% 115 respondents	30%	30	%	4%	0%	7%	
6. Our school provides opportunities for students to	30	47	25	;	11	2	0	
participate in activities that interest them.	26% 115 respondents	41%	229	%	10%	2%	0%	
7. Our school ensures that the facilities support student learning.	36	62	14	1	3	0	0	

	31% 115 respondents	54%	12%	3%	0%	0%
8. Our school ensures the effective use of financial resources.	27	47	28	6	1	6
	23% 115 respondents	41%	24%	5%	1%	5%
9. Our school ensures that instructional time is protected and interruptions are minimized.	37	55	19	2	1	1
	32% 115 respondents	48%	17%	2%	1%	1%

G. Using Results for Continuous Improvement

Section score: 4.09 Network average: 4.01

Strongly Agree	Agree	Neutral	Disagree	Strongly Disagree	Not Applicable
5	4	3	2	1	

	Number of Responses							
		Percentage of Total Responses						
Our school ensures that all staff members monitor and report the achievement of school goals.	34	52	20	5	0	2		
	30% 113 respondents	46%	18%	4%	0%	2%		
2. My child is prepared for success in the next school year.	48	49	8	6	1	1		
	42% 113 respondents	43%	7%	5%	1%	1%		
3. My child has administrators and teachers that monitor	39	51	11	9	3	0		
and inform me of his/her learning progress.	35% 113 respondents	45%	10%	8%	3%	0%		

H. Open-Ended Questions

- 1. What do you like best about our school?
- 2. What do you like least about our school?
- 3. What is one suggestion you would like to offer to improve our school?