run on 09/13/2018







surveys BCPS Student Survey (Elementary 3-5) 2018

run on 09/13/2018

	_
- ((
	~
100	100

Student Survey (Elementary) for Schools

1 survey(s) 42 response(s)

Report Filters

School: Race: Grade: N/A N/A N/A

Ethnicity: N/A **Tag:** N/A Gender: N/A



run on 09/13/2018



Student Survey (Elementary) for Schools

1 survey(s) 42 response(s)



AdvancED Certified Content

Report Summary

Overall Score: 2.73

Network Average: 2.77



By Survey Section Section Score | Network Average



Network Average: 2.9

Governance and Leadership: 2.53

Network Average: 2.68

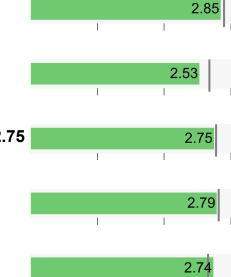


Resources and Support Systems: 2.79

Network Average: 2.82

Using Results for Continuous Improvement: 2.74

Network Average: 2.66







run on 09/13/2018



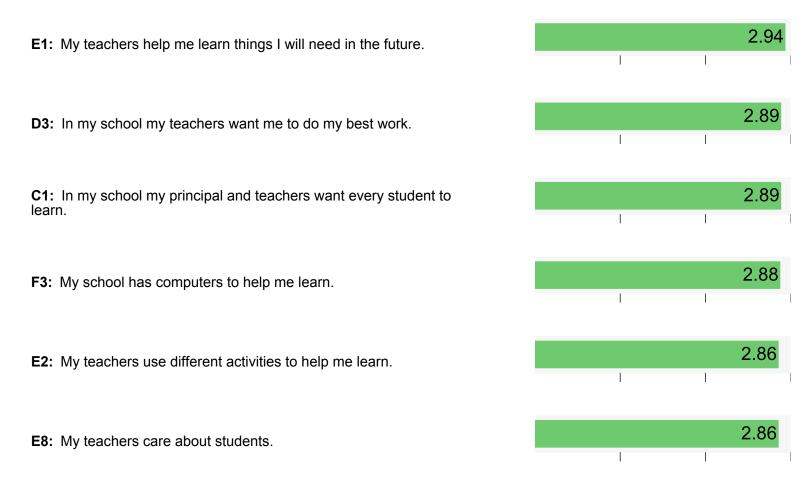
Student Survey (Elementary) for Schools

1 survey(s) 42 response(s)



AdvancED Certified Content

Highest Scoring Items





run on 09/13/2018



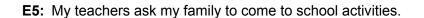
Student Survey (Elementary) for Schools

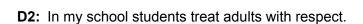
1 survey(s) 42 response(s)

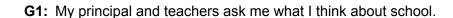


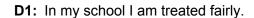
AdvancED Certified Content

Lowest Scoring Items
























run on 09/13/2018

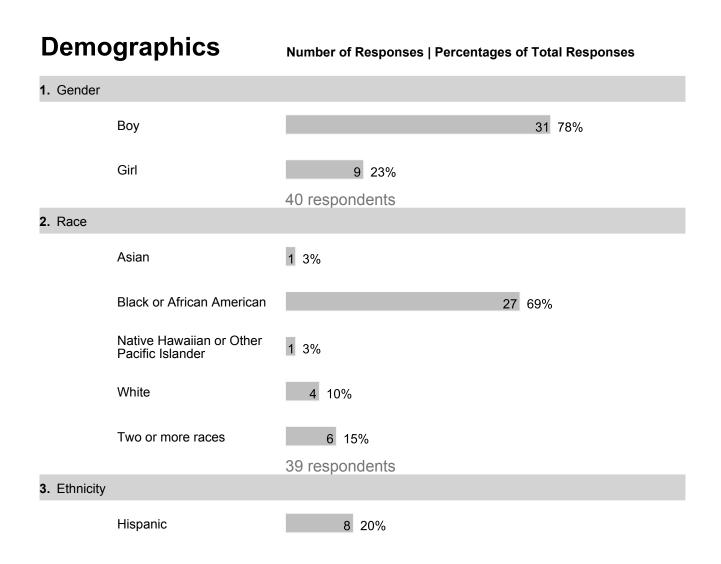


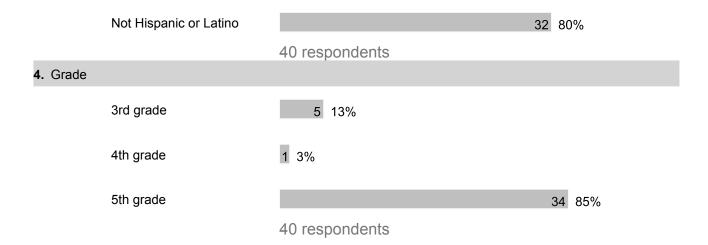
Student Survey (Elementary) for Schools

1 survey(s) 42 response(s)



AdvancED Certified Content







BCPS Student Survey (Elementary 3-5) 2018 run on 09/13/2018

Student Survey (Elementary) for Schools

1 survey(s) 42 response(s)



AdvancED Certified Content

C. Purpose and Direction

Section score: 2.85 Network average: 2.9

2

Number of Responses

I'm Not Sure

I Agree

3

I Don't Agree

1	n my school my principal and teachers want every student to lear	rn

2. In my school I am learning new things that will help me.

Percent	age of Total Respo	onses
35	0	2
95% 37 respondents	0%	5%
31	5	1
84% 37 respondents	14%	3%

D. Governance and Leadership

Section score: 2.53 Network average: 2.68

3	2	1

I Agree

Number of Responses			
Percentage of Total Responses			
26	8	4	
68% 38 respondents	21%	11%	
13	16	9	
34% 38 respondents	42%	24%	
36	0	2	
95% 38 respondents	0%	5%	

I'm Not Sure

I Don't Agree

1. In my school I am treated fairly.

2. In my school students treat adults with respect.

3. In my school my teachers want me to do my best work.

E. Teaching and Assessing for Learning

Section score: 2.75 Network average: 2.78			
Social Cools. 2.7 6 Notwork avolage. 2.7 6	3	2	1
	Nui	mber of Response	S
	Percent	age of Total Respo	onses
	34	0	1
My teachers help me learn things I will need in the future.	97% 35 respondents	0%	3%
	32	1	2
2. My teachers use different activities to help me learn.	91% 35 respondents	3%	6%
	29	5	1
3. My teachers listen to me.	83% 35 respondents	14%	3%
	31	2	2
I. My teachers tell me how I should behave and do my work.	89% 35 respondents	6%	6%
	9	19	7
5. My teachers ask my family to come to school activities.	26% 35 respondents	54%	20%
	30	4	1
6. My teachers always help me when I need them.	86% 35 respondents	11%	3%
7. My teachers tell my family how I am doing in school.	29	5	1

I Agree

I'm Not Sure

I Don't Agree

	83% 35 respondents	14%	3%
	32	1	2
8. My teachers care about students.	91% 35 respondents	3%	6%

F. Resources and Support Systems

I Agree

I'm Not Sure

I Don't Agree

Section score: 2.79 Network average: 2.82

3

2

1

	Nui	mber of Responses	3
	Percent	age of Total Respo	nses
	23	8	2
1. My school is safe and clean.	70%	24%	6%
	33 respondents		
	29	3	1
2. My school has many places where I can learn, such as the library.	88%	9%	3%
	33 respondents		
	30	2	1
3. My school has computers to help me learn.	91%	6%	3%
	33 respondents		
4. My school wants children in our school to help each other even if we are	28	3	2
not friends.	85%	9%	6%
	33 respondents		

G. Using Results for Continuous Improvement

Section score: 2.74 Network average: 2.66

- 2. My principal and teachers tell children when they do a good job.
- **3.** My principal and teachers help me to be ready for the next grade.

3	2	1
Nu	ımber of Responses	6
Percen	tage of Total Respo	nses
21	9	3
64% 3 respondents	27%	9%
28	4	1
85% 33 respondents	12%	3%
30	1	2
91% 33 respondents	3%	6%

I'm Not Sure

I Don't Agree

I Agree

H. Open-Ended Questions

- 1. What do you like the most about your school?
- 2. What is one thing you don't like about your school?
- 3. What is one idea that would make your school a better place?