run on 10/18/2018







# surveys BCPS Student Survey (Elementary 3-5) 2018

run on 10/18/2018

	_
- ((	
	~
	100

Student Survey (Elementary) for Schools

1 survey(s) 142 response(s)

Grade:

N/A

**Report Filters** 

School: Race: N/A N/A

Ethnicity: N/A **Tag:** N/A Gender: N/A



run on 10/18/2018



Student Survey (Elementary) for Schools

1 survey(s) 142 response(s)



#### **AdvancED Certified Content**

# **Report Summary**

**Overall Score: 2.75** 

Network Average: 2.77



#### **By Survey Section**



**Purpose and Direction: 2.89** 

Network Average: 2.9

**Governance and Leadership: 2.66** Network Average: 2.68

Teaching and Assessing for Learning: 2.8 Network Average: 2.78

**Resources and Support Systems: 2.75** 

Network Average: 2.82

**Using Results for Continuous** Improvement: 2.61

Network Average: 2.66













run on 10/18/2018



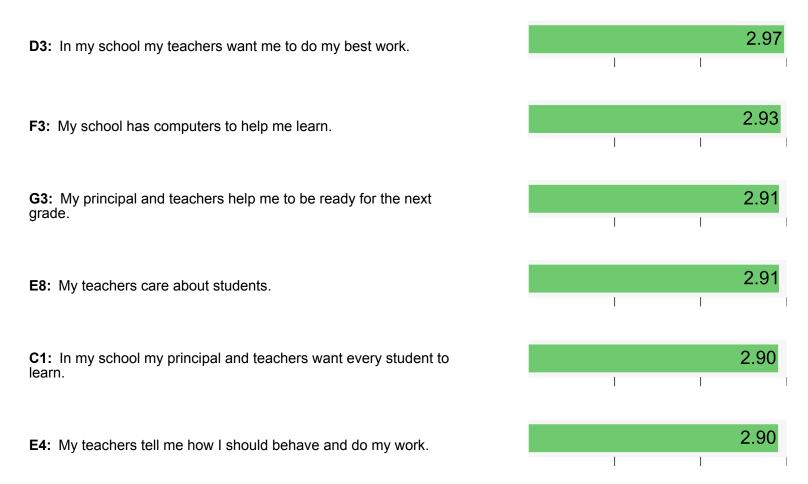
Student Survey (Elementary) for Schools

1 survey(s) 142 response(s)



**AdvancED Certified Content** 

# **Highest Scoring Items**







run on 10/18/2018



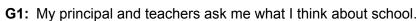
Student Survey (Elementary) for Schools

1 survey(s) 142 response(s)



AdvancED Certified Content

# **Lowest Scoring Items**
















E5: My teachers ask my family to come to school activities.





run on 10/18/2018

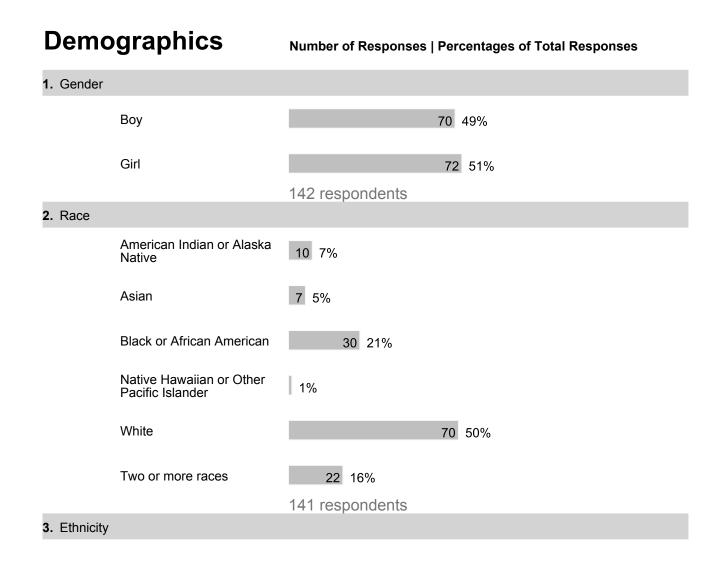


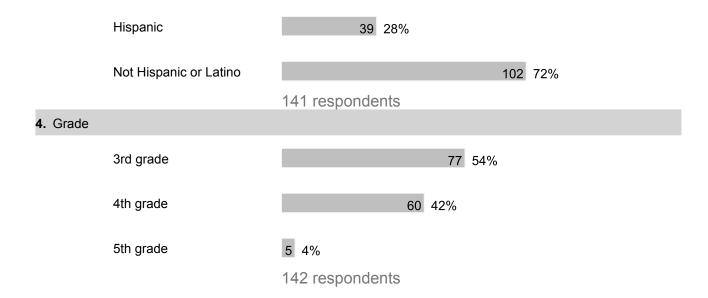
Student Survey (Elementary) for Schools

1 survey(s) 142 response(s)



#### **AdvancED Certified Content**







# BCPS Student Survey (Elementary 3-5) 2018 run on 10/18/2018



Student Survey (Elementary) for Schools

1 survey(s) 142 response(s)



#### AdvancED Certified Content

C. Purpose and Direction	C.	<b>Purpos</b>	e and	<b>Direction</b>
--------------------------	----	---------------	-------	------------------

Section score: 2.89 Network average: 2.9

I'm Not Sure

2

Number of Responses

I Agree

3

1

I Don't Agree

	Mulliper of Kesponses		
	Percentage of Total Responses		onses
4 la marca de sel marcanin sin el son describente como estrado de tel como	127	12	1
In my school my principal and teachers want every student to learn.	<b>91%</b> 140 respondents	9%	1%
	124	15	1
2. In my school I am learning new things that will help me.	89% 140 respondents	11%	1%

# D. Governance and Leadership

Section score: 2.66 Network average: 2.68

1.	In my	school	I am	treated	fairly.
----	-------	--------	------	---------	---------

- 2. In my school students treat adults with respect.
- 3. In my school my teachers want me to do my best work.

3	2	1
Nu	mber of Responses	<b>,</b>
Percen	tage of Total Respo	nses
85	44	11
61%	31%	8%
140 respondents		
75	56	9
54%	40%	6%
140 respondents		
136	4	0
97%	3%	0%
140 respondents		

I'm Not Sure

I Agree

I Don't Agree

# E. Teaching and Assessing for Learning

Loaming			
Section score: 2.8 Network average: 2.78	3	2	1
	Nur	nber of Responses	6
	Percenta	age of Total Respo	nses
	125	15	0
1. My teachers help me learn things I will need in the future.	89% 140 respondents	11%	0%
	119	19	2
2. My teachers use different activities to help me learn.	85% 140 respondents	14%	1%
O. Martanahara Batan ta ma	101	32	7
3. My teachers listen to me.	<b>72%</b> 140 respondents	23%	5%
	127	12	1
. My teachers tell me how I should behave and do my work.	91% 140 respondents	9%	1%
	86	42	12
5. My teachers ask my family to come to school activities.	61% 140 respondents	30%	9%
	106	31	3
6. My teachers always help me when I need them.	<b>76%</b> 140 respondents	22%	2%
7. My teachers tell my family how I am doing in school.	127	12	1

I Agree

I'm Not Sure

I Don't Agree

	<b>91%</b> 140 respondents	9%	1%
8. My teachers care about students.	128	11	1
	91%	8%	1%
	140 respondents		

# F. Resources and Support Systems

I Agree

I'm Not Sure

I Don't Agree

Section score: 2.75 Network average: 2.82

3

2

1

	Number of Responses		
	Percentage of Total Responses		nses
	73	59	8
My school is safe and clean.	<b>52%</b> 140 respondents	42%	6%
	119	20	1
2. My school has many places where I can learn, such as the library.	85% 140 respondents	14%	1%
	132	6	2
3. My school has computers to help me learn.	94% 140 respondents	4%	1%
4. My school wants children in our school to help each other even if we are	108	30	2
not friends.	77% 140 respondents	21%	1%

# **G. Using Results for Continuous Improvement**

Section score: 2.61 Network average: 2.66

	1.	My principal	and teachers	ask me what	I think about schoo	ıl.
--	----	--------------	--------------	-------------	---------------------	-----

- **2.** My principal and teachers tell children when they do a good job.
- **3.** My principal and teachers help me to be ready for the next grade.

3	2	1
Nu	mber of Responses	s
Percent	age of Total Respo	nises
54	47	39
39%	34%	28%
140 respondents		
117	21	2
84%	15%	1%
140 respondents		
128	12	0
91%	9%	0%
140 respondents		

I'm Not Sure

I Don't Agree

I Agree

# **H. Open-Ended Questions**

- 1. What do you like the most about your school?
- 2. What is one thing you don't like about your school?
- 3. What is one idea that would make your school a better place?