BCPS Staff Survey 2018

run on 10/18/2018







Staff Survey for Schools

1 survey(s) 67 response(s)

Report Filters

Ethnicity: N/A Tag: N/A School: N/A

Gender: Role: N/A N/A

Experience: N/A Race:

N/A

run on 10/18/2018



Staff Survey for Schools

1 survey(s) 67 response(s)



AdvancED Certified Content

Report Summary

Overall Score: 3.84

Network Average: 4.08



By Survey Section





Network Average: 4.22



Governance and Leadership: 3.83

Network Average: 4.12



Teaching and Assessing for Learning: 3.84

Network Average: 3.97



Resources and Support Systems: 3.7


Network Average: 4.08



Using Results for Continuous

Improvement: 4.01

Network Average: 4.1





BCPS Staff Survey 2018

run on 10/18/2018



Staff Survey for Schools

1 survey(s) 67 response(s)



AdvancED Certified Content

Highest Scoring Items

G1: Our school uses multiple assessment measures to determine student learning and school performance.



D4: Our school's leaders expect staff members to hold all students to high academic standards.



G5: Our school uses data to monitor student readiness and success at the next level.



D6: Our school's leaders hold all staff members accountable for student learning.



G2: Our school employs consistent assessment measures across classrooms and courses.





BCPS Staff Survey 2018

run on 10/18/2018



Staff Survey for Schools


1 survey(s) 67 response(s)




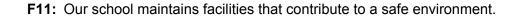
AdvancED Certified Content


Lowest Scoring Items



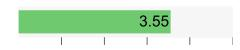









F8: Our school provides high quality student support services (e.g., counseling, referrals, educational, and career planning).



F9: Our school provides opportunities for students to participate in activities that interest them.

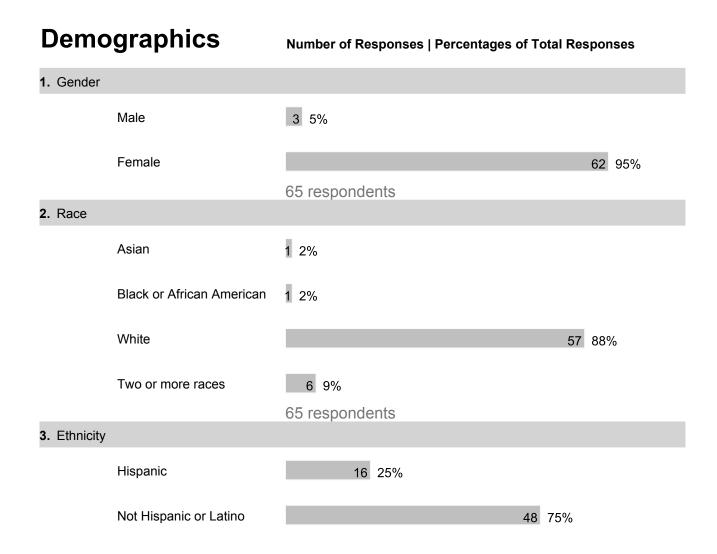




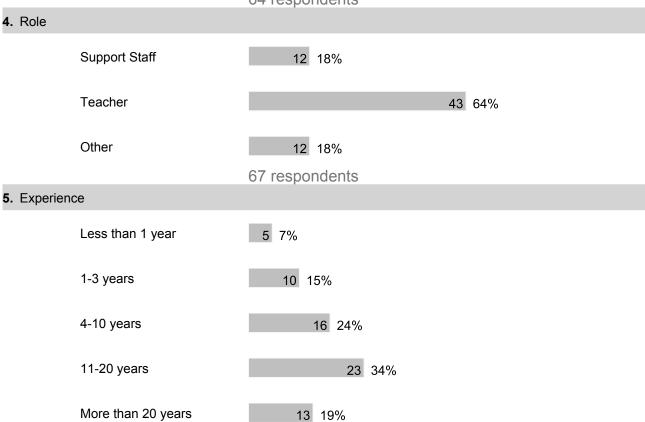
Staff Survey for Schools

1 survey(s) 67 response(s)





64 respondents



67 respondents

Surveys BCPS Staff Survey 2018 run on 10/18/2018



Staff Survey for Schools

1 survey(s) 67 response(s)



AdvancED Certified Content

C. Purpose and Direction

Section score: 3.94 Network average: 4.22	Strongly Agree	Agree	Neutral	Disagree	Strongly Disagree	Not Applicable
	5	4	3	2	1	
			Number	of Respons	es	
		Pe	rcentage o	of Total Res	ponses	
Our school's purpose statement is clearly focused on	21	2	25	10	1 3	2
student success.	34% 62 respondent		0% 1	16% 29	5%	3%
2. Our school's purpose statement is formally reviewed and	14	2	29	11 3	3	2
revised with involvement from stakeholders.	23% 62 respondent		7% 1	18% 59	5%	3%
Our school's purpose statement is based on shared	15	3	30	12	1 2	2
values and beliefs that guide decision-making.	24% 62 respondent		3% 1	19% 29	% 3%	3%
4. Our school's purpose statement is supported by the	18	2	26	15 () 1	2
policies and practices adopted by the school board or governing body.	29%		2% 2	24% 09	% 2%	3%
	62 respondent	S				

5. Our school has a continuous improvement process based on data, goals, actions, and measures for growth.

19	28	11	1	2	1
31%	45%	18%	2%	3%	2%
62 respondents					

D. Governance and Leadership Section score: 3.83 Network average: 4.12	Strongly Agree	Agree	Neutral	Disagree	Strongly Disagree	Not Applicable
	5	4	3	2	1	
			Number	of Respons	ses	
		Pe		of Total Res		
	19	2	8	9	2 1	1
1. Our school's governing body or school board complies with all policies, procedures, laws, and regulations.	32%				<u>2</u> 1	2%
	60 respondents		70	1070	270	270
2. Our school's governing body or school board maintains a	10	2	7	12	5 4	2
distinction between its roles and responsibilities and those of school leadership.	17% 60 respondents		5% 2	20% 8	% 7%	3%
3. Our school's leaders support an innovative and	16	2	2	12	8 6	1
collaborative culture.	27% 60 respondents		'% 2	20% 5	% 10%	2%
4. Our school's leaders expect staff members to hold all	22	2	8	7	2 1	0
students to high academic standards.	37% 60 respondents		7 %	12% 3	% 2%	0%
5. Our school's leaders hold themselves accountable for	15	1	9	11	9 5	1
student learning.	25% 60 respondents		% 1	18%	5% 8%	2%
6. Our school's leaders hold all staff members accountable	23	2	4	7	5 1	0
for student learning.	38% 60 respondents)%	12% 8	% 2%	0%
Our school's leaders regularly evaluate staff members on criteria designed to improve teaching and learning.	19	3	0	7	3 1	0

	32% 60 respondents	50%	12%	5%	2%	0%
8. Our school's leaders ensure all staff members use supervisory feedback to improve student learning.	18	20	14	5	2	1
	30% 60 respondents	33%	23%	8%	3%	2%
9. Our school's leaders engage effectively with all stakeholders about the school's purpose and direction.	14	21	15	7	3	0
	23% 60 respondents	35%	25%	12%	5%	0%
10. Our school's leaders provide opportunities for	17	24	13	3	3	0
stakeholders to be involved in the school.	28% 60 respondents	40%	22%	5%	5%	0%

E. Teaching and Assessing for Learning	Strongly Agree	Agree	Neutral	Disagree	Strongly Disagree	Not Applicable
Section score: 3.84 Network average: 3.97	5	4	3	2	1	
			Number	of Respons	ses	
		Pe	rcentage o	of Total Res	ponses	
1. All teachers in our school monitor and adjust curriculum,	12	2	6	11 4	4 1	3
instruction, and assessment based on data from student assessments and examination of professional practice.	21% 57 respondents		5% 1	19% 7	% 2%	5%
2. All teachers in our school personalize instructional strategies and interventions to address individual learning needs of students.	15	2	4	11 4	4 0	3
	26% 57 respondents		2% 1	19% 7	% 0%	5%
3. All teachers in our school regularly use instructional	12	2	7	9	6 0	3
strategies that require student collaboration, self-reflection, and development of critical thinking skills.	21% 57 respondents	47	'%	6% 11	% 0%	5%
4. All teachers in our school use a variety of technologies as	11	3	0	10	4 0	2
instructional resources.	19% 57 respondents		3% 1	7	% 0%	4%
5. All teachers in our school use a process to inform	11	2	.8	13	2 0	3
students of their learning expectations and standards of performance.	19% 57 respondents)% 2	23% 4	% 0%	5%
6. All teachers in our school provide students with specific	12	2	.5	14	3 0	3
and timely feedback about their learning.	21%	44	1% 2	25% 5	% 0%	5%

57 respondents

7. All teachers in our school use multiple types of	13	24	16	1	0	3
assessments to modify instruction and to revise the	23%	42%	28%	2%	0%	5%
curriculum.	57 respondents					
8. All teachers in our school use consistent common	15	23	16	0	0	3
grading and reporting policies across grade levels and courses based on clearly defined criteria.	26%	40%	28%	0%	0%	5%
courses based on clearly defined criteria.	57 respondents					
9. All teachers in our school participate in collaborative	15	25	12	1	1	3
learning communities that meet both informally and formally across grade levels and content areas.	26%	44%	21%	2%	2%	5%
across grade levels and content areas.	57 respondents					
10. All teachers in our school have been trained to	10	25	15	4	0	3
implement a formal process that promotes discussion about student learning (e.g., action research, examination of	18%	44%	26%	7%	0%	5%
student work, reflection, study teams, and peer coaching).	57 respondents	, 0		. 70	• 70	0,70
11. In our school, challenging curriculum and learning	11	27	12	5	0	2
experiences provide equity for all students in the			21%	9%	0%	4%
development of learning, thinking, and life skills.	19% 57 respondents	47%	2 1%	9%	U%	4%
			_	_	_	
12. In our school, related learning support services are	11	30	7	6	2	1
provided for all students based on their needs.	19%	53%	12%	11%	4%	2%
	57 respondents					
13. In our school, a formal structure exists so that each	14	26	9	4	2	2
student is well known by at least one adult advocate in the school who supports that student's educational experience.	25%	46%	16%	7%	4%	4%
concer who capports that station to causational expensiones.	57 respondents					
14. In our school, all staff members use student data to	16	26	9	3	1	2
address the unique learning needs of all students.	28%	46%	16%	5%	2%	4%
	57 respondents					
15 In our school, staff members provide near coaching to	13	27	10	2	3	2
15. In our school, staff members provide peer coaching to teachers.	23%	47%	18%	4%	5%	4%
	57 respondents					
16. In our school, a formal process is in place to support new staff members in their professional practice.	10	24	9	5	7	2

	18% 57 respondents	42%	16%	9%	12%	4%
17. In our school, all staff members participate in	14	24	12	3	2	2
continuous professional learning based on identified needs of the school.	25% 57 respondents	42%	21%	5%	4%	4%
18. In our school, a professional learning program is designed to build capacity among all professional and support staff members.	14	25	11	4	1	2
	25% 57 respondents	44%	19%	7%	2%	4%
19. In our school, all school personnel regularly engage	9	26	17	3	0	2
families in their children's learning progress.	16% 57 respondents	46%	30%	5%	0%	4%
20. In our school, all stakeholders are informed of policies, processes, and procedures related to grading and reporting.	12	25	16	1	0	3
	21% 57 respondents	44%	28%	2%	0%	5%

F. Resources and Support Systems	Strongly Agree	Agree	Neutral	Disagree	Strongly Disagree	Not Applicable
Section score: 3.7 Network average: 4.08	5	4	3	2	1	
			Number	of Respons	es	
		Pe	rcentage o	of Total Res	ponses	
Our school provides qualified staff members to support student learning.	13	2	28	8 4	1	1
	24% 55 respondents		1% 1	5% 79	% 2%	2%
2. Our school provides instructional time and resources to	12	2	6	8 6	5 1	2
support our school's goals and priorities.	22% 55 respondents		7% 1	5% 11	% 2%	4%
3. Our school provides sufficient material resources to meet	10	2	2	11 7	4	1
student needs.	18% 55 respondents)% 2	0% 13	% 7%	2%
	12	2	27	9 4	1	2
4. Our school provides protected instructional time.	22% 55 respondents		9% 1	6% 79	% 2%	4%
5. Our school provides a variety of information resources to	11	2	26	12 2	2 2	2
support student learning.	20% 55 respondents		7% 2	2% 49	% 4%	4%

11

20%

55 respondents

28

51%

12

22%

3

5%

2%

6. Our school provides a plan for the acquisition and support of technology to support student learning.

0%

7. Our school provides a plan for the acquisition and	11	30	11	2	1	0
support of technology to support the school's operational needs.	20% 55 respondents	55%	20%	4%	2%	0%
8. Our school provides high quality student support services	5 10	21	12	4	6	2
(e.g., counseling, referrals, educational, and career planning).	18% 55 respondents	38%	22%	7%	11%	4%
9. Our school provides opportunities for students to participate in activities that interest them.	7	23	14	8	2	1
	13% 55 respondents	42%	25%	15%	4%	2%
10. Our school maintains facilities that support student	7	30	12	4	2	0
learning.	13% 55 respondents	55%	22%	7%	4%	0%
11. Our school maintains facilities that contribute to a safe	9	24	13	6	3	0
environment.	16% 55 respondents	44%	24%	11%	5%	0%

G. Using Results for Continuous Improvement

Section score: 4.01 Network average: 4.1

Strongly Agree	Agree	Neutral	Disagree	Strongly Disagree	Not Applicable
5	4	3	2	1	

	5	4	3	2	1				
	Number of Responses								
		Perce	ntage of To	tal Respon	ses				
Our school uses multiple assessment measures to	17	29	6	1	0	2			
determine student learning and school performance.	31% 55 respondents	53%	11%	2%	0%	4%			
2. Our school employs consistent assessment measures	15	26	10	2	0	2			
across classrooms and courses.	27% 55 respondents	47%	18%	4%	0%	4%			
3. Our school has a systematic process for collecting, analyzing, and using data.	13	25	11	3	1	2			
	24% 55 respondents	45%	20%	5%	2%	4%			
4. Our school ensures all staff members are trained in the	13	25	11	3	1	2			
evaluation, interpretation, and use of data.	24% 55 respondents	45%	20%	5%	2%	4%			
5. Our school uses data to monitor student readiness and	14	33	6	0	0	2			
success at the next level.	25% 55 respondents	60%	11%	0%	0%	4%			
6. Our school leaders monitor data related to student	16	29	5	2	2	1			
achievement.	29% 55 respondents	53%	9%	4%	4%	2%			
7. Our school leaders monitor data related to school continuous improvement goals.	15	30	4	3	2	1			

27% **55**% **7**% **5**% **4**% **2**% 55 respondents

H. Open-Ended Questions

- 1. What do you like best about our school?
- 2. What do you like least about our school?
- 3. What is one suggestion you would like to offer to improve our school?