run on 10/26/2018







#### surveys BCPS Student Survey (Elementary 3-5) 2018

run on 10/26/2018

| _     |  |
|-------|--|
|       |  |
| -((   |  |
| 1/4   |  |
| - 400 |  |

Student Survey (Elementary) for Schools

1 survey(s) 534 response(s)

**Report Filters** 

School: Race: Grade: N/A N/A N/A

**Ethnicity:** N/A **Tag:** N/A Gender: N/A



run on 10/26/2018



Student Survey (Elementary) for Schools

1 survey(s) 534 response(s)



#### **AdvancED Certified Content**

#### **Report Summary**

**Overall Score: 2.73** 

Network Average: 2.77



#### **By Survey Section**

#### Section Score | Network Average

**Purpose and Direction: 2.86** 

Network Average: 2.9

Governance and Leadership: 2.65 Network Average: 2.68






Network Average: 2.82

# Using Results for Continuous Improvement: 2.62

Network Average: 2.66









run on 10/26/2018



Student Survey (Elementary) for Schools

1 survey(s) 534 response(s)



AdvancED Certified Content

# **Highest Scoring Items**





run on 10/26/2018



Student Survey (Elementary) for Schools

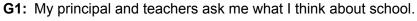
1 survey(s) 534 response(s)



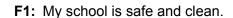
AdvancED Certified Content

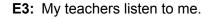
### **Lowest Scoring Items**

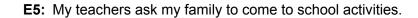














2.13









run on 10/26/2018

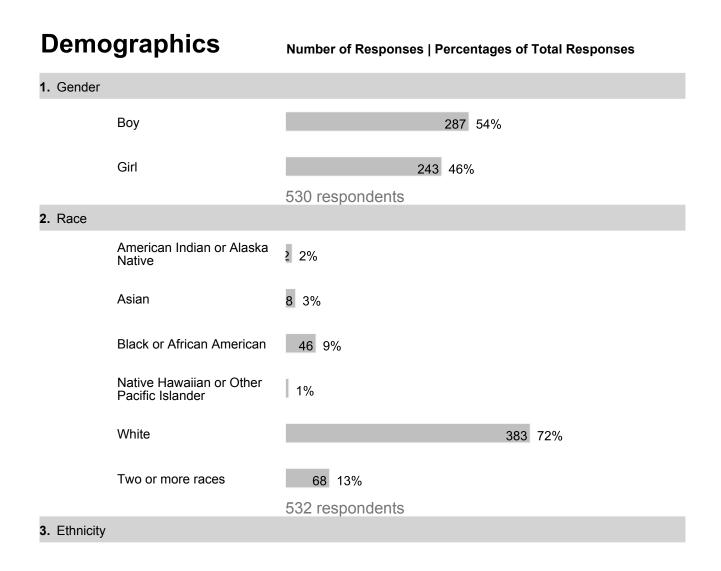


Student Survey (Elementary) for Schools

1 survey(s) 534 response(s)



#### **AdvancED Certified Content**



Hispanic 287 54%

Not Hispanic or Latino 245 46%

532 respondents

4. Grade

3rd grade 184 34%

4th grade 163 31%

5th grade 187 35%

534 respondents



# BCPS Student Survey (Elementary 3-5) 2018 run on 10/26/2018

Student Survey (Elementary) for Schools

1 survey(s) 534 response(s)



AdvancED Certified Content

Section score: 2.86 Network average: 2.9

I'm Not Sure

2

I Agree

3

1

I Don't Agree

|   | Number of Responses           |     |    |
|---|-------------------------------|-----|----|
|   | Percentage of Total Responses |     |    |
|   | 488                           | 33  | 4  |
| 1. In my school my principal and teachers want every student to learn | 93%<br>525 respondents        | 6%  | 1% |
|   | 425                           | 91  | 9  |
| 2. In my school I am learning new things that will help me.           | 81%<br>525 respondents        | 17% | 2% |

Copyright © 2016 AdvancED All Rights Reserved

## **D.** Governance and Leadership

Section score: 2.65 Network average: 2.68

I'm Not Sure

I Don't Agree

1

I Agree

| Number of Responses           |     |    |  |
|-------------------------------|-----|----|--|
| Percentage of Total Responses |     |    |  |
| 363                           | 133 | 27 |  |
| <b>69%</b> 523 respondents    | 25% | 5% |  |
| 213                           | 274 | 36 |  |
| 41%<br>523 respondents        | 52% | 7% |  |
| 506                           | 13  | 4  |  |
| <b>97%</b> 523 respondents    | 2%  | 1% |  |

1. In my school I am treated fairly.

2. In my school students treat adults with respect.

3. In my school my teachers want me to do my best work.

# **E.** Teaching and Assessing for Learning

| Learning  |                            |                    |      |
|---|----------------------------|--------------------|------|
| Section score: 2.77 Network average: 2.78                   | 3                          | 2                  | 1    |
|   | Nur                        | mber of Responses  | 5    |
|   | Percenta                   | age of Total Respo | nses |
|   | 446                        | 66                 | 8    |
| My teachers help me learn things I will need in the future. | 86%<br>520 respondents     | 13%                | 2%   |
| 2. My teachers use different activities to help me learn.   | 443                        | 64                 | 13   |
|   | 85%<br>520 respondents     | 12%                | 3%   |
| 3. My teachers listen to me.                                | 342                        | 145                | 33   |
|   | <b>66%</b> 520 respondents | 28%                | 6%   |
|   | 484                        | 32                 | 4    |
| My teachers tell me how I should behave and do my work.     | 93%<br>520 respondents     | 6%                 | 1%   |
|   | 366                        | 115                | 39   |
| 5. My teachers ask my family to come to school activities.  | <b>70%</b> 520 respondents | 22%                | 8%   |
|   | 366                        | 134                | 20   |
| <b>6.</b> My teachers always help me when I need them.      | <b>70%</b> 520 respondents | 26%                | 4%   |
| . My teachers tell my family how I am doing in school.      | 434                        | 67                 | 19   |

I Agree

I'm Not Sure

I Don't Agree

|                                     | 83%<br>520 respondents | 13% | 4% |
|-------------------------------------|------------------------|-----|----|
| 8. My teachers care about students. | 451                    | 58  | 11 |
|                                     | 87%                    | 11% | 2% |
|                                     | 520 respondents        |     |    |

# F. Resources and Support Systems

I Agree

I'm Not Sure

I Don't Agree

Section score: 2.74 Network average: 2.82

3

2

- 1

|   | Number of Responses  Percentage of Total Responses |     |      |
|---|--|-----|------|
|   |  |     | nses |
|   | 207  | 286 | 24   |
| 1. My school is safe and clean.   | 40%<br>517 respondents                             | 55% | 5%   |
|   | 439  | 68  | 10   |
| 2. My school has many places where I can learn, such as the library.        | 85%<br>517 respondents                             | 13% | 2%   |
|   | 496  | 15  | 6    |
| 3. My school has computers to help me learn.                                | 96%<br>517 respondents                             | 3%  | 1%   |
| 4. My school wants children in our school to help each other even if we are | 436  | 68  | 13   |
| not friends.  | 84%<br>517 respondents                             | 13% | 3%   |

# **G. Using Results for Continuous Improvement**

Section score: 2.62 Network average: 2.66

**1.** My principal and teachers ask me what I think about school.

2. My principal and teachers tell children when they do a good job.

**3.** My principal and teachers help me to be ready for the next grade.

| i Agree                       | i m Not Sure      | I Don't Agree |  |
|-------------------------------|-------------------|---------------|--|
|                               |                   |               |  |
| 3                             | 2                 | 1             |  |
| 1                             | Number of Respons | es            |  |
| Percentage of Total Responses |                   |               |  |
| 214                           | 155               | 145           |  |
| <b>42%</b> 514 respondents    | 30%               | 28%           |  |
| 421                           | 83                | 10            |  |
| 82%<br>514 respondents        | 16%               | 2%            |  |
| 486                           | 19                | 9             |  |
| 95%                           | 4%                | 2%            |  |

I'm Not Sura

I Don't Agree

I Aaroo

514 respondents

Copyright © 2016 AdvancED All Rights Reserved

# **H. Open-Ended Questions**

- 1. What do you like the most about your school?
- 2. What is one thing you don't like about your school?
- 3. What is one idea that would make your school a better place?