BCPS Parent Survey 2018

run on 10/10/2018







_	_
W.	
-	-

Parent Survey for Schools

1 survey(s) 209 response(s)

Report Filters

School: Race: Grade: N/A N/A

Gender: Ethnicity: Tag: N/A N/A N/A

run on 10/10/2018



Parent Survey for Schools

1 survey(s) 209 response(s)



AdvancED Certified Content

Report Summary

Overall Score: 4.38

Network Average: 4.02



By Survey Section

Network Average: 4.06

Purpose and Direction: 4.3

Governance and Leadership: 4.36Network Average: 3.96





Resources and Support Systems: 4.35

Network Average: 4.05

Using Results for Continuous Improvement: 4.45

Network Average: 4.01

Section Score | Network Average


1 0

4.30









BCPS Parent Survey 2018

run on 10/10/2018



Parent Survey for Schools

1 survey(s) 209 response(s)




AdvancED Certified Content

Highest Scoring Items

E8: All of my child's teachers report on my child's progress in easy to understand language.



D3: Our school has high expectations for students in all classes.



E7: All of my child's teachers keep me informed regularly of how my child is being graded.



F3: Our school provides a safe learning environment.



G3: My child has administrators and teachers that monitor and inform me of his/her learning progress.





BCPS Parent Survey 2018

run on 10/10/2018



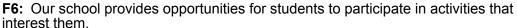
Parent Survey for Schools

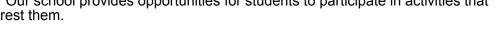
1 survey(s) 209 response(s)

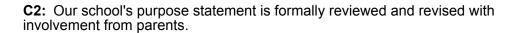


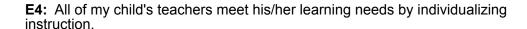
AdvancED Certified Content

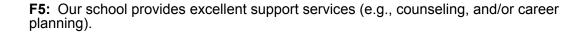
Lowest Scoring Items

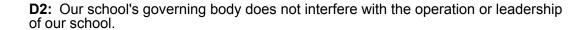























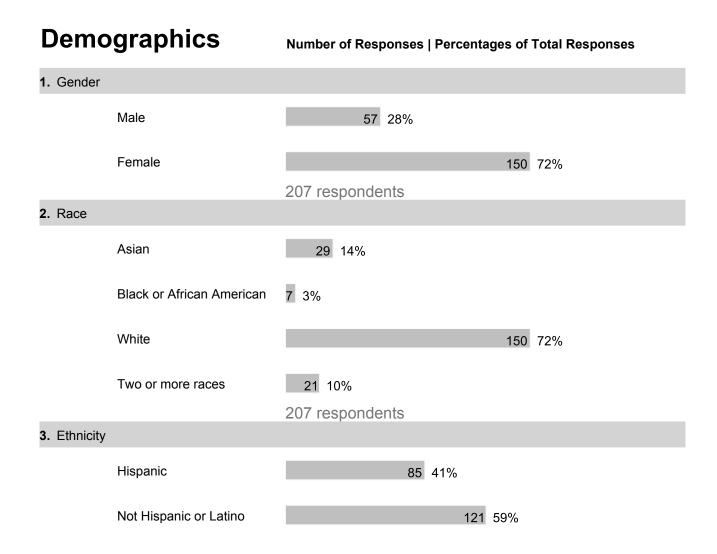


Parent Survey for Schools

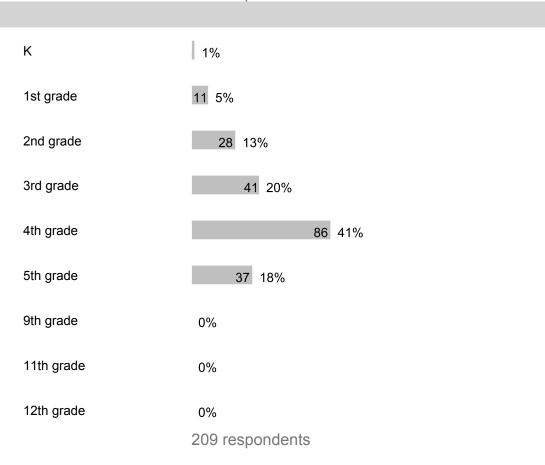
1 survey(s) 209 response(s)



AdvancED Certified Content



4. Grade





BCPS Parent Survey 2018 run on 10/10/2018



Rarent Survey for Schools

1 survey(s) 209 response(s)



AdvancED Certified Content

C. Purpose and Direction

Section score: 4.3 Network average: 4.06	Strongly Agree	Agree	Neutral	Disagree	Strongly Disagree	Not Applicable			
	5	4	3	2	1				
		Number of Responses							
		Pe	rcentage o	of Total Res	ponses				
Our school's purpose statement is clearly focused on	118	6	35	12 1	3	3			
student success.	58% 202 responden		2%	6% O	4 1%	1%			
2. Our school's purpose statement is formally reviewed and	74	7	' 4	32 1	1 3	8			
revised with involvement from parents.	37% 202 responden		7% 1	16% 5	% 1%	4%			
3. Our school has established goals and a plan for	106	7	' 1	13 7	2	3			
improving student learning.	52% 202 responden		5%	6% 39	/ 1%	1%			

D. Governance and Leadership Section score: 4.36 Network average: 3.96	Strongly Agree	Agree	Neutral	Disagree	Strongly Disagree	Not Applicable	
	5	4	3	2	1		
			Number	of Respons	ses		
	Percentage of Total Responses						
Our school's governing body operates responsibly and	108		71	14	3 0	2	
functions effectively.	55% 198 responden		6%	7% 29	% 0%	1%	
2. Our school's governing body does not interfere with the	80	7	71	36	3 1	7	
operation or leadership of our school.	40% 198 responden		6%	18% 2	% 1%	4%	
3. Our school has high expectations for students in all	119	(65	11	1	1	
classes.	60% 198 responden		3%	6% 1	% 1%	1%	
4. Our school shares responsibility for student learning with	97		63	30	3 2	3	
its stakeholders.	49% 198 responden		2%	15% 2	% 1%	2%	
5. Our school communicates effectively about the school's	103		71	12 8	3	1	
goals and activities.	52% 198 responden		6%	6% 4	2%	1%	
6. Our school provides opportunities for stakeholders to be	100		73	17 2	2 2	4	
involved in the school.	51% 198 responden		7%	9% 1	% 1%	2%	

E. Teaching and Assessing for Learning Section score: 4.4 Network average: 3.98	Strongly Agree	Agree	Neutral	Disagree	Strongly Disagree	Not Applicable			
Society Scotte. 1.1 Welliam avolage. 5.55	5	4	3	2	1				
	Number of Responses								
	Percentage of Total Responses								
All of my child's teachers provide an equitable curriculum	111	(65	16	3 2	0			
that meets his/her learning needs.	56% 197 responder		3%	8%	2% 1%	0%			
2. All of my child's teachers give work that challenges my	116	(63	9	7 2	0			
child.	59% 197 responden		2%	5%	4% 1%	0%			
3. All of my child's teachers use a variety of teaching	113	į	55	18	7 3	1			
strategies and learning activities.	57% 197 responder		8%	9%	4% 2%	1%			
4. All of my child's teachers meet his/her learning needs by	98	į	55	17	15 10	2			
individualizing instruction.	50% 197 responder		8%	9%	5%	1%			
5. All of my child's teachers work as a team to help my child	118	4	19	17	6 4	3			
learn.	60% 197 responden		5%	9%	3% 2%	2%			
6. All of my child's teachers help me to understand my	123	į	53	12	7 1	1			
child's progress.	62% 197 responder		7%	6%	4% 1%	1%			
All of my child's teachers keep me informed regularly of how my child is being graded.	126	ţ	54	11	4 2	0			

	64% 197 respondents	27%	6%	2%	1%	0%
8. All of my child's teachers report on my child's progress in	130	56	8	3	0	0
easy to understand language.	66% 197 respondents	28%	4%	2%	0%	0%
9. My child sees a relationship between what is being	101	61	22	7	4	2
taught and his/her everyday life.	51% 197 respondents	31%	11%	4%	2%	1%
10. My child knows the expectations for learning in all classes.	119	61	13	4	0	0
	60% 197 respondents	31%	7%	2%	0%	0%
11. My child has at least one adult advocate in the school.	96	60	19	4	4	14
	49% 197 respondents	30%	10%	2%	2%	7%
12 My child is given multiple assessments to measure his/	109	76	8	3	0	1
12. My child is given multiple assessments to measure his/her understanding of what was taught.	55% 197 respondents	39%	4%	2%	0%	1%
13. My child has up-to-date computers and other	103	69	14	8	2	1
technology to learn.	52% 197 respondents	35%	7%	4%	1%	1%
14. My child has access to support services based on his/	95	61	19	6	2	14
her identified needs.	48% 197 respondents	31%	10%	3%	1%	7%

F. Resources	and	Support
Systems		

Strongly Agree	Agree	Neutral	Disagree	Strongly Disagree	Not Applicable
5	4	3	2	1	

Section score: 4.35 Network average: 4.05	5	4	3	2	1				
	Number of Responses								
		Perc	entage of	Total Respo	nses				
Our school provides qualified staff members to support	119	57	15	3	2	1			
student learning.	60% 197 respondents	29%	% 8%	2%	1%	1%			
2. Our school provides an adequate supply of learning	104	72	13	5	1	2			
resources that are current and in good condition.	53% 197 respondents	37%	7 %	3%	1%	1%			
3. Our school provides a safe learning environment.	120	65	8	2	1	1			
	61% 197 respondents	33%	4 %	6 1%	1%	1%			
4. Our school provides students with access to a variety of	110	68	13	3	1	2			
information resources to support their learning.	56% 197 respondents	35%	6 7%	2%	1%	1%			
5. Our school provides excellent support services (e.g.,	79	54	38	8	2	16			
counseling, and/or career planning).	40% 197 respondents	27%	6 19°	% 4%	1%	8%			
6. Our school provides opportunities for students to	80	61	29	18	6	3			
participate in activities that interest them.	41% 197 respondents	31%	6 15°	% 9%	3%	2%			
7. Our school ensures that the facilities support student learning.	108	68	17	1	1	2			

	55% 197 respondents	35%	9%	1%	1%	1%
8. Our school ensures the effective use of financial resources.	84	73	26	2	2	10
	43% 197 respondents	37%	13%	1%	1%	5%
9. Our school ensures that instructional time is protected	103	81	10	0	1	2
and interruptions are minimized.	52% 197 respondents	41%	5%	0%	1%	1%

G. Using Results for Continuous Improvement

Section score: 4.45 Network average: 4.01

Strongly Agree	Agree	Neutral	Disagree	Strongly Disagree	Not Applicable
5	4	3	2	1	

	Number of Responses							
	Percentage of Total Responses							
Our school ensures that all staff members monitor and	100	68	20	5	0	4		
report the achievement of school goals.	51% 197 respondents	35%	10%	3%	0%	2%		
2. My child is prepared for success in the next school year.	124	55	10	5	3	0		
	63% 197 respondents	28%	5%	3%	2%	0%		
3. My child has administrators and teachers that monitor	119	62	10	3	2	1		
and inform me of his/her learning progress.	60% 197 respondents	31%	5%	2%	1%	1%		

H. Open-Ended Questions

- 1. What do you like best about our school?
- 2. What do you like least about our school?
- 3. What is one suggestion you would like to offer to improve our school?