## **BCPS Staff Survey 2018**

run on 10/29/2018







W.	
	4
~	_

Staff Survey for Schools

1 survey(s) 55 response(s)

**Report Filters** 

Ethnicity: N/A **Tag:** N/A School: N/A

Gender: Role: N/A N/A

**Experience:** N/A Race:

N/A

run on 10/29/2018



Staff Survey for Schools

1 survey(s) 55 response(s)



#### **AdvancED Certified Content**

## **Report Summary**

**Overall Score: 4.21** 

Network Average: 4.08



#### **By Survey Section**






Network Average: 4.22




#### Governance and Leadership: 4.2

Network Average: 4.12



#### **Teaching and Assessing for Learning: 4.19**

Network Average: 3.97



#### **Resources and Support Systems: 3.94**

Network Average: 4.08



#### **Using Results for Continuous**

Improvement: 4.31

Network Average: 4.1





### **BCPS Staff Survey 2018**

run on 10/29/2018



Staff Survey for Schools

1 survey(s) 55 response(s)



**AdvancED Certified Content** 

## **Highest Scoring Items**

**D4:** Our school's leaders expect staff members to hold all students to high academic standards.



G7: Our school leaders monitor data related to school continuous improvement goals.



**C5:** Our school has a continuous improvement process based on data, goals, actions, and measures for growth.



**G3:** Our school has a systematic process for collecting, analyzing, and using data.



**G5:** Our school uses data to monitor student readiness and success at the next level.



**G6:** Our school leaders monitor data related to student achievement.





### **BCPS Staff Survey 2018**

run on 10/29/2018



Staff Survey for Schools

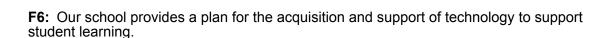
1 survey(s) 55 response(s)

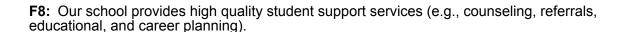


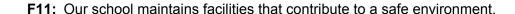
**AdvancED Certified Content** 

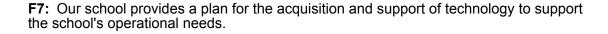
## **Lowest Scoring Items**




















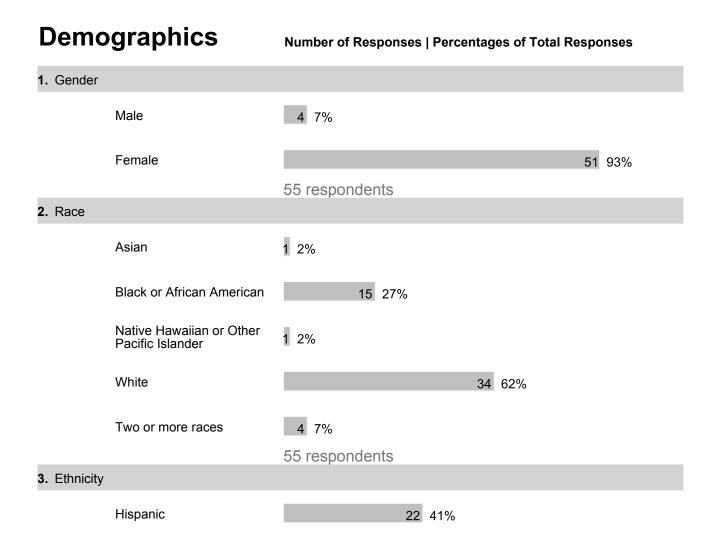


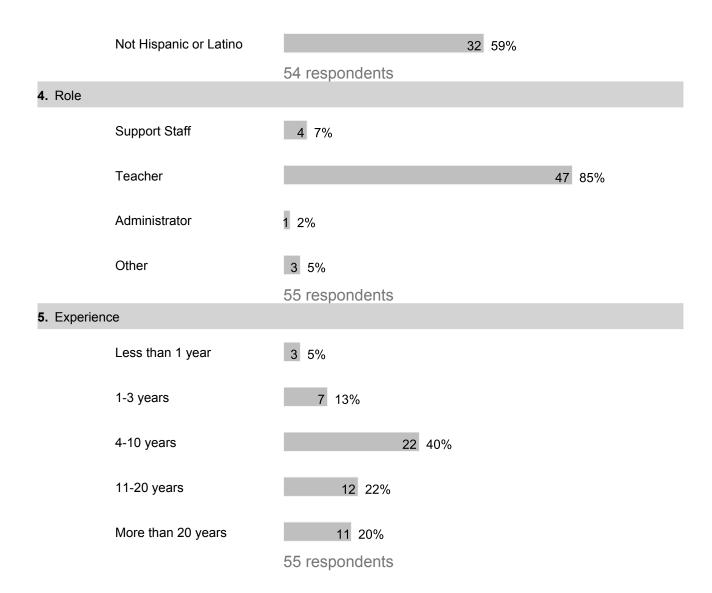


Staff Survey for Schools

1 survey(s) 55 response(s)







## BCPS Staff Survey 2018 run on 10/29/2018



Staff Survey for Schools

1 survey(s) 55 response(s)



#### AdvancED Certified Content

## C. Purpose and Direction

Section score: 4.19 Network average: 4.22	Strongly Agree	Agree	Neutral	Disagree	Strongly Disagree	Not Applicable
	5	4	3	2	1	
			Number	of Respons	es	
		Pe	rcentage	of Total Res	ponses	
Our school's purpose statement is clearly focused on	22	4	27	2 0	1	0
student success.	<b>42%</b> 52 respondent		2%	4% 0%	<b>/</b> 2%	0%
2. Our school's purpose statement is formally reviewed and	9	3	32	8 (	0	3
revised with involvement from stakeholders.	17% 52 respondent		2%	15% 09	0%	6%
3. Our school's purpose statement is based on shared	13	;	33	3 1	2	0
values and beliefs that guide decision-making.	25% 52 respondent		3%	6% 2%	4%	0%
4. Our school's purpose statement is supported by the	15	4	32	4 0	1	0
policies and practices adopted by the school board or governing body.	29%		2%	8% 0%	<b>/</b> 2%	0%
	52 respondent	S				

**5.** Our school has a continuous improvement process based on data, goals, actions, and measures for growth.

25	24	2	0	1	0
48%	46%	4%	0%	2%	0%
52 respondents					

D. Governance and Leadership  Section score: 4.2 Network average: 4.12	Strongly Agree	Agree	Neutral	Disagree	Strongly Disagree	Not Applicable		
	5	4	3	2	1			
	Number of Responses							
	Percentage of Total Responses							
1. Our achael's governing hady or school heard complies	13	3	31	4	2 1	0		
<ol> <li>Our school's governing body or school board complies with all policies, procedures, laws, and regulations.</li> </ol>	25% 51 respondents	6′			1% 2%	0%		
2. Our school's governing body or school board maintains a	_ 11	3	33	3	2 1	1		
distinction between its roles and responsibilities and those of school leadership.	<b>22%</b> 51 respondents		5%	6% 4	1% 2%	2%		
3. Our school's leaders support an innovative and	19	2	25	1	3 2	1		
collaborative culture.	37% 51 respondents		9%	2%	5% 4%	2%		
4. Our school's leaders expect staff members to hold all	27	2	23	0	0 1	0		
students to high academic standards.	<b>53%</b> 51 respondents		5%	0% (	2%	0%		
5. Our school's leaders hold themselves accountable for	20	2	22	2	5 2	0		
student learning.	39% 51 respondents		3%	4% 1	0% 4%	0%		
<b>6.</b> Our school's leaders hold all staff members accountable	24	2	22	1	2 2	0		
for student learning.	47% 51 respondents		3%	2% 4	4%	0%		
<ol><li>Our school's leaders regularly evaluate staff members on criteria designed to improve teaching and learning.</li></ol>	23	2	25	2	0 1	0		

	<b>45%</b> 51 respondents	49%	4%	0%	2%	0%
8. Our school's leaders ensure all staff members use	19	29	2	1	0	0
supervisory feedback to improve student learning.	37% 51 respondents	57%	4%	2%	0%	0%
<b>9.</b> Our school's leaders engage effectively with all stakeholders about the school's purpose and direction.	13	32	3	0	0	3
	25% 51 respondents	63%	6%	0%	0%	6%
<b>10.</b> Our school's leaders provide opportunities for	13	35	2	0	0	1
stakeholders to be involved in the school.	25%	69%	4%	0%	0%	2%

51 respondents

E. Teaching and Assessing for Learning	Strongly Agree	Agree	Neutral	Disagree	Strongly Disagree	Not Applicable
Section score: 4.19 Network average: 3.97	5	4	3	2	1	
			Number	of Respons	ses	
		Pe	rcentage	of Total Res	ponses	
1. All teachers in our school monitor and adjust curriculum,	18	2	23	5	2 0	0
instruction, and assessment based on data from student assessments and examination of professional practice.	38% 48 respondents		3%	10% 4	% 0%	0%
<b>2.</b> All teachers in our school personalize instructional strategies and interventions to address individual learning needs of students.	18	2	24	4	2 0	0
	38% 48 respondents		0%	8% 4	% 0%	0%
3. All teachers in our school regularly use instructional	19	2	23	4	2 0	0
strategies that require student collaboration, self-reflection, and development of critical thinking skills.	40% 48 respondents		8%	8% 4	% 0%	0%
4. All teachers in our school use a variety of technologies as	16	2	28	2	2 0	0
instructional resources.	33% 48 respondents		8%	4% 4	% 0%	0%
5. All teachers in our school use a process to inform	15	2	27	5	1 0	0
students of their learning expectations and standards of performance.	31% 48 respondents		6%	10% 2	2% 0%	0%
<b>6.</b> All teachers in our school provide students with specific	13	2	28	6	1 0	0
and timely feedback about their learning.	27%	58	3%	13% 2	.% 0%	0%

48 respondents

7. All teachers in our school use multiple types of	17	25	5	1	0	0
assessments to modify instruction and to revise the curriculum.	35% 48 respondents	52%	10%	2%	0%	0%
<b>8.</b> All teachers in our school use consistent common grading and reporting policies across grade levels and courses based on clearly defined criteria.	13	29	5	1	0	0
	27% 48 respondents	60%	10%	2%	0%	0%
9. All teachers in our school participate in collaborative	19	24	2	2	1	0
learning communities that meet both informally and formall across grade levels and content areas.	40% 48 respondents	50%	4%	4%	2%	0%
10. All teachers in our school have been trained to	. 16	25	5	0	0	2
implement a formal process that promotes discussion about student learning (e.g., action research, examination of student work, reflection, study teams, and peer coaching).	33% 48 respondents	52%	10%	0%	0%	4%
<b>11.</b> In our school, challenging curriculum and learning experiences provide equity for all students in the development of learning, thinking, and life skills.	16	28	3	0	1	0
	33% 48 respondents	58%	6%	0%	2%	0%
<b>12.</b> In our school, related learning support services are	17	22	5	3	1	0
provided for all students based on their needs.	35% 48 respondents	46%	10%	6%	2%	0%
13. In our school, a formal structure exists so that each	17	28	1	0	0	2
student is well known by at least one adult advocate in the school who supports that student's educational experience.	35% 48 respondents	58%	2%	0%	0%	4%
<b>14.</b> In our school, all staff members use student data to	22	22	3	0	1	0
address the unique learning needs of all students.	46% 48 respondents	46%	6%	0%	2%	0%
<b>15.</b> In our school, staff members provide peer coaching to	12	30	4	2	0	0
teachers.	25% 48 respondents	63%	8%	4%	0%	0%
<b>16.</b> In our school, a formal process is in place to support new staff members in their professional practice.	15	24	5	1	3	0

	31% 48 respondents	50%	10%	2%	6%	0%
17. In our school, all staff members participate in	20	25	2	1	0	0
continuous professional learning based on identified needs of the school.	<b>42%</b> 48 respondents	52%	4%	2%	0%	0%
<b>18.</b> In our school, a professional learning program is designed to build capacity among all professional and support staff members.	19	24	5	0	0	0
	40% 48 respondents	50%	10%	0%	0%	0%
19. In our school, all school personnel regularly engage	15	27	6	0	0	0
families in their children's learning progress.	31% 48 respondents	56%	13%	0%	0%	0%
<b>20.</b> In our school, all stakeholders are informed of policies,	8	29	7	0	0	4
processes, and procedures related to grading and reporting	17% 48 respondents	60%	15%	0%	0%	8%

F. Resources and Support Systems	Strongly Agree	Agree	Neutral	Disagree	Strongly Disagree	Not Applicable
Section score: 3.94 Network average: 4.08	5	4	3	2	1	
			Number	of Respons	es	
		Pe	rcentage o	of Total Res	ponses	
Our school provides qualified staff members to support	13	2	28	4 0	3	0
student learning.	27% 48 respondents		3%	8% 0%	6%	0%
2. Our school provides instructional time and resources to	15	2	22	4 3	3	1
2. Our school provides instructional time and resources to support our school's goals and priorities.	31% 48 respondents		6%	8% 6%	6%	2%
3. Our school provides sufficient material resources to meet	13	2	21	7 3	3 4	0
student needs.	27% 48 respondents		<b>!</b> % 1	5% 69	% 8%	0%
	15	2	23	3 5	2	0
4. Our school provides protected instructional time.	31% 48 respondents		3% 6	5% 10	% 4%	0%
<b>5.</b> Our school provides a variety of information resources to	12	3	31	2 1	1	1
support student learning.	25% 48 respondents		5%	4% 2%	<b>/</b> 6 2%	2%
<b>6.</b> Our school provides a plan for the acquisition and	10	2	25	7	1	1

21%

48 respondents

**52**%

15%

8%

2%

**6.** Our school provides a plan for the acquisition and support of technology to support student learning.

2%

7. Our school provides a plan for the acquisition and	9	26	8	4	0	1
support of technology to support the school's operational needs.	19% 48 respondents	54%	17%	8%	0%	2%
8. Our school provides high quality student support services	s <b>12</b>	23	6	3	4	0
(e.g., counseling, referrals, educational, and career planning).	25% 48 respondents	48%	13%	6%	8%	0%
<b>9.</b> Our school provides opportunities for students to participate in activities that interest them.	16	26	4	2	0	0
	33% 48 respondents	54%	8%	4%	0%	0%
<b>10.</b> Our school maintains facilities that support student	19	24	4	0	1	0
learning.	40% 48 respondents	50%	8%	0%	2%	0%
<b>11.</b> Our school maintains facilities that contribute to a safe	13	21	8	5	1	0
environment.	27% 48 respondents	44%	17%	10%	2%	0%

# G. Using Results for Continuous Improvement

Section score: 4.31 Network average: 4.1

Strongly Agree	Agree	Neutral	Disagree	Strongly Disagree	Not Applicable
5	4	3	2	1	

	5	4	3	2	1	
		Nu	ımber of Re	sponses		
		Percen	tage of Tota	al Respons	ses	
Our school uses multiple assessment measures to	15	32	1	0	0	0
determine student learning and school performance.	31% 48 respondents	67%	2%	0%	0%	0%
2. Our school employs consistent assessment measures	16	29	3	0	0	0
across classrooms and courses.	33% 48 respondents	60%	6%	0%	0%	0%
<b>3.</b> Our school has a systematic process for collecting, analyzing, and using data.	20	27	1	0	0	0
	42% 48 respondents	56%	2%	0%	0%	0%
<b>4.</b> Our school ensures all staff members are trained in the	11	30	5	2	0	0
evaluation, interpretation, and use of data.	23% 48 respondents	63%	10%	4%	0%	0%
5. Our school uses data to monitor student readiness and	21	24	3	0	0	0
success at the next level.	44% 48 respondents	50%	6%	0%	0%	0%
Our school leaders monitor data related to student	21	25	2	0	0	0
achievement.	44% 48 respondents	52%	4%	0%	0%	0%
<ol><li>Our school leaders monitor data related to school continuous improvement goals.</li></ol>	23	22	3	0	0	0

**48% 46% 6% 0% 0% 0%** 48 respondents

## **H. Open-Ended Questions**

- 1. What do you like best about our school?
- 2. What do you like least about our school?
- 3. What is one suggestion you would like to offer to improve our school?