run on 10/26/2018







surveys BCPS Student Survey (Elementary 3-5) 2018

run on 10/26/2018

| | _ |
|------|---|
| | |
| | |
| - (4 | |
| - / | |

Student Survey (Elementary) for Schools

1 survey(s) 171 response(s)

Grade:

N/A

Report Filters

School: Race: N/A N/A

Ethnicity: N/A **Tag:** N/A Gender: N/A



run on 10/26/2018



Student Survey (Elementary) for Schools

1 survey(s) 171 response(s)



AdvancED Certified Content

Report Summary

Overall Score: 2.74

Network Average: 2.77



By Survey Section










Network Average: 2.82

Using Results for Continuous Improvement: 2.68

Network Average: 2.66


Section Score | Network Average













run on 10/26/2018



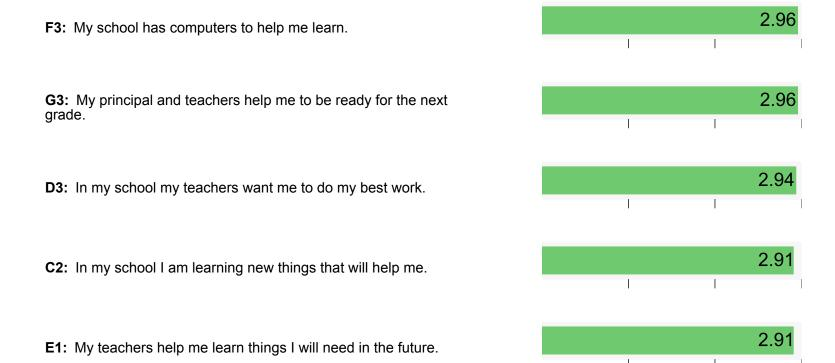
Student Survey (Elementary) for Schools

1 survey(s) 171 response(s)



AdvancED Certified Content

Highest Scoring Items





run on 10/26/2018



Student Survey (Elementary) for Schools

1 survey(s) 171 response(s)



AdvancED Certified Content

Lowest Scoring Items



D1: In my school I am treated fairly.

F1: My school is safe and clean.

2.51



run on 10/26/2018

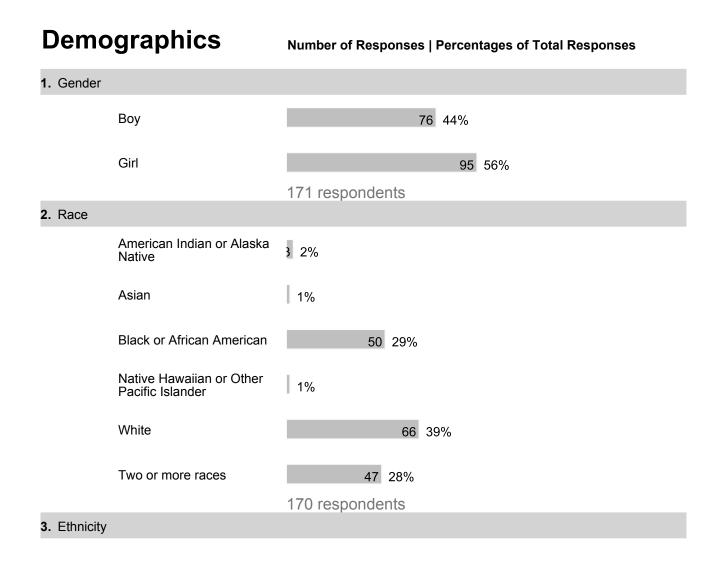


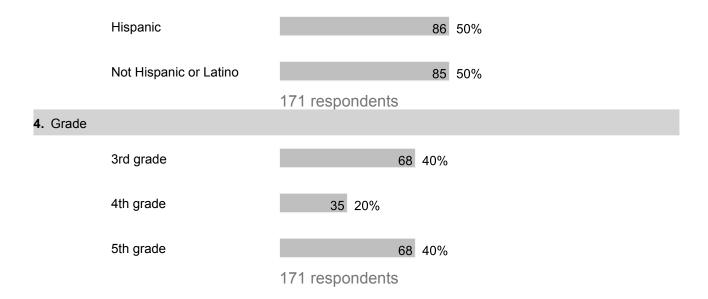
Student Survey (Elementary) for Schools

1 survey(s) 171 response(s)



AdvancED Certified Content







BCPS Student Survey (Elementary 3-5) 2018 run on 10/26/2018



Student Survey (Elementary) for Schools

1 survey(s) 171 response(s)



AdvancED Certified Content

C. Purpose and Direction

Section score: 2.89 Network average: 2.9

I'm Not Sure

2

I Agree

3

I Don't Agree

| | Number of Responses | | |
|---|-------------------------------|----|----|
| | Percentage of Total Responses | | |
| | 152 | 16 | 2 |
| In my school my principal and teachers want every student to learn. | 89% 170 respondents | 9% | 1% |
| | 155 | 14 | 1 |
| 2. In my school I am learning new things that will help me. | 91% 170 respondents | 8% | 1% |

Copyright © 2016 AdvancED All Rights Reserved

D. Governance and Leadership

Section score: 2.56 Network average: 2.68

| 1 | In my school | I am treated fairly | |
|---|--------------|---------------------|--|

- 2. In my school students treat adults with respect.
- **3.** In my school my teachers want me to do my best work.

| 3 | 2 | 1 |
|------------------------|--------------------|----------|
| Nu | mber of Responses | 3 |
| Percent | age of Total Respo | nses |
| 103 | 53 | 13 |
| 61% 169 respondents | 31% | 8% |
| 62 | 82 | 25 |
| 37% 169 respondents | 49% | 15% |
| 162 | 4 | 3 |
| 96% 169 respondents | 2% | 2% |

I'm Not Sure

I Don't Agree

I Agree

E. Teaching and Assessing for Learning

| Continuo contro 2.70 Naturali avarante 2.70 | | | |
|--|----------------------------|--------------------|-------|
| Section score: 2.79 Network average: 2.78 | 3 | 2 | 1 |
| | Nur | nber of Response | S |
| | Percenta | age of Total Respo | onses |
| A. Markanahana halu was langu dhin ya Lagill ya addin dha ƙabara | 155 | 12 | 2 |
| 1. My teachers help me learn things I will need in the future. | 92% 169 respondents | 7% | 1% |
| | 147 | 20 | 2 |
| 2. My teachers use different activities to help me learn. | 87% 169 respondents | 12% | 1% |
| | 128 | 33 | 8 |
| 3. My teachers listen to me. | 76% 169 respondents | 20% | 5% |
| A. Markanakan Kallura kasulakan laharilakan sasalah | 153 | 12 | 4 |
| 4. My teachers tell me how I should behave and do my work. | 91% 169 respondents | 7% | 2% |
| | 102 | 47 | 20 |
| 5. My teachers ask my family to come to school activities. | 60% 169 respondents | 28% | 12% |
| O Martanalana akansa kalamaa ada a ada da ada da ada | 135 | 33 | 1 |
| 6. My teachers always help me when I need them. | 80% 169 respondents | 20% | 1% |
| 7. My teachers tell my family how I am doing in school. | 140 | 25 | 4 |

I Agree

I'm Not Sure

I Don't Agree

| | 83% 169 respondents | 15% | 2% |
|-------------------------------------|-------------------------------|-----|----|
| 8. My teachers care about students. | 149 | 16 | 4 |
| | 88% 169 respondents | 9% | 2% |

F. Resources and Support Systems

I Agree

I'm Not Sure

I Don't Agree

Section score: 2.76 Network average: 2.82

3

2

1

| | Number of Responses | | |
|---|-------------------------------|-----|------|
| | Percentage of Total Responses | | nses |
| | 96 | 63 | 10 |
| 1. My school is safe and clean. | 57% 169 respondents | 37% | 6% |
| | 150 | 14 | 5 |
| 2. My school has many places where I can learn, such as the library. | 89% 169 respondents | 8% | 3% |
| | 164 | 3 | 2 |
| 3. My school has computers to help me learn. | 97% 169 respondents | 2% | 1% |
| 4. My school wants children in our school to help each other even if we are | 127 | 35 | 7 |
| not friends. | 75% 169 respondents | 21% | 4% |

G. Using Results for Continuous Improvement

Section score: 2.68 Network average: 2.66

| 1. | My principal | and teachers | ask me what | I think about school. |
|----|--------------|--------------|-------------|-----------------------|
|----|--------------|--------------|-------------|-----------------------|

- **2.** My principal and teachers tell children when they do a good job.
- 3. My principal and teachers help me to be ready for the next grade.

| 3 | 2 | 1 |
|------------------------|---------------------|-------|
| Nu | mber of Responses | 6 |
| Percen | tage of Total Respo | onses |
| 79 | 55 | 35 |
| 47% | 33% | 21% |
| 169 respondents | | |
| 142 | 23 | 4 |
| 84% | 14% | 2% |
| 169 respondents | | |
| 163 | 5 | 1 |
| 96% 169 respondents | 3% | 1% |

I'm Not Sure

I Don't Agree

I Agree

H. Open-Ended Questions

- 1. What do you like the most about your school?
- 2. What is one thing you don't like about your school?
- 3. What is one idea that would make your school a better place?