run on 10/26/2018







Staff Survey for Schools

1 survey(s) 50 response(s)

Report Filters

Ethnicity: N/A Tag: N/A School: N/A

Gender: Role: N/A N/A

Experience: N/A Race:

N/A

run on 10/26/2018



Staff Survey for Schools

1 survey(s) 50 response(s)



AdvancED Certified Content

Report Summary

Overall Score: 4.43

Network Average: 4.08



By Survey Section





Network Average: 4.22



Governance and Leadership: 4.47

Network Average: 4.12



Teaching and Assessing for Learning: 4.32

Network Average: 3.97



Resources and Support Systems: 4.29

Network Average: 4.08



Using Results for Continuous

Improvement: 4.44

Network Average: 4.1





run on 10/26/2018



Staff Survey for Schools


1 survey(s) 50 response(s)



AdvancED Certified Content

Highest Scoring Items

C5: Our school has a continuous improvement process based on data, goals, actions, and measures for growth.



D4: Our school's leaders expect staff members to hold all students to high academic standards.



D3: Our school's leaders support an innovative and collaborative culture.



C1: Our school's purpose statement is clearly focused on student success.



D7: Our school's leaders regularly evaluate staff members on criteria designed to improve teaching and learning.





run on 10/26/2018



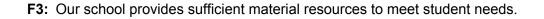
Staff Survey for Schools

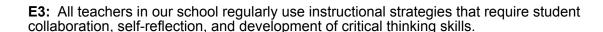
1 survey(s) 50 response(s)

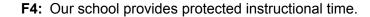


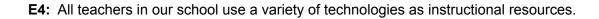
AdvancED Certified Content

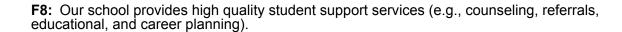
Lowest Scoring Items

















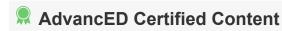


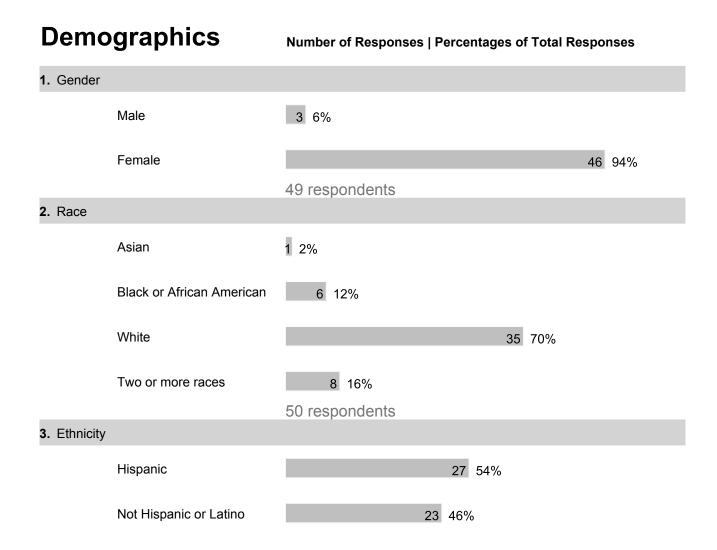


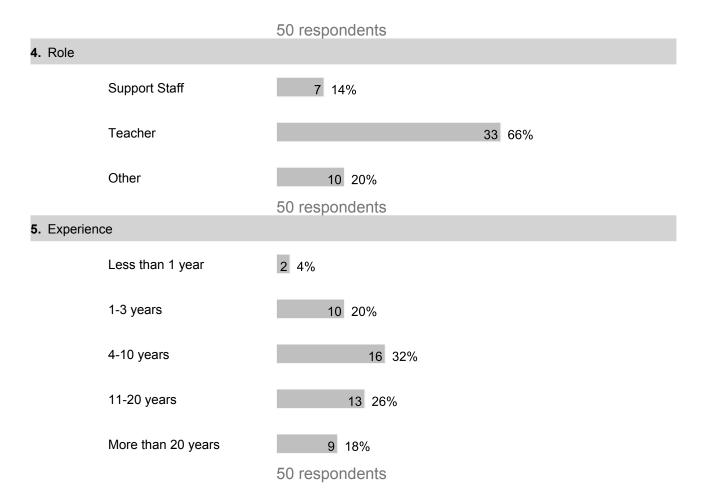


Staff Survey for Schools

1 survey(s) 50 response(s)







BCPS Staff Survey 2018 run on 10/26/2018



Staff Survey for Schools

1 survey(s) 50 response(s)



AdvancED Certified Content

C. Purpose and Direction

Section score: 4.44 Network average: 4.22	Strongly Agree	Agree	Neutral	Disagree	Strongly Disagree	Not Applicable
	5	4	3	2	1	
			Number	of Respons	es	
		Pe	rcentage o	of Total Res	ponses	
Our school's purpose statement is clearly focused on student success.	28	1	17	3 0	0	0
	58% 48 respondents		5%	6% 0%	0 %	0%
2. Our school's purpose statement is formally reviewed and	21	2	22	5 (0	0
revised with involvement from stakeholders.	44% 48 respondents		5% 1	10% 09	0%	0%
3. Our school's purpose statement is based on shared	22	2	21	5 (0	0
values and beliefs that guide decision-making.	46% 48 respondents		1% 1	10% 0	% 0%	0%
4. Our school's purpose statement is supported by the	25	1	7	6 (0	0
policies and practices adopted by the school board or governing body.	52% 48 respondents		5% 1	13% 09	% 0%	0%

5. Our school has a continuous improvement process based on data, goals, actions, and measures for growth.

32	13	3	0	0	0
67%	27%	6%	0%	0%	0%
48 respondents					

D. Governance and Leadership Section score: 4.47 Network average: 4.12	Strongly Agree	Agree	Neutral	Disagree	e Strongly Disagree	Not Applicable
	5	4	3	2	1	
			Number	of Respoi	nses	
	Percentage of Total Responses					
4. Our askealla wayarning hady ay askeal kaard asmadisa	23	2	22	2	0 0	1
 Our school's governing body or school board complies with all policies, procedures, laws, and regulations. 	48% 48 respondents	40			0% 0%	
2. Our school's governing body or school board maintains a	19	2	22	5	0 0	2
distinction between its roles and responsibilities and those of school leadership.	40% 48 respondents		6% <i>*</i>	10%	0% 0%	4%
3. Our school's leaders support an innovative and collaborative culture. 4	32	,	9	7	0 0	0
	67% 48 respondents		9%	15%	0% 0%	0%
4. Our school's leaders expect staff members to hold all	29	1	18	0	0 0	1
students to high academic standards.	60% 48 respondents		8%	0%	0% 0%	2%
5. Our school's leaders hold themselves accountable for	26	1	17	4	0 0	1
student learning.	54% 48 respondents		5%	8%	0% 0%	2%
6. Our school's leaders hold all staff members accountable	26	1	15	6	0 0	1
for student learning.	54% 48 respondents		1%	13%	0% 0%	2%
Our school's leaders regularly evaluate staff members on criteria designed to improve teaching and learning.	33		9	2	3 0	1

	69% 48 respondents	19%	4%	6%	0%	2%
8. Our school's leaders ensure all staff members use	25	19	3	0	0	1
supervisory feedback to improve student learning.	52% 48 respondents	40%	6%	0%	0%	2%
9. Our school's leaders engage effectively with all	27	12	5	2	0	2
9. Our school's leaders engage effectively with all stakeholders about the school's purpose and direction.	56% 48 respondents	25%	10%	4%	0%	4%
10. Our school's leaders provide opportunities for	27	15	3	1	0	2
10. Our school's leaders provide opportunities for stakeholders to be involved in the school.	56% 48 respondents	31%	6%	2%	0%	4%

E. Teaching and Assessing for Learning Section score: 4.32 Network average: 3.97	Agree	Agree	Neutral	Disagree	Strongly Disagree	Not Applicable
	5	4	3	2	1	
			Number	of Respons	ses	
		Pe	rcentage o	of Total Res	ponses	
1. All teachers in our school monitor and adjust curriculum,	21	1	18	4 0	0	3
	46% 46 respondents		9%	9% 09	% 0%	7%
2. All teachers in our school personalize instructional strategies and interventions to address individual learning needs of students.	19	2	21	2 1	0	3
	41% 46 respondents		6%	4% 29	% 0%	7%
3. All teachers in our school regularly use instructional	18	1	18	5	2 0	3
strategies that require student collaboration, self-reflection, and development of critical thinking skills.	39% 46 respondents		9% 1	11% 4	% 0%	7%
4. All teachers in our school use a variety of technologies as	19	1	18	5	0 1	3
instructional resources.	41% 46 respondents		9% 1	11% 0	% 2%	7%
5. All teachers in our school use a process to inform	20	1	19	4 0	0	3
students of their learning expectations and standards of performance.	43% 46 respondents		1%	9% 09	% 0%	7%
6. All teachers in our school provide students with specific	18	2	23	2 0	0	3
and timely feedback about their learning.	39%	50	0%	4% 09	% 0%	7%

46 respondents

7. All teachers in our school use multiple types of	19	20	3	0	0	4
assessments to modify instruction and to revise the curriculum.	41% 46 respondents	43%	7%	0%	0%	9%
8. All teachers in our school use consistent common	21	18	4	0	0	3
grading and reporting policies across grade levels and courses based on clearly defined criteria.	46% 46 respondents	39%	9%	0%	0%	7%
9. All teachers in our school participate in collaborative	23	14	5	1	0	3
learning communities that meet both informally and formally across grade levels and content areas.	50% 46 respondents	30%	11%	2%	0%	7%
10. All teachers in our school have been trained to implement a formal process that promotes discussion about	. 19	19	4	1	0	3
student work, reflection, study teams, and peer coaching).	41% 46 respondents	41%	9%	2%	0%	7%
11. In our school, challenging curriculum and learning	18	22	3	1	0	2
experiences provide equity for all students in the development of learning, thinking, and life skills.	39% 46 respondents	48%	7%	2%	0%	4%
12. In our school, related learning support services are	21	18	4	1	0	2
provided for all students based on their needs.	46% 46 respondents	39%	9%	2%	0%	4%
13. In our school, a formal structure exists so that each	21	16	5	1	0	3
student is well known by at least one adult advocate in the school who supports that student's educational experience.	46% 46 respondents	35%	11%	2%	0%	7%
14. In our school, all staff members use student data to	23	16	3	1	0	3
address the unique learning needs of all students.	50% 46 respondents	35%	7%	2%	0%	7%
15. In our school, staff members provide peer coaching to	19	20	3	2	0	2
teachers.	41% 46 respondents	43%	7%	4%	0%	4%
16. In our school, a formal process is in place to support new staff members in their professional practice.	19	19	2	4	1	1

	41% 46 respondents	41%	4%	9%	2%	2%
17. In our school, all staff members participate in	23	16	5	1	0	1
continuous professional learning based on identified needs of the school.	50% 46 respondents	35%	11%	2%	0%	2%
18. In our school, a professional learning program is	20	18	3	4	0	1
designed to build capacity among all professional and support staff members.	43% 46 respondents	39%	7%	9%	0%	2%
19. In our school all school personnel regularly engage	20	20	4	0	0	2
19. In our school, all school personnel regularly engage families in their children's learning progress.	43% 46 respondents	43%	9%	0%	0%	4%
20. In our school, all stakeholders are informed of policies,	19	19	2	2	0	4
processes, and procedures related to grading and reporting.	41% 46 respondents	41%	4%	4%	0%	9%

F. Resources and Support Systems	Strongly Agree	Agree	Neutral	Disagree	Strongly Disagree	Not Applicable		
Section score: 4.29 Network average: 4.08	5	4	3	2	1			
	Number of Responses							
Percentage of Total Responses								

1. Our school provides qualified staff members to support student learning.

- **2.** Our school provides instructional time and resources to support our school's goals and priorities.
- **3.** Our school provides sufficient material resources to meet student needs.
- 4. Our school provides protected instructional time.
- **5.** Our school provides a variety of information resources to support student learning.
- **6.** Our school provides a plan for the acquisition and support of technology to support student learning.

	11011		sponooo		
	Percenta	age of Tota	l Respons	es	
22	22	2	0	0	0
48% 46 respondents	48%	4%	0%	0%	0%
22	16	5	2	0	1
48% 46 respondents	35%	11%	4%	0%	2%
17	19	6	4	0	0
37% 46 respondents	41%	13%	9%	0%	0%
19	17	4	4	0	2
41% 6 respondents	37%	9%	9%	0%	4%
20	20	4	0	0	2
43% 46 respondents	43%	9%	0%	0%	4%
19	21	4	0	0	2
41% 46 respondents	46%	9%	0%	0%	4%

7. Our school provides a plan for the acquisition and	16	21	5	0	0	4
support of technology to support the school's operational needs.	35% 46 respondents	46%	11%	0%	0%	9%
8. Our school provides high quality student support service	s 20	17	8	1	0	0
(e.g., counseling, referrals, educational, and career planning).	43% 46 respondents	37%	17%	2%	0%	0%
9. Our school provides opportunities for students to participate in activities that interest them.	20	17	8	0	0	1
	43% 46 respondents	37%	17%	0%	0%	2%
10 . Our school maintains facilities that support student	22	23	1	0	0	0
10. Our school maintains facilities that support student learning.	48% 46 respondents	50%	2%	0%	0%	0%
11. Our school maintains facilities that contribute to a safe	21	20	4	1	0	0
environment.	46% 46 respondents	43%	9%	2%	0%	0%

G. Using Results for Continuous Improvement

Section score: 4.44 Network average: 4.1

Strongly Agree	Agree	Neutral	Disagree	Strongly Disagree	Not Applicable
5	4	3	2	1	

	5	4	3	2	1	
		Nι	ımber of R	esponses		
		Percen	tage of Tot	tal Respon	ses	
Our school uses multiple assessment measures to	24	20	1	0	0	0
determine student learning and school performance.	53% 45 respondents	44%	2%	0%	0%	0%
2. Our school employs consistent assessment measures	24	16	4	0	0	1
across classrooms and courses.	53% 45 respondents	36%	9%	0%	0%	2%
3. Our school has a systematic process for collecting, analyzing, and using data.	24	15	4	0	0	2
	53% 45 respondents	33%	9%	0%	0%	4%
4. Our school ensures all staff members are trained in the	16	22	5	1	0	1
evaluation, interpretation, and use of data.	36% 45 respondents	49%	11%	2%	0%	2%
5. Our school uses data to monitor student readiness and	23	19	2	0	0	1
success at the next level.	51% 45 respondents	42%	4%	0%	0%	2%
6. Our school leaders monitor data related to student	24	18	2	0	0	1
achievement.	53% 45 respondents	40%	4%	0%	0%	2%
7. Our school leaders monitor data related to school continuous improvement goals.	24	18	2	0	0	1

53% 40% 4% 0% 0% 2% 45 respondents

H. Open-Ended Questions

- 1. What do you like best about our school?
- 2. What do you like least about our school?
- 3. What is one suggestion you would like to offer to improve our school?