run on 10/18/2018







run on 10/18/2018

	_
- ((	
	~
100	100

Student Survey (Middle and High) for Schools

1 survey(s) 235 response(s)

#### **Report Filters**

School: Race: Grade: N/A N/A N/A

**Gender:** Ethnicity: Tag: N/A N/A N/A



run on 10/18/2018



Student Survey (Middle and High) for Schools

1 survey(s) 235 response(s)



#### **AdvancED Certified Content**

#### **Report Summary**

**Overall Score: 4.2** 

Network Average: 3.64



#### **By Survey Section**

## **Section Score | Network Average**

**Purpose and Direction: 4.33** 

Network Average: 3.72



Network Average: 3.54

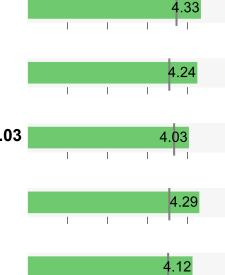




Network Average: 3.54

#### **Using Results for Continuous** Improvement: 4.12

Network Average: 3.51







run on 10/18/2018



Student Survey (Middle and High) for Schools

1 survey(s) 235 response(s)



**AdvancED Certified Content** 

## **Highest Scoring Items**

**C3:** In my school, a high quality education is offered.



**F3:** In my school, a variety of resources are available to help me succeed (e.g., teaching staff, technology, media center).



D3: In my school, the principal and teachers have high expectations of me.



**F7:** In my school, I have access to counseling, career planning, and other programs to help me in school.



**C1:** In my school, programs and services are available to help me succeed.





run on 10/18/2018



Student Survey (Middle and High) for Schools

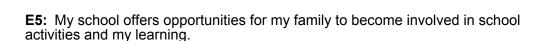
1 survey(s) 235 response(s)

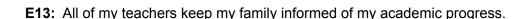


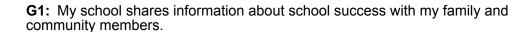
#### **AdvancED Certified Content**

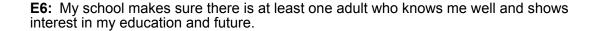
## **Lowest Scoring Items**
























run on 10/18/2018

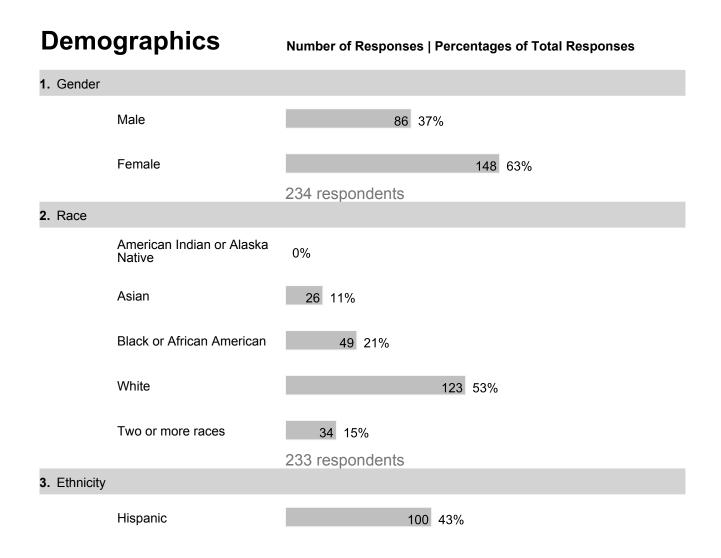


Student Survey (Middle and High) for Schools

1 survey(s) 235 response(s)



#### **AdvancED Certified Content**



Not Hispanic or Latino

234 respondents

4. Grade

10th grade

0%

11th grade

75 32%

235 respondents



## Student Survey (Middle and High)\_021418 run on 10/18/2018

Student Survey (Middle and High) for Schools

1 survey(s) 235 response(s)



#### AdvancED Certified Content

## **C. Purpose and Direction**

Section score: 4.33 Network average: 3.72	Strongly Agree	Agree	Neutral	Disagree	Strongly Disagree	Not Applicable
	5	4	3	2	1	
			Number	of Respons	ses	
		Pe	rcentage o	of Total Res	ponses	
In my school, programs and services are available to	130	7	76	11 5	5 2	0
help me succeed.	<b>58%</b> 224 responder		4%	5% 2°	% 1%	0%
2. In my school, the purpose and expectations are clearly	113	8	39	15 4	3	0
explained to me and my family.	<b>50%</b> 224 responder		0%	7% 2°	% 1%	0%
2. In many pale of a bigh graphity advection is offered	138	7	72	8 2	2 4	0
3. In my school, a high quality education is offered.	<b>62%</b> 224 responder		2%	4% 19	% 2%	0%
4. In my school, all students are treated with respect	88	9	96	30	3 7	0
4. In my school, all students are treated with respect.	39% 224 responder		3% 1	3% 1	% 3%	0%

E la morra colo del transferma superior to gratica en tra impresso atrodonte e	92	93	27	6	6	0
<b>5.</b> In my school, teachers work together to improve student learning.	41%	42%	12%	3%	3%	0%
ŭ	224 respondents					

D. Governance and Leadership Section score: 4.24 Network average: 3.54	Strongly Agree	Agree	Neutral	Disagree	Strongly Disagree	Not Applicable
	5	4	3	2	1	
			Number	of Respons	es	
		Pe	rcentage o	of Total Res	ponses	
1. In my asheel, rules are applied equally to all students	87	8	33	34 1	0 9	0
<ol> <li>In my school, rules are applied equally to all students.</li> </ol>	39% 223 responde		7% 1	5% 4	% 4%	0%
	89	1	00	26 (	3 2	0
2. In my school, students treat adults with respect.	<b>40%</b> 223 responder		5% 1	2% 3	% 1%	0%
3. In my school, the principal and teachers have high	138	6	66	11 4	3	1
expectations of me.	<b>62%</b> 223 responde		0%	5% 29	4 1%	0%

E. Teaching and Assessing for Learning	Strongly Agree	Agree	Neutral	Disagre		trongly isagree	Not Applicable
Section score: 4.03 Network average: 3.66	5	4	3	2		1	
			Number	r of Respo	nses		
		Pe	rcentage	of Total R	espon	ses	
1. My school gives me multiple assessments to shock my	83	ç	3	29	4	3	0
<ol> <li>My school gives me multiple assessments to check my understanding of what was taught.</li> </ol>	39%	44	1%	14%	2%	1%	0%
	212 responden	nts					
2. My school provides me with challenging curriculum and	110	8	38	10	1	3	0
learning experiences.	52%	4:	2%	5%	0%	1%	0%
	212 responden	nts					
3. My school prepares me to deal with issues I may face in	93	8	30	29	6	4	0
the future.	44%	38	3%	14%	3%	2%	0%
	212 responden	nts					
	87	8	37	32	4	2	0
<b>4.</b> My school motivates me to learn new things.	41%	4	1%	15%	2%	1%	0%
	212 responden	nts					
<b>5.</b> My school offers opportunities for my family to become	46	5	3	70	33	6	4
involved in school activities and my learning.	22%		5% 3	33%	16%	3%	2%
	212 responden	nts					
6. My school makes sure there is at least one adult who	81	7	76	37	14	4	0
knows me well and shows interest in my education and future.	38%		6%	17%	7%	2%	0%
	212 responden	nts					
<ol><li>My school provides learning services for me according to my needs.</li></ol>	92	8	34	25	5	3	3

	43% 212 respondents	40%	12%	2%	1%	1%
8. All of my teachers use a variety of teaching methods and	75	93	27	11	6	0
learning activities to help me develop the skills I will need to succeed.	35% 212 respondents	44%	13%	5%	3%	0%
<b>9.</b> All of my teachers change their teaching to meet my	47	52	61	39	10	3
learning needs.	22% 212 respondents	25%	29%	18%	5%	1%
<b>10.</b> All of my teachers explain their expectations for learning	n 84	94	27	4	3	0
and behavior so I can be successful.	40% 212 respondents	44%	13%	2%	1%	0%
11. All of my teachers use tests, projects, presentations,	89	95	19	5	2	2
and portfolios to check my understanding of what was taught.	<b>42%</b> 212 respondents	45%	9%	2%	1%	1%
<b>12.</b> All of my teachers provide me with information about m	v 81	95	25	9	2	0
learning and grades.	38% 212 respondents	45%	12%	4%	1%	0%
<b>13.</b> All of my teachers keep my family informed of my	49	61	61	21	13	7
academic progress.	23% 212 respondents	29%	29%	10%	6%	3%
	78	88	31	8	7	0
<b>14.</b> All of my teachers fairly grade and evaluate my work.	37% 212 respondents	42%	15%	4%	3%	0%

F. Resources	and	<b>Support</b>
Systems		

Section score: 4.29 Network average: 3.54

Strongly Agree	Agree	Neutral	Disagree	Strongly Disagree	Not Applicable
5	4	3	2	1	

Gection Score. 4.23 Network average. 3.34	5	4	3	2	1	
		1	Number of F	Responses		
		ises				
1. In my school, the building and grounds are safe, clean,	84	98	22	3	1	1
and provide a healthy place for learning.	<b>40%</b> 209 respondents	47%	11%	1%	0%	0%
O to any colored abordants are set the assessment of others.	91	92	22	3	1	0
2. In my school, students respect the property of others.	44% 209 respondents	44%	11%	1%	0%	0%
3. In my school, a variety of resources are available to help	117	85	5	1	1	0
me succeed (e.g., teaching staff, technology, media center)		41%	2%	0%	0%	0%
<b>4.</b> In my school, computers are up-to-date and used by	108	82	12	6	1	0
teachers to help me learn.	<b>52%</b> 209 respondents	39%	6%	3%	0%	0%
<b>5.</b> In my school, students help each other even if they are	78	87	31	10	3	0
not friends.	37% 209 respondents	42%	15%	5%	1%	0%
<b>6.</b> In my school, I can participate in activities that interest	83	82	30	8	6	0
me.	40% 209 respondents	39%	14%	4%	3%	0%
7. In my school, I have access to counseling, career planning, and other programs to help me in school.	116	74	15	3	1	0

56%	35%	7%	1%	0%	0%
209 respondents					

# **G. Using Results for Continuous Improvement**

Section score: 4.12 Network average: 3.51

Strongly Agree	Agree	Neutral	Disagree	Strongly Disagree	Not Applicable
5	4	3	2	1	

	Number of Responses								
		Percentage of Total Responses							
My school shares information about school success with	62	80	48	12	4	2			
my family and community members.	30% 208 respondents	38%	23%	6%	2%	1%			
2. My school considers students' opinions when planning	81	81	32	11	2	1			
<b>2.</b> My school considers students' opinions when planning ways to improve the school.	39% 208 respondents	39%	15%	5%	1%	0%			
3. My school prepares me for success in the next school	100	90	16	0	2	0			
year.	48% 208 respondents	43%	8%	0%	1%	0%			

## **H. Open-Ended Questions**

- 1. What do you like best about your school?
- 2. What do you like least about your school?
- 3. What is one suggestion you would like to offer to improve your school?