run on 10/16/2018







run on 10/16/2018

_	
- 72	-
-	P

Student Survey (Middle and High) for Schools

1 survey(s) 333 response(s)

Report Filters

School: Race: Grade: N/A N/A

Gender: Ethnicity: Tag: N/A N/A N/A



run on 10/16/2018



Student Survey (Middle and High) for Schools

1 survey(s) 333 response(s)



AdvancED Certified Content

Report Summary

Overall Score: 3.66

Network Average: 3.64



By Survey Section

Network Average: 3.72

Network Average: 3.54

Purpose and Direction: 3.72









Network Average: 3.54

Using Results for Continuous Improvement: 3.63


Network Average: 3.51

Section Score | Network Average













run on 10/16/2018



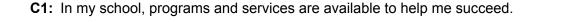
Student Survey (Middle and High) for Schools

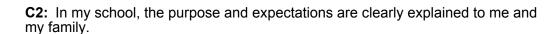
1 survey(s) 333 response(s)

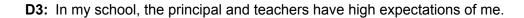


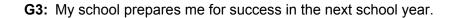
AdvancED Certified Content

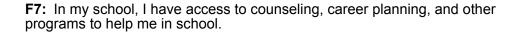
Highest Scoring Items























run on 10/16/2018



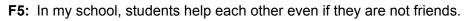
Student Survey (Middle and High) for Schools

1 survey(s) 333 response(s)

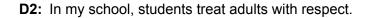


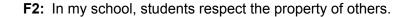
AdvancED Certified Content

Lowest Scoring Items

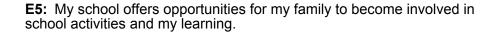




























run on 10/16/2018

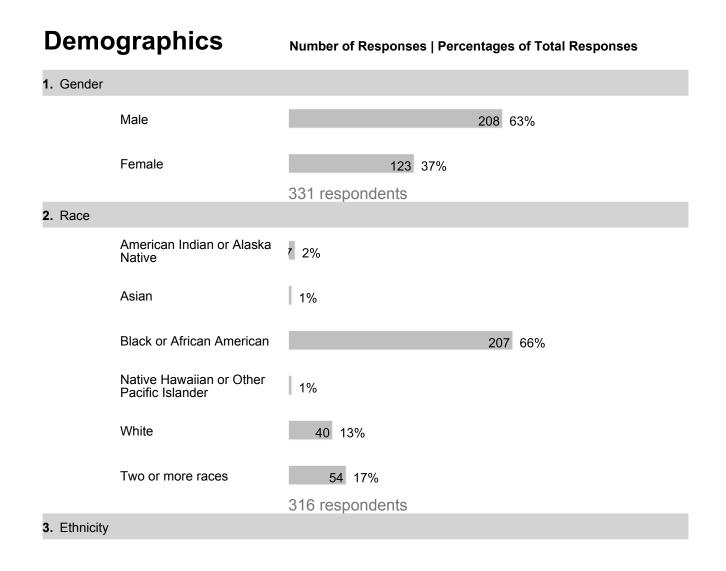


Student Survey (Middle and High) for Schools

1 survey(s) 333 response(s)



AdvancED Certified Content



92 30% Hispanic 215 70% Not Hispanic or Latino 307 respondents 4. Grade 1 3% 7th grade 8th grade 53 16% 18 5% 9th grade 10th grade 31 9% 11th grade 89 27% 12th grade 130 39% 332 respondents



Student Survey (Middle and High)_021418 run on 10/16/2018

Student Survey (Middle and High) for Schools

1 survey(s) 333 response(s)



AdvancED Certified Content

C. Purpose and Direction

Section score: 3.72 Network average: 3.72	Agree	Agree	Neutral	Disagree	Strongly Disagree	Not Applicable
	5	4	3	2	1	

	Number of Responses						
	Percentage of Total Responses						
1. In my school, programs and services are available to help me succeed.	96	120	74	8	10	11	
	30% 319 respondents	38%	23%	3%	3%	3%	
2. In my school, the purpose and expectations are clearly explained to me and my family.	88	134	67	13	7	10	
	28% 319 respondents	42%	21%	4%	2%	3%	
	73	126	87	14	12	7	
3. In my school, a high quality education is offered.	23% 319 respondents	39%	27%	4%	4%	2%	
4. In my school, all students are treated with respect.	59	81	100	48	25	6	
	18% 319 respondents	25%	31%	15%	8%	2%	

	77	114	81	19	19	9
5. In my school, teachers work together to improve student learning.	24%	36%	25%	6%	6%	3%
ŭ	319 respondents					

D. Governance and Leadership Section score: 3.59 Network average: 3.54	Strongly Agree	Agree	Neutral	Disagree	Strongly Disagree	Not Applicable
	5	4	3	2	1	
			Number	of Respons	ses	
		Pe	rcentage o	of Total Res	ponses	
A le management unite que envelle de envelle de entre elle étademés	89	1	07	74 2	23 21	3
In my school, rules are applied equally to all students.	28% 317 responden		1% 2	23% 7	% 7%	1%
	39	8	8 1	07 5	23	8
2. In my school, students treat adults with respect.	12% 317 responden		3% 3	4% 16	5% 7%	3%
3. In my school, the principal and teachers have high	88	1:	20	80 1	7 7	5
expectations of me.	28%	38	3% 2	25% 5	% 2%	2%

317 respondents

E. Teaching and Assessing for Learning	Strongly Agree	Agree	Neutral	Disagree	e Strong Disagre	ee	Not Applicable	
Section score: 3.6 Network average: 3.66	5	4	3	2	1			
	Number of Responses Percentage of Total Responses							
	Percentage of Total Responses							
4. My school siyos me multiple accessments to shook my	66	1	19	85	25	9	5	
 My school gives me multiple assessments to check my understanding of what was taught. 	21% 309 responden	39		28%		3%	2%	
2. My school provides me with challenging curriculum and	57	1:	30	84	21	12	5	
learning experiences.	18% 309 responden		2% 2	27%	7%	4%	2%	
3. My school prepares me to deal with issues I may face in	65	1	15	82	24	16	7	
the future.	21% 309 responden		7% 2	27%	8%	5%	2%	
	65	1	13	75	30	21	5	
4. My school motivates me to learn new things.	21% 309 responden		"% 2	4%	10%	7%	2%	
5. My school offers opportunities for my family to become	52	8	8	97	42	20	10	
involved in school activities and my learning.	17% 309 responden		3% 3	31%	14%	6%	3%	
6. My school makes sure there is at least one adult who	71	10	04	65	41	19	9	
knows me well and shows interest in my education and future.	23% 309 responden		l% 2	11%	13%	6%	3%	
My school provides learning services for me according to my needs.	65	1	19	90	18	12	5	

	21% 309 respondents	39%	29%	6%	4%	2%
8. All of my teachers use a variety of teaching methods and	65	121	80	25	13	5
learning activities to help me develop the skills I will need to succeed.	21% 309 respondents	39%	26%	8%	4%	2%
9. All of my teachers change their teaching to meet my	49	100	88	47	20	5
learning needs.	16% 309 respondents	32%	28%	15%	6%	2%
10. All of my teachers explain their expectations for learning	68	127	84	17	8	5
and behavior so I can be successful.	22% 309 respondents	41%	27%	6%	3%	2%
11. All of my teachers use tests, projects, presentations,	61	118	85	23	14	8
and portfolios to check my understanding of what was taught.	20% 309 respondents	38%	28%	7%	5%	3%
12. All of my teachers provide me with information about m	, 71	133	72	16	12	5
learning and grades.	23% 309 respondents	43%	23%	5%	4%	2%
13. All of my teachers keep my family informed of my	59	100	92	33	16	9
academic progress.	19% 309 respondents	32%	30%	11%	5%	3%
	66	117	77	22	18	9
14. All of my teachers fairly grade and evaluate my work.	21% 309 respondents	38%	25%	7%	6%	3%

F. Resources	and	Support
Systems		

Section score: 3.52 Network average: 3.54

Strongly Agree	Agree	Neutral	Disagree	Strongly Disagree	Not Applicable
5	4	3	2	1	

Section score: 3.52 Network average: 3.54	5	4	3	2	1			
		I	Number of I	Responses				
	Percentage of Total Responses							
1. In my school, the building and grounds are safe, clean,	68	99	80	32	19	8		
and provide a healthy place for learning.	22% 306 respondents	32%	26%	10%	6%	3%		
	48	86	89	49	28	6		
2. In my school, students respect the property of others.	16% 306 respondents	28%	29%	16%	9%	2%		
3. In my school, a variety of resources are available to help	65	123	86	18	9	5		
me succeed (e.g., teaching staff, technology, media center).		40%	28%	6%	3%	2%		
4. In my school, computers are up-to-date and used by	64	107	75	29	23	8		
teachers to help me learn.	21% 306 respondents	35%	25%	9%	8%	3%		
5. In my school, students help each other even if they are	48	83	90	32	42	11		
not friends.	16% 306 respondents	27%	29%	10%	14%	4%		
6. In my school, I can participate in activities that interest	69	94	92	24	15	12		
me.	23% 306 respondents	31%	30%	8%	5%	4%		
7. In my school, I have access to counseling, career planning, and other programs to help me in school.	79	109	85	15	11	7		

26% 36% 28% 5% 4% 2% 306 respondents

G. Using Results for Continuous Improvement

Section score: 3.63 Network average: 3.51

Strongly Agree	Agree	Neutral	Disagree	Strongly Disagree	Not Applicable
5	4	3	2	1	

	Number of Responses						
		Percentage of Total Responses					
My school shares information about school success with my family and community members.	59	108	82	34	17	6	
	19% 306 respondents	35%	27%	11%	6%	2%	
2. My school considers students' opinions when planning	61	107	87	21	21	9	
2. My school considers students' opinions when planning ways to improve the school.	20% 306 respondents	35%	28%	7%	7%	3%	
3. My school prepares me for success in the next school	85	109	80	12	13	7	
year.	28% 306 respondents	36%	26%	4%	4%	2%	

H. Open-Ended Questions

- 1. What do you like best about your school?
- 2. What do you like least about your school?
- 3. What is one suggestion you would like to offer to improve your school?