run on 10/16/2018







	_	
M	M	

Staff Survey for Schools

1 survey(s) 47 response(s)

Report Filters

Ethnicity: N/A **Tag:** N/A School: N/A

Gender: Role: N/A N/A

Experience: N/A Race:

N/A

run on 10/16/2018



Staff Survey for Schools

1 survey(s) 47 response(s)



AdvancED Certified Content

Report Summary

Overall Score: 4.02

Network Average: 4.08



By Survey Section

Section Score | Network Average

Purpose and Direction: 4.28

Network Average: 4.22

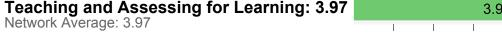


Governance and Leadership: 4.03

Network Average: 4.12



Teaching and Assessing for Learning: 3.97



Resources and Support Systems: 3.97

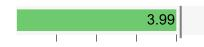
Network Average: 4.08



Using Results for Continuous

Improvement: 3.99

Network Average: 4.1





run on 10/16/2018



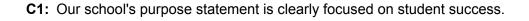
Staff Survey for Schools

1 survey(s) 47 response(s)



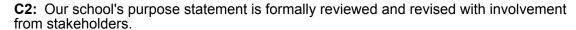
AdvancED Certified Content

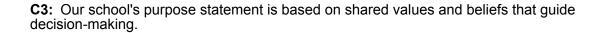
Highest Scoring Items

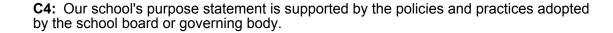
























run on 10/16/2018



Staff Survey for Schools


1 survey(s) 47 response(s)




AdvancED Certified Content

Lowest Scoring Items

F7: Our school provides a plan for the acquisition and support of technology to support the school's operational needs.



E19: In our school, all school personnel regularly engage families in their children's learning progress.



F3: Our school provides sufficient material resources to meet student needs.



E1: All teachers in our school monitor and adjust curriculum, instruction, and assessment based on data from student assessments and examination of professional practice.



F6: Our school provides a plan for the acquisition and support of technology to support student learning.

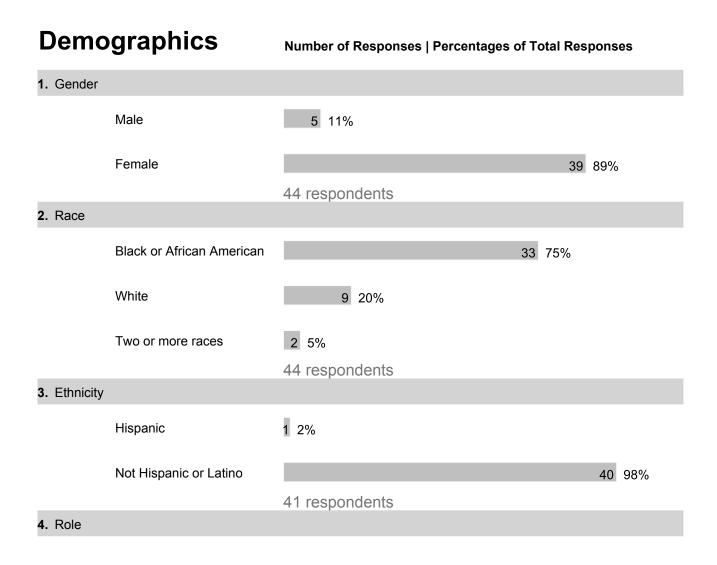


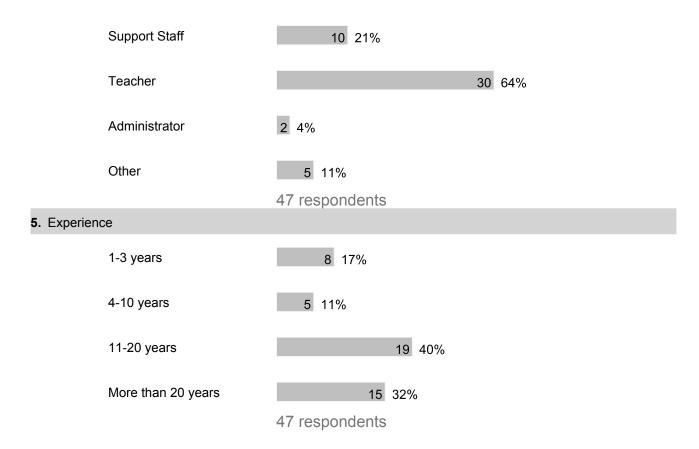


Staff Survey for Schools

1 survey(s) 47 response(s)







Surveys BCPS Staff Survey 2018 run on 10/16/2018



Staff Survey for Schools

1 survey(s) 47 response(s)



AdvancED Certified Content

C. Purpose and Direction

Section score: 4.28 Network average: 4.22	Strongly Agree	Agree	Neutral	Disagree	Strongly Disagree	Not Applicable	
	5	4	3	2	1		
	Number of Responses						
		Pe	rcentage	of Total Res	ponses		
Our school's purpose statement is clearly focused on student success.	27	•	15	3 1	1	0	
	57% 47 respondent		2%	6% 2%	6 2%	0%	
2. Our school's purpose statement is formally reviewed and	19	2	24	2 1	1	0	
revised with involvement from stakeholders.	40% 47 respondent		1%	4% 2%	2 %	0%	
3. Our school's purpose statement is based on shared	20	4	23	1 2	1	0	
values and beliefs that guide decision-making.	43% 47 respondent		9%	2% 4%	6 2%	0%	
4. Our school's purpose statement is supported by the	17	4	26	1 2	1	0	
policies and practices adopted by the school board or governing body.	36% 47 respondent		5%	2% 4%	2 %	0%	

5. Our school has a continuous improvement process based on data, goals, actions, and measures for growth.

19	23	4	1	0	0
40%	49%	9%	2%	0%	0%
47 respondents					

D. Governance and Leadership Section score: 4.03 Network average: 4.12	Strongly Agree	Agree	Neutral	Disagree	e Strongly Disagree	Not Applicable	
	5	4	3	2	1		
	Number of Responses						
	Percentage of Total Responses						
1. Our achaella governing hady or achael haged complies	14		27	3	0 3	0	
 Our school's governing body or school board complies with all policies, procedures, laws, and regulations. 	30% 47 respondents		7%		0% 6%		
2. Our school's governing body or school board maintains a	12	2	26	6	1 2	0	
distinction between its roles and responsibilities and those of school leadership.	26% 47 respondents		5%	13%	2% 4%	0%	
3. Our school's leaders support an innovative and collaborative culture. 4	15	2	22	7	1 2	0	
	32% 47 respondents		7%	15%	2% 4%	0%	
4. Our school's leaders expect staff members to hold all	16	2	23	5	1 2	0	
students to high academic standards.	34% 47 respondents		9%	11%	2% 4%	0%	
5. Our school's leaders hold themselves accountable for	15	2	24	4	2 2	0	
student learning.	32% 47 respondents		1%	9%	4% 4%	0%	
6. Our school's leaders hold all staff members accountable	18	2	22	4	1 2	0	
for student learning.	38% 47 respondents		7%	9%	2% 4%	0%	
Our school's leaders regularly evaluate staff members on criteria designed to improve teaching and learning.	17	2	23	3	3 1	0	

	36% 47 respondents	49%	6%	6%	2%	0%
8. Our school's leaders ensure all staff members use	11	27	6	2	1	0
supervisory feedback to improve student learning.	23% 47 respondents	57%	13%	4%	2%	0%
Our school's leaders engage effectively with all	14	24	6	2	1	0
9. Our school's leaders engage effectively with all stakeholders about the school's purpose and direction.	30% 47 respondents	51%	13%	4%	2%	0%
10. Our school's leaders provide opportunities for	15	23	6	2	1	0
stakeholders to be involved in the school.	32% 47 respondents	49%	13%	4%	2%	0%

E. Teaching and Assessing for Learning	Strongly Agree	Agree	Neutral	Disag	ree	Strongly Disagree	Not Applicable
Section score: 3.97 Network average: 3.97	5	4	3	2		1	
	Number of Responses						
	Percentage of Total Responses						
1. All teachers in our school monitor and adjust curriculum,	8	2	29	3	5	1	0
	17% 46 respondents		3% 7	7%	11%	2%	0%
2. All teachers in our school personalize instructional strategies and interventions to address individual learning needs of students.	10	2	27	7	1	1	0
	22% 46 respondents		9% 1	15%	2%	2%	0%
3. All teachers in our school regularly use instructional	8	3	30	4	3	1	0
strategies that require student collaboration, self-reflection, and development of critical thinking skills.	17% 46 respondents		5%	9%	7%	2%	0%
4. All teachers in our school use a variety of technologies as	8	2	27	8	1	1	1
instructional resources.	17% 46 respondents		9% 1	17%	2%	2%	2%
5. All teachers in our school use a process to inform	10	2	29	7	0	0	0
students of their learning expectations and standards of performance.	22% 46 respondents		3% 1	15%	0%	0%	0%
6. All teachers in our school provide students with specific	8	2	28	8	2	0	0
and timely feedback about their learning.	17% 46 respondents	_	1% 1	17%	4%	0%	0%

7. All teachers in our school use multiple types of	11	27	7	1	0	0
assessments to modify instruction and to revise the curriculum.	24% 46 respondents	59%	15%	2%	0%	0%
8. All teachers in our school use consistent common	7	29	6	4	0	0
grading and reporting policies across grade levels and courses based on clearly defined criteria.	15% 46 respondents	63%	13%	9%	0%	0%
9. All teachers in our school participate in collaborative	16	22	6	2	0	0
learning communities that meet both informally and formally across grade levels and content areas.	35%	48%	13%	4%	0%	0%
10. All teachers in our school have been trained to implement a formal process that promotes discussion about student learning (e.g., action research, examination of student work, reflection, study teams, and peer coaching).	46 respondents	27	7	2	0	0
	22% 46 respondents	59%	15%	4%	0%	0%
11. In our school, challenging curriculum and learning experiences provide equity for all students in the development of learning, thinking, and life skills.	11	27	5	3	0	0
	24% 46 respondents	59%	11%	7%	0%	0%
12. In our school, related learning support services are	14	24	5	2	1	0
provided for all students based on their needs.	30% 46 respondents	52%	11%	4%	2%	0%
13. In our school, a formal structure exists so that each	16	20	6	2	1	1
student is well known by at least one adult advocate in the school who supports that student's educational experience.	35% 46 respondents	43%	13%	4%	2%	2%
14. In our school, all staff members use student data to	11	23	9	1	1	1
address the unique learning needs of all students.	24% 46 respondents	50%	20%	2%	2%	2%
15. In our school, staff members provide peer coaching to teachers.	12	24	8	2	0	0
	26% 46 respondents	52%	17%	4%	0%	0%
16. In our school, a formal process is in place to support new staff members in their professional practice.	13	24	6	1	2	0

	28% 46 respondents	52%	13%	2%	4%	0%
17. In our school, all staff members participate in continuous professional learning based on identified needs of the school.	16 35% 46 respondents	22 48%	5 11%	2 4%	2%	0
18. In our school, a professional learning program is designed to build capacity among all professional and support staff members.	15 33% 46 respondents	24 52%	9%	2 4 %	2%	0
19. In our school, all school personnel regularly engage families in their children's learning progress.	9 20% 46 respondents	22 48%	10 22%	9%	1 2%	0 0%
20. In our school, all stakeholders are informed of policies, processes, and procedures related to grading and reporting	12 26% 46 respondents	26 57%	5 11%	2 4%	2%	0 0%

F. Resources and Support Systems	Strongly Agree	Agree	Neutral	Disagree	Strongly Disagree	Not Applicable	
Section score: 3.97 Network average: 4.08	5	4	3	2	1		
	Number of Responses						
	Percentage of Total Responses						
Our school provides qualified staff members to support	15	2	26	2	2 1	0	
student learning.	33% 46 respondents		7%	4% 4	% 2%	0%	
2. Our school provides instructional time and resources to	13	2	26	3	3 1	0	
support our school's goals and priorities.	28% 46 respondents		7%	7% 7	% 2%	0%	
3. Our school provides sufficient material resources to meet	. 11	2	24	3	3 2	0	
student needs.	24% 46 respondents		2% 7	7% 13	% 4%	0%	
	13	2	25	3	1	0	
4. Our school provides protected instructional time.	28% 46 respondents		1%	7% 9	% 2%	0%	
5. Our school provides a variety of information resources to	14	2	25	5	1 1	0	
support student learning.	30%	54	I% 1	11% 2	% 2%	0%	

46 respondents

46 respondents

7

15%

29

63%

7

15%

1

2%

2

4%

Copyright © 2016 AdvancED All Rights Reserved

6. Our school provides a plan for the acquisition and support of technology to support student learning.

0

0%

7. Our school provides a plan for the acquisition and	6	27	9	2	2	0
support of technology to support the school's operational needs.	13%	59%	20%	4%	4%	0%
neeus.	46 respondents					
8. Our school provides high quality student support services	s 14	28	1	0	3	0
(e.g., counseling, referrals, educational, and career planning).	30%	61%	2%	0%	7%	0%
	46 respondents					
9. Our school provides opportunities for students to participate in activities that interest them.	13	25	4	3	1	0
	28%	54%	9%	7%	2%	0%
	46 respondents					
10. Our school maintains facilities that support student	13	25	5	2	1	0
learning.	28%	54%	11%	4%	2%	0%
	46 respondents					
11. Our school maintains facilities that contribute to a safe environment.	13	25	5	2	1	0
	28%	54%	11%	4%	2%	0%
	46 respondents					

G. Using Results for Continuous Improvement

Section score: 3.99 Network average: 4.1

Strongly Agree	Agree	Neutral	Disagree	Strongly Disagree	Not Applicable
5	4	3	2	1	

	5	4	3	2	1	
		N	umber of R	esponses		
		Perce	ntage of To	tal Respon	ses	
Our school uses multiple assessment measures to	8	32	3	3	0	0
determine student learning and school performance.	17% 46 respondents	70%	7%	7%	0%	0%
2. Our school employs consistent assessment measures	9	29	6	2	0	0
across classrooms and courses.	20% 46 respondents	63%	13%	4%	0%	0%
3. Our school has a systematic process for collecting, analyzing, and using data.	11	24	10	1	0	0
	24% 46 respondents	52%	22%	2%	0%	0%
4. Our school ensures all staff members are trained in the	6	31	8	1	0	0
evaluation, interpretation, and use of data.	13% 46 respondents	67%	17%	2%	0%	0%
5. Our school uses data to monitor student readiness and	10	29	4	3	0	0
success at the next level.	22% 46 respondents	63%	9%	7%	0%	0%
6. Our school leaders monitor data related to student	14	24	5	2	1	0
achievement.	30% 46 respondents	52%	11%	4%	2%	0%
7. Our school leaders monitor data related to school continuous improvement goals.	16	21	6	1	2	0

35% 46% 13% 2% 4% 0% 46 respondents

H. Open-Ended Questions

- 1. What do you like best about our school?
- 2. What do you like least about our school?
- 3. What is one suggestion you would like to offer to improve our school?