run on 04/22/2019







surveys BCPS Student Survey (Elementary 3-5) 2018

run on 04/22/2019

	_
- ((
	~
100	100

Student Survey (Elementary) for Schools

1 survey(s) 584 response(s)

Report Filters

School: Race: Grade: N/A N/A N/A

Ethnicity: N/A **Tag:** N/A Gender: N/A



run on 04/22/2019



Student Survey (Elementary) for Schools

1 survey(s) 584 response(s)




AdvancED Certified Content

Report Summary

Overall Score: 2.74

Network Average: 2.77







Using Results for Continuous Improvement: 2.58

Network Average: 2.66



Section Score | Network Average



run on 04/22/2019



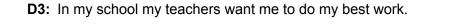
Student Survey (Elementary) for Schools

1 survey(s) 584 response(s)

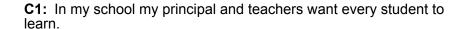


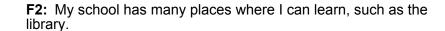
AdvancED Certified Content

Highest Scoring Items
























run on 04/22/2019



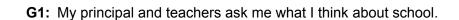
Student Survey (Elementary) for Schools


1 survey(s) 584 response(s)

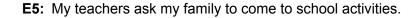


AdvancED Certified Content

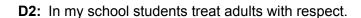
Lowest Scoring Items




















run on 04/22/2019

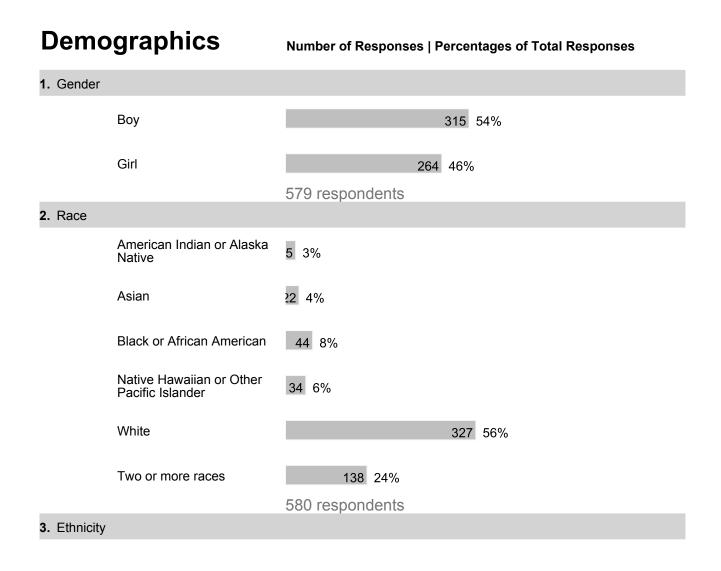


Student Survey (Elementary) for Schools

1 survey(s) 584 response(s)



AdvancED Certified Content



Hispanic 255 44%

Not Hispanic or Latino 320 56%

575 respondents

4. Grade

3rd grade 189 32%

4th grade 195 33%

5th grade 199 34%

583 respondents



BCPS Student Survey (Elementary 3-5) 2018 run on 04/22/2019

Student Survey (Elementary) for Schools

1 survey(s) 584 response(s)



AdvancED Certified Content

C.	Pur	pose	and	Direction
----	-----	------	-----	------------------

Section score: 2.88 Network average: 2.9

2

I'm Not Sure

Number of Responses

I Agree

3

1

I Don't Agree

	Percentage of Total Responses		nses
	547	30	4
1. In my school my principal and teachers want every student to learn.	94%	5%	1%
	581 respondents		
	483	92	6
2. In my school I am learning new things that will help me.	83%	16%	1%
	581 respondents		

D. Governance and Leadership

Section score: 2.68 Network average: 2.68

3	2	•

I'm Not Sure

I Don't Agree

I Agree

Nun	nber of Responses	S
Percenta	age of Total Respo	nses
356	184	40
61% 580 respondents	32%	7%
340	206	34
59% 580 respondents	36%	6%
561	14	5
97% 580 respondents	2%	1%

1. In my school I am treated fairly.

2. In my school students treat adults with respect.

3. In my school my teachers want me to do my best work.

E. Teaching and Assessing for Learning

Learning			
Section score: 2.74 Network average: 2.78	3	2	1
	Nur	mber of Response	S
	Percenta	age of Total Respo	onses
	503	65	10
1. My teachers help me learn things I will need in the future.	87% 578 respondents	11%	2%
	469	93	16
2. My teachers use different activities to help me learn.	81% 578 respondents	16%	3%
	408	140	30
3. My teachers listen to me.	71% 578 respondents	24%	5%
	514	52	12
. My teachers tell me how I should behave and do my work.	89% 578 respondents	9%	2%
	299	189	90
5. My teachers ask my family to come to school activities.	52% 578 respondents	33%	16%
	439	118	21
6. My teachers always help me when I need them.	76% 578 respondents	20%	4%
7. My teachers tell my family how I am doing in school.	480	74	24

I Agree

I'm Not Sure

I Don't Agree

	83% 578 respondents	13%	4%
	516	45	17
8. My teachers care about students.	89%	8%	3%
	578 respondents		

F. Resources and Support Systems

I Agree

I'm Not Sure

I Don't Agree

Section score: 2.82 Network average: 2.82

3

2

1

	Number of Responses		
	Percenta	age of Total Respo	nses
	396	161	20
. My school is safe and clean.	69% 577 respondents	28%	3%
	525	46	6
. My school has many places where I can learn, such as the library.	91% 577 respondents	8%	1%
	556	14	7
My school has computers to help me learn.	96% 577 respondents	2%	1%
 My school wants children in our school to help each other even if we are 	478	77	22
of friends.	83% 577 respondents	13%	4%

G. Using Results for Continuous Improvement

Section score: 2.58 Network average: 2.66

- 2. My principal and teachers tell children when they do a good job
- 3. My principal and teachers help me to be ready for the next grade

	I Agree	I'm Not Sure	I Don't Agree
	3	2	1
	1	Number of Respons	es
	Perce	entage of Total Resp	oonses
	213	200	163
	37% 576 respondents	35%	28%
	458	91	27
	80% 576 respondents	16%	5%
	527	36	13
Э.	91%	6%	2%

576 respondents

H. Open-Ended Questions

- 1. What do you like the most about your school?
- 2. What is one thing you don't like about your school?
- 3. What is one idea that would make your school a better place?