run on 10/18/2018







surveys BCPS Student Survey (Elementary 3-5) 2018

run on 10/18/2018

	Student	Survey	(Elementary)	for
Sch	nools			

Date(s): 12/31/1969 - 12/31/1969

1 survey(s) 286 response(s)

Report Filters

School: Race: Grade: Silver Palms Elementary School N/A N/A

Ethnicity: N/A Gender: Tag: N/A N/A



run on 10/18/2018



Date(s): 12/31/1969 - 12/31/1969

1 survey(s) 286 response(s)




AdvancED Certified Content

Report Summary

Overall Score: 2.83

Network Average: 2.77



By Survey Section





Network Average: 2.68

Teaching and Assessing for Learning: 2.85Network Average: 2.78




Using Results for Continuous

Improvement: 2.69

Network Average: 2.66

Section Score | Network Average













run on 10/18/2018



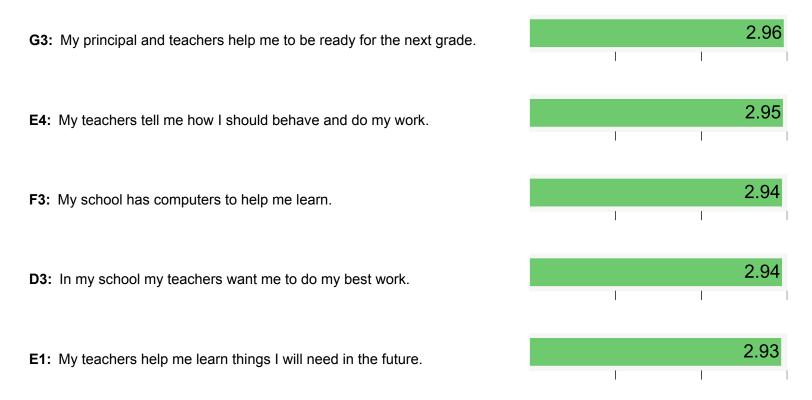
Date(s): 12/31/1969 - 12/31/1969

1 survey(s) 286 response(s)



AdvancED Certified Content

Highest Scoring Items





run on 10/18/2018



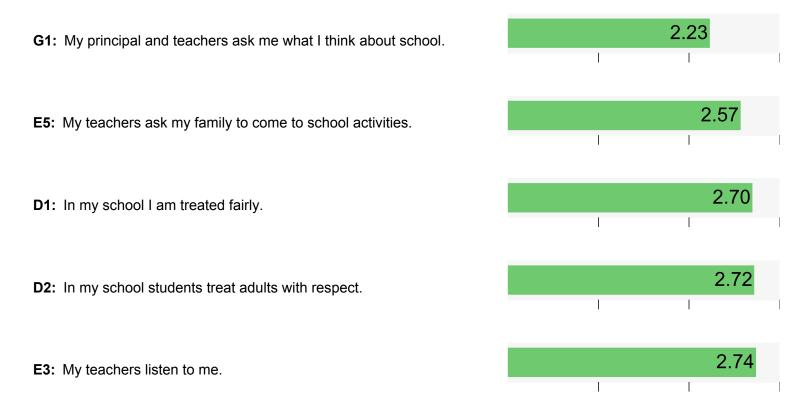
Date(s): 12/31/1969 - 12/31/1969

1 survey(s) 286 response(s)



AdvancED Certified Content

Lowest Scoring Items





run on 10/18/2018

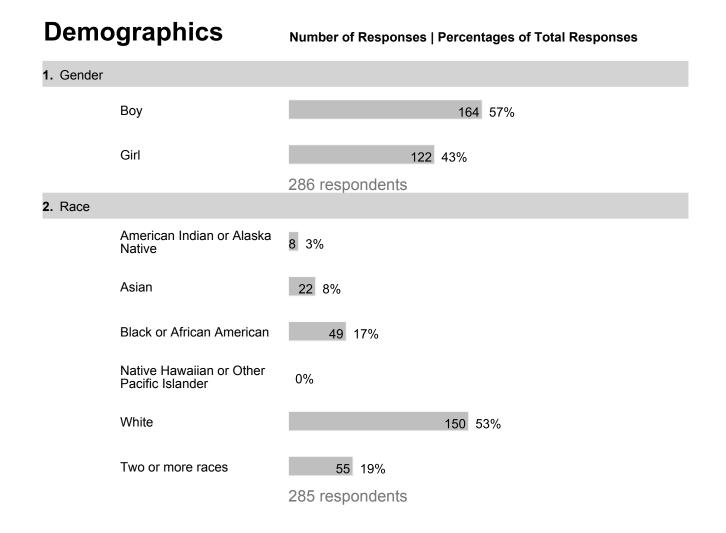
Student Survey (Elementary) for Schools

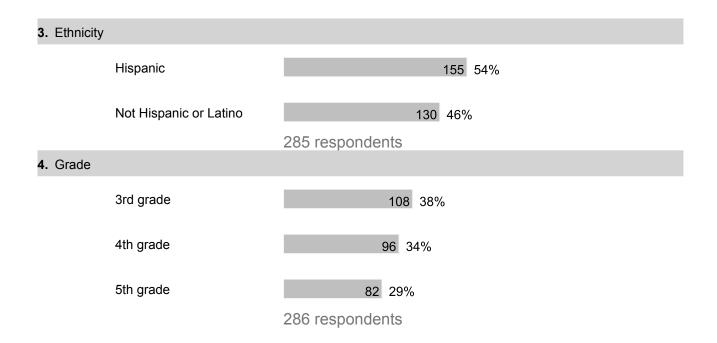
Date(s): 12/31/1969 - 12/31/1969

1 survey(s) 286 response(s)



AdvancED Certified Content







BCPS Student Survey (Elementary 3-5) 2018 run on 10/18/2018

Student Survey (Elementary) for Schools

Date(s): 12/31/1969 - 12/31/1969

1 survey(s) 286 response(s)



AdvancED Certified Content

C. Purpose	and	Direction
------------	-----	------------------

•	I Agree	I'm Not Sure	I Don't Agree
Section score: 2.91 Network average: 2.9			

3 2 1

Number of Responses			
Percentage of Total Responses			
263	11	6	
94% 280 respondents	4%	2%	
257	18	5	
92% 280 respondents	6%	2%	

1. In my school my principal and teachers want every student to lea

2. In my school I am learning new things that will help me.

D. Governance and Leadership

Section score: 2.79 Network average: 2.68

3	4	١.

I'm Not Sure

I Don't Agree

I Agree

Number of Responses		
Percenta	age of Total Respo	nses
206	56	14
75% 276 respondents	20%	5%
204	67	5
74% 276 respondents	24%	2%
264	8	4
96% 276 respondents	3%	1%

1. In my school I am treated fairly.

2. In my school students treat adults with respect.

3. In my school my teachers want me to do my best work.

E. Teaching and Assessing for Learning

Section score: 2.85 Network average: 2.78	3	2	1
	Nun	mber of Responses	5
	Percenta	age of Total Respo	nses
	260	9	5
My teachers help me learn things I will need in the future.	95% 274 respondents	3%	2%
	248	24	2
2. My teachers use different activities to help me learn.	91% 274 respondents	9%	1%
	217	44	13
3. My teachers listen to me.	79% 274 respondents	16%	5%
	261	11	2
4. My teachers tell me how I should behave and do my work.	95% 274 respondents	4%	1%
	180	70	24
5. My teachers ask my family to come to school activities.	66% 274 respondents	26%	9%
	240	32	2
6. My teachers always help me when I need them.	88% 274 respondents	12%	1%
7. My teachers tell my family how I am doing in school.	254	16	4

I Agree

I'm Not Sure

I Don't Agree

	93% 274 respondents	6%	1%
	255	18	1
8. My teachers care about students.	93% 274 respondents	7%	0%

F. Resources and Support Systems

I Agree

I'm Not Sure

I Don't Agree

Section score: 2.89 Network average: 2.82

3

2

1

	Nun	nber of Responses	6
	Percenta	ge of Total Respo	nses
A. Maranhard in onformal above	240	32	0
1. My school is safe and clean.	88% 272 respondents	12%	0%
	254	15	3
2. My school has many places where I can learn, such as the library.	93% 272 respondents	6%	1%
	261	7	4
3. My school has computers to help me learn.	96%	3%	1%
	272 respondents		
4. My school wants children in our school to help each other even if we are	233	31	8
not friends.	86% 272 respondents	11%	3%

G. Using Results for Continuous Improvement

Section score: 2.69 Network average: 2.66

1.	My principal	and teachers	ask me what	I think about school.
----	--------------	--------------	-------------	-----------------------

- 2. My principal and teachers tell children when they do a good job.
- 3. My principal and teachers help me to be ready for the next grade.

3	2	1
•	-	•
Nu	mber of Response	S
	•	
Percent	tage of Total Respo	11562
108	117	46
40%	43%	17%
71 respondents		
243	24	4
90%	9%	1%
271 respondents		
263	6	2
97%	2%	1%
271 respondents		

I'm Not Sure

I Don't Agree

I Agree

H. Open-Ended Questions

- 1. What do you like the most about your school?
- 2. What is one thing you don't like about your school?
- 3. What is one idea that would make your school a better place?