run on 11/02/2018







.//	

Student Survey (Middle and High) for Schools

1 survey(s) 1577 response(s)

Report Filters

School: Race: Grade: N/A N/A N/A

Ethnicity: N/A **Tag:** N/A Gender: N/A



run on 11/02/2018



Student Survey (Middle and High) for Schools

1 survey(s) 1577 response(s)




AdvancED Certified Content

Report Summary

Overall Score: 3.4

Network Average: 3.64



By Survey Section

Section Score | Network Average


Purpose and Direction: 3.42

Network Average: 3.72



Governance and Leadership: 3.29

Network Average: 3.54




Teaching and Assessing for Learning: 3.42

Network Average: 3.66



Resources and Support Systems: 3.12


Network Average: 3.54



Using Results for Continuous

Improvement: 3.28

Network Average: 3.51





run on 11/02/2018



Student Survey (Middle and High) for Schools

1 survey(s) 1577 response(s)




AdvancED Certified Content

Highest Scoring Items

E11: All of my teachers use tests, projects, presentations, and portfolios to check my understanding of what was taught.



E1: My school gives me multiple assessments to check my understanding of what was taught.



D3: In my school, the principal and teachers have high expectations of me.



G3: My school prepares me for success in the next school year.



E2: My school provides me with challenging curriculum and learning experiences.





run on 11/02/2018



Student Survey (Middle and High) for Schools

1 survey(s) 1577 response(s)



AdvancED Certified Content

Lowest Scoring Items

F2: In my school, students respect the property of others.



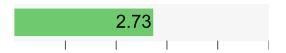
F5: In my school, students help each other even if they are not friends.




D2: In my school, students treat adults with respect.



C4: In my school, all students are treated with respect.



E9: All of my teachers change their teaching to meet my learning needs.





run on 11/02/2018

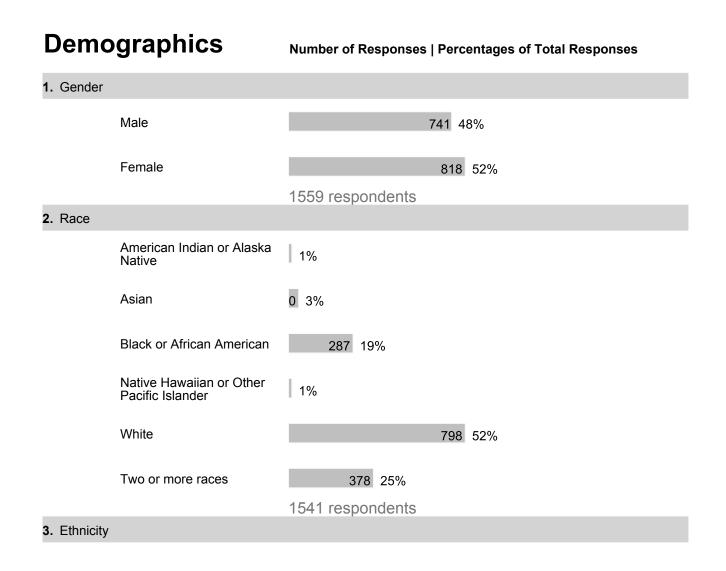


Student Survey (Middle and High) for Schools

1 survey(s) 1577 response(s)



AdvancED Certified Content



Hispanic 664 43%

Not Hispanic or Latino 873 57%

1537 respondents

4. Grade

6th grade 556 35%

7th grade 502 32%

8th grade 505 32%

9th grade 0%

10th grade 0%

11th grade 0%

12th grade 0%

1575 respondents



Student Survey (Middle and High)_021418 run on 11/02/2018

Student Survey (Middle and High) for Schools

1 survey(s) 1577 response(s)



AdvancED Certified Content

C. Purpose and Direction

Section score: 3.42 Network average: 3.72

Strongly Agree	Agree	Neutral	Disagree	Strongly Disagree	Not Applicable
5	4	3	2	1	

	3	7	3	_	'		
		N	umber of Re	esponses			
	Percentage of Total Responses						
In my school, programs and services are available to	241	700	445	72	42	31	
help me succeed.	16% 1531 respondents	46%	29%	5%	3%	2%	
2 In my school, the purpose and expectations are clearly	215	681	455	110	43	27	
2. In my school, the purpose and expectations are clearly explained to me and my family.	14% 1531 respondents	44%	30%	7%	3%	2%	
	268	630	451	91	67	24	
3. In my school, a high quality education is offered.	18% 1531 respondents	41%	29%	6%	4%	2%	
	80	223	526	345	281	76	
4. In my school, all students are treated with respect.	5% 1531 respondents	15%	34%	23%	18%	5%	

	222	568	517	124	68	32	_
5. In my school, teachers work together to improve student learning.	15%	37%	34%	8%	4%	2%	
ŭ	1531 respondents						

D. Governance and Leadership Section score: 3.29 Network average: 3.54	Strongly Agree	Agree	Neutral	Disagree	Strongly Disagree	Not Applicable
	5	4	3	2	1	
			Number	of Respons	ses	
		Pe	rcentage o	of Total Res	ponses	
	261	5	55 3	66 17	77 135	30
In my school, rules are applied equally to all students.	17% 1524 responde		5% 2	4% 12	2% 9%	2%
	71	18	87 6	11 32	28 268	59
2. In my school, students treat adults with respect.	5% 1524 responde		2% 4	0% 22	18%	4%
3. In my school, the principal and teachers have high	375	6	17	374 6	57 57	34
s. In my school, the principal and teachers have high expectations of me.	25%	40	0% 2	25% 4	% 4%	2%

1524 respondents

E. Teaching and Assessing for Learning Section score: 3.42 Network average: 3.66	Strongly Agree 5	Agree 4	Neutr		igree 2	Strongly Disagree	Not Applicable
			Mumal	har of Ba	onono	20	
				ber of Re			
		Pe	ercentaç	ge of Tota	al Resp	onses	
4. My school gives me multiple assessments to sheek my	369	6	555	328	71	52	18
1. My school gives me multiple assessments to check my understanding of what was taught.	25%		4%	22%	5%		1%
	1493 responde	ents					
2. My school provides me with challenging curriculum and	274	6	666	407	83	3 43	20
2. My school provides me with challenging curriculum and learning experiences.	18%	4	5%	27%	6%	6 3%	1%
	1493 responde	ents					
3. My school prepares me to deal with issues I may face in	176	4	04	490	232	2 143	48
the future.	12%	27	7%	33%	16%	6 10%	3%
	1493 responde	ents					
	174	4	39	521	21	1 112	36
4. My school motivates me to learn new things.	12%	29	9%	35%	14%	% 8%	2%
	1493 responde	ents					
5. My school offers opportunities for my family to become	148	4	68	520	20	6 97	54
involved in school activities and my learning.	10%		1%	35%	149	% 6%	4%
	1493 responde	ents					
6. My school makes sure there is at least one adult who	188	3	51	415	274	186	79
knows me well and shows interest in my education and future.	13%		4%	28%	18%	6 12%	5%
	1493 responde	ents					
My school provides learning services for me according to my needs.	173	5	86	488	13	4 65	47

	12% 1493 respondents	39%	33%	9%	4%	3%
8. All of my teachers use a variety of teaching methods and	255	596	442	106	68	26
learning activities to help me develop the skills I will need to succeed.	17%	40%	30%	7%	5%	2%
	1493 respondents					
9. All of my teachers change their teaching to meet my	96	325	505	318	189	60
learning needs.	6%	22%	34%	21%	13%	4%
	1493 respondents					
10. All of my teachers explain their expectations for learning	236	637	429	109	60	22
and behavior so I can be successful.	16%	43%	29%	7%	4%	1%
	1493 respondents					
11. All of my teachers use tests, projects, presentations,	408	612	328	74	49	22
11. All of my teachers use tests, projects, presentations, and portfolios to check my understanding of what was taught.	27%	41%	22%	5%	3%	1%
3.3	1493 respondents					
12. All of my teachers provide me with information about my	, 222	643	419	124	65	20
learning and grades.	15%	43%	28%	8%	4%	1%
	1493 respondents					
13. All of my teachers keep my family informed of my	190	445	497	194	110	57
academic progress.	13%	30%	33%	13%	7%	4%
	1493 respondents					
AA All of week to a decree for the smaller and seconds.	201	485	455	167	135	50
14. All of my teachers fairly grade and evaluate my work.	13%	32%	30%	11%	9%	3%
	1493 respondents					

F. Resources	and	Support
Systems		

Section score: 3.12 Network average: 3.54

Strongly Agree	Agree	Neutral	Disagree	Strongly Disagree	Not Applicable
5	4	3	2	1	

	5	4	3	2	1	
		N	lumber of R	esponses		
		Perce	ntage of To	tal Respon	ses	
1. In my school, the building and grounds are safe, clean,	123	359	487	241	201	67
and provide a healthy place for learning.	8% 1478 respondents	24%	33%	16%	14%	5%
	49	164	426	410	347	82
2. In my school, students respect the property of others.	3% 1478 respondents	11%	29%	28%	23%	6%
3. In my school, a variety of resources are available to help me succeed (e.g., teaching staff, technology, media center).	255	620	438	77	61	27
	17% 1478 respondents	42%	30%	5%	4%	2%
4. In my school, computers are up-to-date and used by	192	495	445	168	138	40
teachers to help me learn.	13% 1478 respondents	33%	30%	11%	9%	3%
5. In my school, students help each other even if they are	68	209	462	315	332	92
not friends.	5% 1478 respondents	14%	31%	21%	22%	6%
6. In my school, I can participate in activities that interest	221	588	394	134	95	46
me.	15% 1478 respondents	40%	27%	9%	6%	3%
7. In my school, I have access to counseling, career planning, and other programs to help me in school.	196	552	452	123	97	58

13% 37% 31% 8% 7% 4%

1478 respondents

G. Using Results for Continuous Improvement

Section score: 3.28 Network average: 3.51

Strongly Agree	Agree	Neutral	Disagree	Strongly Disagree	Not Applicable
5	4	3	2	1	

	Number of Responses						
	Percentage of Total Responses						
1. My school shares information about school success with	125	446	557	187	110	52	
my family and community members.	8% 1477 respondents	30%	38%	13%	7%	4%	
2 My school considers students' opinions when planning	119	326	531	222	201	78	
2. My school considers students' opinions when planning ways to improve the school.	8% 1477 respondents	22%	36%	15%	14%	5%	
3. My school prepares me for success in the next school	296	615	376	89	70	31	
year.	20% 1477 respondents	42%	25%	6%	5%	2%	

H. Open-Ended Questions

- 1. What do you like best about your school?
- 2. What do you like least about your school?
- 3. What is one suggestion you would like to offer to improve your school?