BCPS Parent Survey 2018

run on 11/02/2018







_	_	
W.	J	
	-4	

Parent Survey for Schools

1 survey(s) 181 response(s)

Report Filters

School: Race: Grade: N/A N/A N/A

Gender: Ethnicity: Tag: N/A N/A N/A

run on 11/02/2018



Parent Survey for Schools

1 survey(s) 181 response(s)



AdvancED Certified Content

Report Summary

Overall Score: 3.72

Network Average: 4.02



By Survey Section



Purpose and Direction: 3.85

Network Average: 4.06



Governance and Leadership: 3.73

Network Average: 3.96



Teaching and Assessing for Learning: 3.65 Network Average: 3.98



Resources and Support Systems: 3.7

Network Average: 4.05



Using Results for Continuous

Improvement: 3.67



Network Average: 4.01



BCPS Parent Survey 2018

run on 11/02/2018



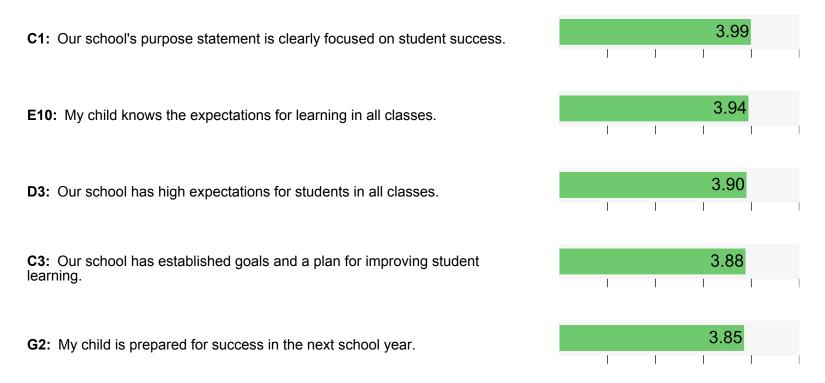
Parent Survey for Schools

1 survey(s) 181 response(s)



AdvancED Certified Content

Highest Scoring Items



BCPS Parent Survey 2018

run on 11/02/2018



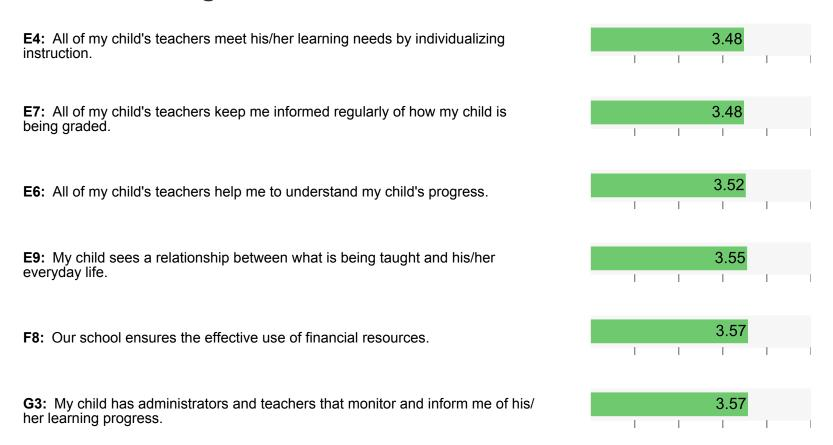
Parent Survey for Schools

1 survey(s) 181 response(s)



AdvancED Certified Content

Lowest Scoring Items



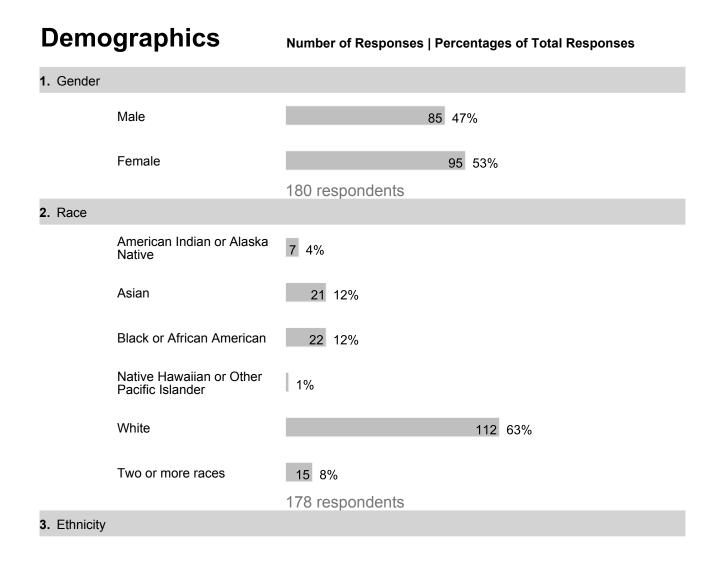


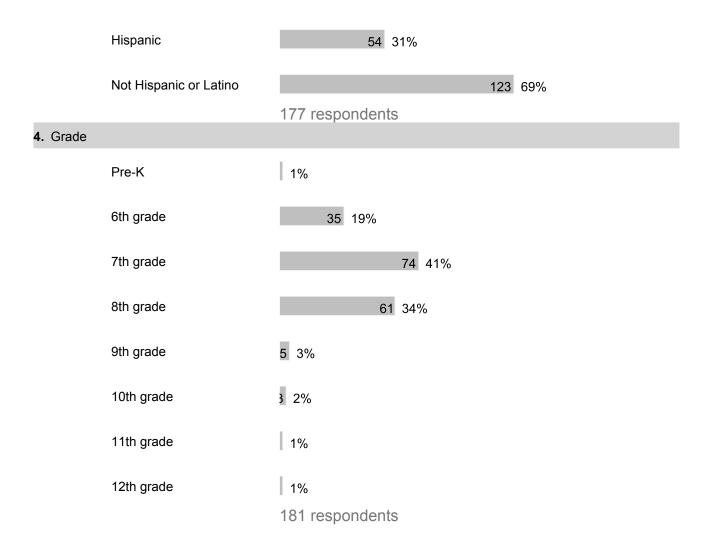
Parent Survey for Schools

1 survey(s) 181 response(s)



AdvancED Certified Content







BCPS Parent Survey 2018 run on 11/02/2018



Rarent Survey for Schools

1 survey(s) 181 response(s)



AdvancED Certified Content

C. Purpose and Direction

Section score: 3.85 Network average: 4.06	Strongly Agree Neutr Agree		Neutral	Disagree	Strongly Disagree	Not Applicable		
	5	4	3	2	1			
	Number of Responses							
		Pe	rcentage o	of Total Res	ponses			
Our school's purpose statement is clearly focused on	52	8	3	26 7	7 5	3		
1. Our school's purpose statement is clearly focused on student success.	30% 176 responden		7% 1	15% 49	% 3%	2%		
Our school's purpose statement is formally reviewed and	36	7	'1	46 1	1 5	7		
2. Our school's purpose statement is formally reviewed and revised with involvement from parents.	20% 176 responden)% 2	26% 69	3%	4%		
3. Our school has established goals and a plan for	44	8	31	30 1	2 6	3		
improving student learning.	25% 176 responden		5% 1	17% 79	% 3%	2%		

D. Governance and Leadership Section score: 3.73 Network average: 3.96	Strongly Agree	Agree	Neutral	Disagree	Strongly Disagree	Not Applicable
	5	4	3	2	1	
			Number	of Respon	ses	
		Pe	rcentage o	of Total Res	ponses	
Our school's governing body operates responsibly and	29	7	' 9	34	4	8
functions effectively.	17% 168 responder		7% 2	20% 8	% 2%	5%
2. Our school's governing body does not interfere with the	24	6	64	55	3	9
operation or leadership of our school.	14% 168 responder		3% 3	33% 8	% 2%	5%
3. Our school has high expectations for students in all	49	6	69	29	9 9	3
classes.	29% 168 responder		1% 1	17% 5	% 5%	2%
4. Our school shares responsibility for student learning with	33	7	' 9	31	8 9	8
its stakeholders.	20% 168 responder		7% 1	18% 5	% 5%	5%
5. Our school communicates effectively about the school's	45	6	57	36	9 8	3
goals and activities.	27% 168 responder)% 2	21% 5	% 5%	2%
6. Our school provides opportunities for stakeholders to be	29	7	' 8	37	6 9	9
involved in the school.	17% 168 responder		5% 2	22% 4	5%	5%

E. Teaching and Assessing for Learning Section score: 3.65 Network average: 3.98	Strongly Agree 5	Agree 4	Neutral 3	Disagree 2	Strongly Disagree	Not Applicable
			Number	of Respons	es	
		Pe	rcentage o	of Total Res	ponses	
All of my child's teachers provide an equitable curriculum that meets his/her learning needs.	37 23% 161 responder	43		25 1 16% 9°		2%
2. All of my child's teachers give work that challenges my child.	39 24% 161 responder			29 1 8% 8°		2%
3. All of my child's teachers use a variety of teaching strategies and learning activities.	35 22% 161 responder	42		36 1 22% 7°		<u>5</u> 3%
4. All of my child's teachers meet his/her learning needs by individualizing instruction.		5 37		44 1 7% 10		3 2%
5. All of my child's teachers work as a team to help my child learn.	29 18% 161 responder	35		43 <u>1</u> 7% 11		5 3%
6. All of my child's teachers help me to understand my child's progress.	26 16% 161 responder	37		47 1 29% 9°		<u>5</u> 3%
7. All of my child's teachers keep me informed regularly of how my child is being graded.	31		5	40 1	8 12	5

	19% 161 respondents	34%	25%	11%	7%	3%
8. All of my child's teachers report on my child's progress in	32	74	35	11	5	4
easy to understand language.	20% 161 respondents	46%	22%	7%	3%	2%
9. My child sees a relationship between what is being	22	69	44	14	7	5
taught and his/her everyday life.	14% 161 respondents	43%	27%	9%	4%	3%
10. My child knows the expectations for learning in all classes.	43	76	25	8	3	6
	27% 161 respondents	47%	16%	5%	2%	4%
11. My child has at least one adult advocate in the school.	31	62	53	5	5	5
	19% 161 respondents	39%	33%	3%	3%	3%
12. My child is given multiple assessments to measure his/	32	77	30	13	6	3
her understanding of what was taught.	20% 161 respondents	48%	19%	8%	4%	2%
13 My child has up-to-date computers and other	39	69	31	10	9	3
13. My child has up-to-date computers and other technology to learn.	24% 161 respondents	43%	19%	6%	6%	2%
14. My child has access to support services based on his/	28	71	35	12	9	6
her identified needs.	17% 161 respondents	44%	22%	7%	6%	4%

F. Resources	and	Support
Systems		

Section score: 3.7 Network average: 4.05

Strongly Agree	Agree	Neutral	Disagree	Strongly Disagree	Not Applicable
5	4	3	2	1	

Section score: 3.7 Network average: 4.05	5	4	3	2	1				
		Number of Responses							
		Perce	entage of To	otal Respor	ises				
Our school provides qualified staff members to support	28	82	28	10	7	3			
student learning.	18% 158 respondents	52%	18%	6%	4%	2%			
2. Our school provides an adequate supply of learning resources that are current and in good condition.	25	85	30	7	5	6			
	16% 158 respondents	54%	19%	4%	3%	4%			
3. Our school provides a safe learning environment.	30	79	29	6	10	4			
	19% 158 respondents	50%	18%	4%	6%	3%			
4. Our school provides students with access to a variety of	27	82	35	4	7	3			
information resources to support their learning.	17% 158 respondents	52%	22%	3%	4%	2%			
5. Our school provides excellent support services (e.g.,	23	65	46	9	6	9			
counseling, and/or career planning).	15% 158 respondents	41%	29%	6%	4%	6%			
6. Our school provides opportunities for students to	29	74	33	11	7	4			
participate in activities that interest them.	18% 158 respondents	47%	21%	7%	4%	3%			
7. Our school ensures that the facilities support student learning.	28	80	32	8	5	5			

	18% 158 respondents	51%	20%	5%	3%	3%
8. Our school ensures the effective use of financial resources.	20	56	64	7	4	7
	13% 158 respondents	35%	41%	4%	3%	4%
9. Our school ensures that instructional time is protected and interruptions are minimized.	25	75	36	9	8	5
	16% 158 respondents	47%	23%	6%	5%	3%

G. Using Results for Continuous Improvement

Section score: 3.67 Network average: 4.01

Strongly Agree	Agree	Neutral	Disagree	Strongly Disagree	Not Applicable
5	4	3	2	1	

	Number of Responses							
	Percentage of Total Responses							
Our school ensures that all staff members monitor and	20	69	46	9	7	7		
report the achievement of school goals.	13% 158 respondents	44%	29%	6%	4%	4%		
2. My child is prepared for success in the next school year.	42	68	27	6	8	7		
	27% 158 respondents	43%	17%	4%	5%	4%		
3. My child has administrators and teachers that monitor and inform me of his/her learning progress.	24	68	41	9	10	6		
	15% 158 respondents	43%	26%	6%	6%	4%		

H. Open-Ended Questions

- 1. What do you like best about our school?
- 2. What do you like least about our school?
- 3. What is one suggestion you would like to offer to improve our school?