## **BCPS Staff Survey 2018**

run on 09/27/2018







_	
M	

Staff Survey for Schools

1 survey(s) 89 response(s)

**Report Filters** 

Ethnicity: N/A **Tag:** N/A School: N/A

Gender: Role: N/A N/A

**Experience:** N/A Race:

N/A

run on 09/27/2018



Staff Survey for Schools

1 survey(s) 89 response(s)



#### **AdvancED Certified Content**

## **Report Summary**

**Overall Score: 4.05** 

Network Average: 4.08

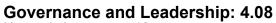


#### **By Survey Section**



**Purpose and Direction: 4.16** 

Network Average: 4.22



Network Average: 4.12



**Resources and Support Systems: 4.09** 

Network Average: 4.08

#### **Using Results for Continuous** Improvement: 4.03

Network Average: 4.1





## **BCPS Staff Survey 2018**

run on 09/27/2018



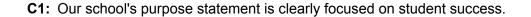
Staff Survey for Schools

1 survey(s) 89 response(s)



**AdvancED Certified Content** 

## **Highest Scoring Items**





**F9:** Our school provides opportunities for students to participate in activities that interest them.




**D6:** Our school's leaders hold all staff members accountable for student learning.



**C4:** Our school's purpose statement is supported by the policies and practices adopted by the school board or governing body.



**C5:** Our school has a continuous improvement process based on data, goals, actions, and measures for growth.





## **BCPS Staff Survey 2018**

run on 09/27/2018



Staff Survey for Schools

1 survey(s) 89 response(s)



#### **AdvancED Certified Content**

## **Lowest Scoring Items**

**E2:** All teachers in our school personalize instructional strategies and interventions to address individual learning needs of students.



**E1:** All teachers in our school monitor and adjust curriculum, instruction, and assessment based on data from student assessments and examination of professional practice.




E19: In our school, all school personnel regularly engage families in their children's learning progress.



**E16:** In our school, a formal process is in place to support new staff members in their professional practice.



**E3:** All teachers in our school regularly use instructional strategies that require student collaboration, self-reflection, and development of critical thinking skills.



**E13:** In our school, a formal structure exists so that each student is well known by at least one adult advocate in the school who supports that student's educational experience.

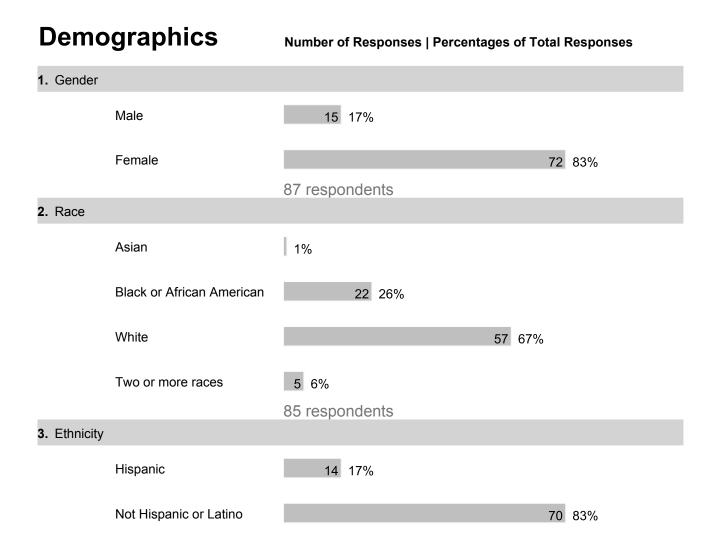




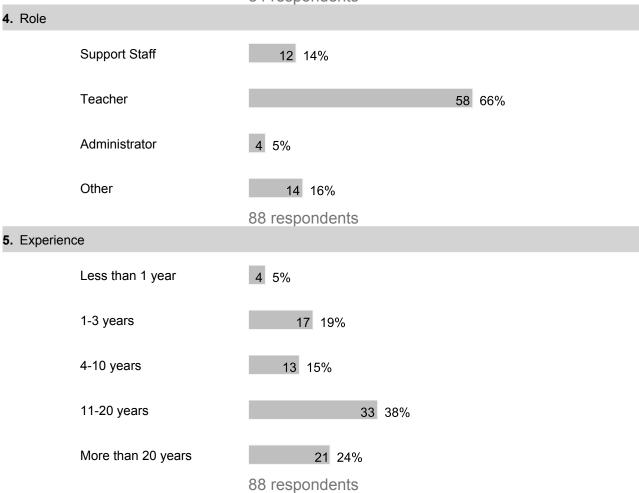
Staff Survey for Schools

1 survey(s) 89 response(s)





#### 84 respondents



## BCPS Staff Survey 2018 run on 09/27/2018



Staff Survey for Schools

1 survey(s) 89 response(s)



#### AdvancED Certified Content

## **C. Purpose and Direction**

Section score: 4.16 Network average: 4.22	Strongly Agree	Agree	Neutral	Disagree	Strongly Disagree	Not Applicable		
	5	4	3	2	1			
		Number of Responses						
		Pe	rcentage o	of Total Res	ponses			
Our school's purpose statement is clearly focused on student success.	25	ţ	51	6 0	0	0		
	30% 82 respondent		2%	7% 09	% 0%	0%		
2. Our school's purpose statement is formally reviewed and	22	4	12	16 (	0 0	2		
revised with involvement from stakeholders.	<b>27%</b> 82 respondent		1% 2	20% 0	% 0%	2%		
3. Our school's purpose statement is based on shared	20	4	<b>17</b>	13 2	2 0	0		
values and beliefs that guide decision-making.	24% 82 respondent		7% 1	6% 2	% 0%	0%		
4. Our school's purpose statement is supported by the	25	į	50	6 1	0	0		
policies and practices adopted by the school board or governing body.	30% 82 respondent		1%	7% 19	% 0%	0%		

**5.** Our school has a continuous improvement process based on data, goals, actions, and measures for growth.

26	48	7	0	0	1
32%	59%	9%	0%	0%	1%
82 respondents					

D. Governance and Leadership  Section score: 4.08 Network average: 4.12	Strongly Agree	Agree	Neutral	Disagree	Strongly Disagree	Not Applicable		
	5	4	3	2	1			
	Number of Responses							
	Percentage of Total Responses							
	25	4	18	6 2	. 0	0		
<ol> <li>Our school's governing body or school board complies with all policies, procedures, laws, and regulations.</li> </ol>	31% 81 respondents	59		7% 29		0%		
2. Our school's governing body or school board maintains a	19		<b>!</b> 5	14	1 1	1		
distinction between its roles and responsibilities and those of school leadership.	23% 81 respondents		5%	17% 1	% 1%	1%		
Our school's leaders support an innovative and collaborative culture.	27	4	11	6 6	5 1	0		
	33% 81 respondents		1%	7% 79	<b>1</b> %	0%		
4. Our school's leaders expect staff members to hold all	29	3	86	8	5 2	0		
students to high academic standards.	36% 81 respondents		1%	10% 7	% 2%	0%		
5. Our school's leaders hold themselves accountable for	26	3	32	14	3	0		
student learning.	32% 81 respondents		)%	17% 7	% 4%	0%		
<b>6.</b> Our school's leaders hold all staff members accountable	29	3	39	12	1 0	0		
for student learning.	36% 81 respondents		3%	15% 1	% 0%	0%		
<ol><li>Our school's leaders regularly evaluate staff members on criteria designed to improve teaching and learning.</li></ol>	28	4	10	9 2	2 0	2		

	35% 81 respondents	49%	11%	2%	0%	2%
8. Our school's leaders ensure all staff members use	23	44	11	2	0	1
supervisory feedback to improve student learning.	28% 81 respondents	54%	14%	2%	0%	1%
9. Our school's leaders engage effectively with all	22	41	13	1	2	2
<b>9.</b> Our school's leaders engage effectively with all stakeholders about the school's purpose and direction.	27% 81 respondents	51%	16%	1%	2%	2%
10. Our school's leaders provide opportunities for	24	42	13	1	0	1
stakeholders to be involved in the school.	30% 81 respondents	52%	16%	1%	0%	1%

E. Teaching and Assessing for Learning	Strongly Agree	Agree	Neutral	Disagre		rongly sagree	Not Applicable
Section score: 4.0 Network average: 3.97	5	4	3	2		1	
	Number of Responses						
	Percentage of Total Responses						
1. All teachers in our school monitor and adjust curriculum, instruction, and assessment based on data from student	16	3	39	12	7	1	3
assessments and examination of professional practice.	21% 78 respondents		)% 1	15%	9%	1%	4%
2. All teachers in our school personalize instructional strategies and interventions to address individual learning needs of students.	14	4	14	9	7	1	3
	18% 78 respondents		5% 1	12%	9%	1%	4%
3. All teachers in our school regularly use instructional	16	4	3	10	6	0	3
strategies that require student collaboration, self-reflection, and development of critical thinking skills.	21% 78 respondents		5% 1	13%	8%	0%	4%
4. All teachers in our school use a variety of technologies as	18	4	16	7	5	0	2
instructional resources.	23% 78 respondents		9%	9%	6%	0%	3%
5. All teachers in our school use a process to inform	18	4	17	5	5	0	3
students of their learning expectations and standards of performance.	23% 78 respondents		0%	6%	6%	0%	4%
<b>6.</b> All teachers in our school provide students with specific	16	4	13	12	4	0	3
and timely feedback about their learning.	21% 78 respondents		5% 1	15%	5%	0%	4%

7. All teachers in our school use multiple types of	18	45	8	4	0	3
assessments to modify instruction and to revise the curriculum.	23% 78 respondents	58%	10%	5%	0%	4%
8. All teachers in our school use consistent common	22	42	8	2	1	3
grading and reporting policies across grade levels and courses based on clearly defined criteria.	28% 78 respondents	54%	10%	3%	1%	4%
9. All teachers in our school participate in collaborative	25	42	3	5	0	3
learning communities that meet both informally and formally across grade levels and content areas.	32% 78 respondents	54%	4%	6%	0%	4%
<b>10.</b> All teachers in our school have been trained to implement a formal process that promotes discussion about student learning (e.g., action research, examination of student work, reflection, study teams, and peer coaching).	. 17	44	8	6	0	3
	22% 78 respondents	56%	10%	8%	0%	4%
<b>11.</b> In our school, challenging curriculum and learning experiences provide equity for all students in the development of learning, thinking, and life skills.	17	45	9	4	0	3
	22% 78 respondents	58%	12%	5%	0%	4%
<b>12.</b> In our school, related learning support services are	21	43	9	4	0	1
provided for all students based on their needs.	27% 78 respondents	55%	12%	5%	0%	1%
13. In our school, a formal structure exists so that each	16	42	12	5	0	3
student is well known by at least one adult advocate in the school who supports that student's educational experience.	21% 78 respondents	54%	15%	6%	0%	4%
<b>14.</b> In our school, all staff members use student data to	13	49	7	4	1	4
address the unique learning needs of all students.	17% 78 respondents	63%	9%	5%	1%	5%
<b>15.</b> In our school, staff members provide peer coaching to	16	45	9	3	1	4
teachers.	21% 78 respondents	58%	12%	4%	1%	5%
<b>16.</b> In our school, a formal process is in place to support new staff members in their professional practice.	18	40	15	2	2	1

	23% 78 respondents	51%	19%	3%	3%	1%
17. In our school, all staff members participate in continuous professional learning based on identified needs	19	51	6	1	0	1
of the school.	<b>24%</b> 78 respondents	65%	8%	1%	0%	1%
<b>18.</b> In our school, a professional learning program is designed to build capacity among all professional and support staff members.	20	47	6	3	0	2
	<b>26%</b> 78 respondents	60%	8%	4%	0%	3%
19 In our school all school personnel regularly engage	13	48	9	4	1	3
<b>19.</b> In our school, all school personnel regularly engage families in their children's learning progress.	17% 78 respondents	62%	12%	5%	1%	4%
<b>20.</b> In our school, all stakeholders are informed of policies, processes, and procedures related to grading and reporting	19	48	6	1	0	4
	<b>24%</b> 78 respondents	62%	8%	1%	0%	5%

F. Resources and Support Systems	Strongly Agree	Agree	Neutral	Disagree	Strongly Disagree	Not Applicable		
Section score: 4.09 Network average: 4.08	5	4	3	2	1			
	Number of Responses							
	Percentage of Total Responses							
Our school provides qualified staff members to support	21	4	<b>1</b> 7	7 0	0	0		
student learning.	28% 75 respondents		3%	9% 09	% 0%	0%		
2. Our school provides instructional time and resources to support our school's goals and priorities.	19	4	13	10	) 1	2		
	25% 75 respondents	_	7% 1	13% 0	% 1%	3%		
3. Our school provides sufficient material resources to meet	. 19	3	39	11 :	3 1	2		
student needs.	25% 75 respondents		2% 1	15% 4	% 1%	3%		
	17	4	14	7 2	2	3		
<b>4.</b> Our school provides protected instructional time.	23% 75 respondents		9%	9% 39	% 3%	4%		
5. Our school provides a variety of information resources to	18	4	14	8	2 0	3		
support student learning.	<b>24%</b> 75 respondents		9% 1	11% 3	% 0%	4%		
<b>6.</b> Our school provides a plan for the acquisition and	22		12	10	) 1	0		
support of technology to support student learning.	29% 75 respondents	_	6% 1	13% 0	% 1%	0%		

7. Our school provides a plan for the acquisition and	21	42	9	1	0	2
support of technology to support the school's operational	28%	56%	12%	1%	0%	3%
needs.	75 respondents					
8. Our school provides high quality student support services	5 17	45	9	3	0	1
(e.g., counseling, referrals, educational, and career planning).	23%	60%	12%	4%	0%	1%
p.cg).	75 respondents					
<b>9.</b> Our school provides opportunities for students to participate in activities that interest them.	27	42	4	2	0	0
	36%	56%	5%	3%	0%	0%
	75 respondents					
<b>10.</b> Our school maintains facilities that support student	21	45	6	2	1	0
learning.	28%	60%	8%	3%	1%	0%
	75 respondents					
<b>11.</b> Our school maintains facilities that contribute to a safe	19	45	7	2	2	0
environment.	25%	60%	9%	3%	3%	0%
	75 respondents					

# G. Using Results for Continuous Improvement

Section score: 4.03 Network average: 4.1

Strongly Agree	Agree	Neutral	Disagree	Strongly Disagree	Not Applicable
5	4	3	2	1	

Section score. 4.03 Network average. 4.1	5	4	3	2	1	
		1	Number of F	Responses		
		Perce	entage of To	otal Respo	nses	
Our school uses multiple assessment measures to	17	41	8	4	0	4
determine student learning and school performance.	23% 74 respondents	55%	11%	5%	0%	5%
2. Our school employs consistent assessment measures	15	42	9	4	0	4
across classrooms and courses.	20% 74 respondents	57%	12%	5%	0%	5%
<b>3.</b> Our school has a systematic process for collecting, analyzing, and using data.	16	39	11	4	0	4
	<b>22%</b> 74 respondents	53%	15%	5%	0%	5%
4. Our school ensures all staff members are trained in the	17	39	11	3	1	3
evaluation, interpretation, and use of data.	23% 74 respondents	53%	15%	4%	1%	4%
5. Our school uses data to monitor student readiness and	19	40	10	2	0	3
<ol><li>Our school uses data to monitor student readiness and success at the next level.</li></ol>	<b>26%</b> 74 respondents	54%	14%	3%	0%	4%
Our school leaders monitor data related to student	21	41	9	0	0	3
achievement.	28% 74 respondents	55%	12%	0%	0%	4%
<b>7.</b> Our school leaders monitor data related to school continuous improvement goals.	19	39	13	0	0	3

**26**% **53**% **18**% **0**% **0**% **4**% 74 respondents

## **H. Open-Ended Questions**

- 1. What do you like best about our school?
- 2. What do you like least about our school?
- 3. What is one suggestion you would like to offer to improve our school?