# **BCPS Staff Survey 2018**

run on 11/02/2018







_	_	
	-)	
	~	
M	<b>T</b>	

1 survey(s) 1 response(s)

**Report Filters** 

Ethnicity: N/A Tag: N/A School: N/A

Gender: Role: N/A N/A

**Experience:** N/A Race:

N/A



1 survey(s) 1 response(s)



#### AdvancED Certified Content


## **Report Summary**

**By Survey Section** 

**Section Score | Network Average** 

**Overall Score: 5.0** 

Network Average: 4.08



Purpose and Direction: 5.0 Network Average: 4.22





#### **BCPS Staff Survey 2018**

run on 11/02/2018



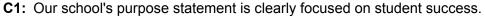
Staff Survey for Schools

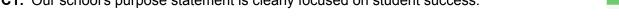
1 survey(s) 1 response(s)

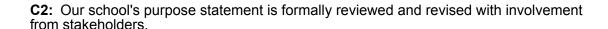


**AdvancED Certified Content** 

### **Highest Scoring Items**

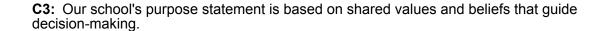




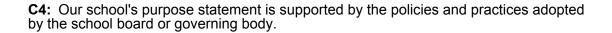




5.00









C5: Our school has a continuous improvement process based on data, goals, actions, and measures for growth.





#### **BCPS Staff Survey 2018**

run on 11/02/2018



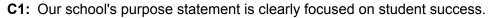
Staff Survey for Schools

1 survey(s) 1 response(s)

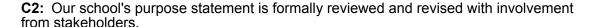


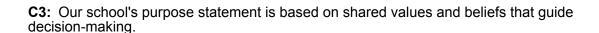
**AdvancED Certified Content** 

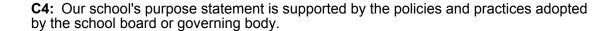
### **Lowest Scoring Items**

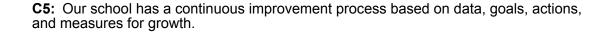




















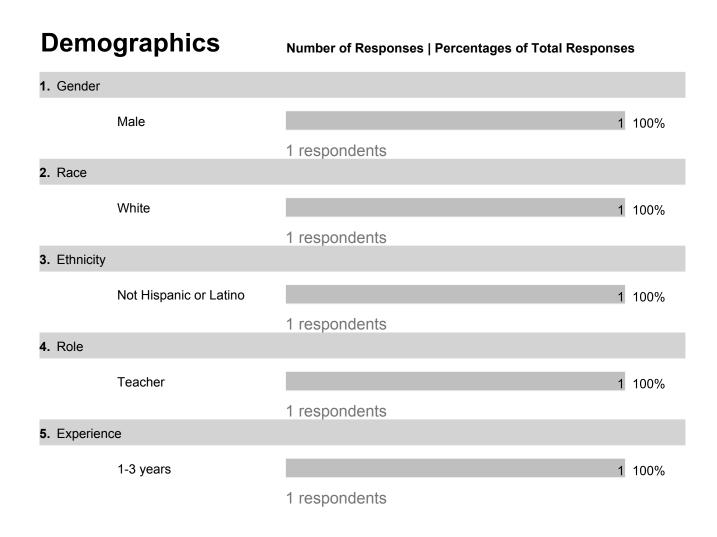




1 survey(s) 1 response(s)



#### **AdvancED Certified Content**





1 survey(s) 1 response(s)



#### AdvancED Certified Content

### C. Purpose and Direction

Section score: 5.0 Network average: 4.22	Strongly Agree	Agree	Neutral	Disagree	Strongly Disagree	Not Applicable
	5	4	3	2	1	
			Number	of Respons	es	
		Pe	rcentage o	of Total Res	ponses	
Our school's purpose statement is clearly focused on	1		0	0 0	0	0
student success.	100% 1 respondents		0%	0%	6 0%	0%
2. Our school's purpose statement is formally reviewed and	1		0	0 0	0	0
revised with involvement from stakeholders.	100%	0	% 0	0%	<b>0%</b>	0%

- **3.** Our school's purpose statement is based on shared values and beliefs that guide decision-making.
- **4.** Our school's purpose statement is supported by the policies and practices adopted by the school board or governing body.

1	0	0	0	0	0
100% 1 respondents	0%	0%	0%	0%	0%
1	0	0	0	0	0
100% 1 respondents	0%	0%	0%	0%	0%
1	0	0	0	0	0
100% 1 respondents	0%	0%	0%	0%	0%

**5.** Our school has a continuous improvement process based on data, goals, actions, and measures for growth.

1	0	0	0	0	0
100%	0%	0%	0%	0%	0%
1 respondents					

D. Governance and Leadership  Section score: Network average:	Strongly Agree	Agree	Neutral	Disagree	Strongly Disagree	Not Applicable
	5	4	3	2	1	
			Number	of Respons	es	
		Pe	rcentage o	of Total Res	ponses	
Our school's governing body or school board complies	0		0	0 0	0	0
with all policies, procedures, laws, and regulations.	0% respondents	0	% (	0%	0%	0%
2. Our school's governing body or school board maintains a distinction between its roles and responsibilities and those of school leadership.	. 0		)	0 0	0	0
	0% respondents	0	% (	0%	0%	0%
3. Our school's leaders support an innovative and	0		0	0 0	0	0
collaborative culture.	0% respondents	0	% (	0%	0%	0%
4. Our school's leaders expect staff members to hold all	0		0	0 0	0	0
students to high academic standards.	0% respondents	0	% (	0%	0%	0%
5. Our school's leaders hold themselves accountable for	0		0	0 0	0	0
student learning.	0% respondents	0	% (	0%	0%	0%
<b>6.</b> Our school's leaders hold all staff members accountable	0		)	0 0	0	0
for student learning.	0% respondents	0	% (	0%	0%	0%
<ol><li>Our school's leaders regularly evaluate staff members on criteria designed to improve teaching and learning.</li></ol>	0		0	0 0	0	0

	0% respondents	0%	0%	0%	0%	0%
8. Our school's leaders ensure all staff members use	0	0	0	0	0	0
supervisory feedback to improve student learning.	0% respondents	0%	0%	0%	0%	0%
Our school's leaders engage effectively with all	0	0	0	0	0	0
stakeholders about the school's purpose and direction.	0% respondents	0%	0%	0%	0%	0%
<b>10.</b> Our school's leaders provide opportunities for	0	0	0	0	0	0
stakeholders to be involved in the school.	0% respondents	0%	0%	0%	0%	0%

E. Teaching and Assessing for Learning	Strongly Agree	Agree	Neutral	Disagree	Strongly Disagree	Not Applicable
Section score: Network average:	5	4	3	2	1	
			Number	of Respons	ses	
		Pe	rcentage o	of Total Res	ponses	
1. All teachers in our school monitor and adjust curriculum,	0		0	0 0	0	0
instruction, and assessment based on data from student assessments and examination of professional practice.	0% respondents	0	% 0	0%	% 0%	0%
2. All teachers in our school personalize instructional	0		0	0 0	0	0
strategies and interventions to address individual learning needs of students.	<b>0%</b> respondents	0	% 0	0%	% 0%	0%
3. All teachers in our school regularly use instructional	0	(	0	0 0	0	0
strategies that require student collaboration, self-reflection, and development of critical thinking skills.	0% respondents	0	% 0	0%	% 0%	0%
4. All teachers in our school use a variety of technologies as	0	(	0	0 0	0	0
instructional resources.	0% respondents	0	% 0	0%	<b>6</b> 0%	0%
5. All teachers in our school use a process to inform	0	(	0	0 0	0	0
students of their learning expectations and standards of performance.	0% respondents	0	% 0	0%	<b>0</b> %	0%
<b>6.</b> All teachers in our school provide students with specific	0	(	0	0 0	0	0
and timely feedback about their learning.	0% respondents	0	% 0	0% 0%	% 0%	0%

7. All teachers in our school use multiple types of	0	0	0	0	0	0
assessments to modify instruction and to revise the curriculum.	0% respondents	0%	0%	0%	0%	0%
8. All teachers in our school use consistent common	0	0	0	0	0	0
grading and reporting policies across grade levels and courses based on clearly defined criteria.	0% respondents	0%	0%	0%	0%	0%
9. All teachers in our school participate in collaborative	0	0	0	0	0	0
learning communities that meet both informally and formally across grade levels and content areas.	0% respondents	0%	0%	0%	0%	0%
<b>10.</b> All teachers in our school have been trained to implement a formal process that promotes discussion about	. 0	0	0	0	0	0
student learning (e.g., action research, examination of student work, reflection, study teams, and peer coaching).	0% respondents	0%	0%	0%	0%	0%
11. In our school, challenging curriculum and learning	0	0	0	0	0	0
experiences provide equity for all students in the development of learning, thinking, and life skills.	0% respondents	0%	0%	0%	0%	0%
<b>12.</b> In our school, related learning support services are	0	0	0	0	0	0
provided for all students based on their needs.	0% respondents	0%	0%	0%	0%	0%
13. In our school, a formal structure exists so that each	0	0	0	0	0	0
student is well known by at least one adult advocate in the school who supports that student's educational experience.	0% respondents	0%	0%	0%	0%	0%
<b>14.</b> In our school, all staff members use student data to	0	0	0	0	0	0
address the unique learning needs of all students.	0% respondents	0%	0%	0%	0%	0%
<b>15.</b> In our school, staff members provide peer coaching to	0	0	0	0	0	0
teachers.	0% respondents	0%	0%	0%	0%	0%
<b>16.</b> In our school, a formal process is in place to support new staff members in their professional practice.	0	0	0	0	0	0

	0% respondents	0%	0%	0%	0%	0%
<b>17.</b> In our school, all staff members participate in continuous professional learning based on identified needs of the school.	0 0% respondents	0	0	0	0	0
<b>18.</b> In our school, a professional learning program is designed to build capacity among all professional and support staff members.	0 0% respondents	0%	0	0	0	0 0%
<b>19.</b> In our school, all school personnel regularly engage families in their children's learning progress.	0 0% respondents	0%	0 0%	0	0 0%	0 0%
<b>20.</b> In our school, all stakeholders are informed of policies, processes, and procedures related to grading and reporting	0 0% respondents	0%	0%	0%	0%	0%

F. Resources and Support Systems	Strongly Agree	Agree	Neutral	Disagree	Strongly Disagree	Not Applicable
Section score: Network average:	5	4	3	2	1	
			Number	of Respons	es	
		Pe	rcentage o	of Total Res	ponses	
Our school provides qualified staff members to support	0	(	0	0 0	0	0
student learning.	0% respondents	0	% 0	0%	0%	0%
2. Our school provides instructional time and resources to	0	(	0	0 0	0	0
support our school's goals and priorities.	0% respondents	0	% 0	0%	0%	0%
3. Our school provides sufficient material resources to meet	0	(	0	0 0	0	0
student needs.	0% respondents	0	% 0	0%	0%	0%
	0	(	0	0 0	0	0
<b>4.</b> Our school provides protected instructional time.	0% respondents	0	% 0	0%	0%	0%
5. Our school provides a variety of information resources to	0	(	0	0 0	0	0
support student learning.	0% respondents	0	% 0	0%	0%	0%
<b>6.</b> Our school provides a plan for the acquisition and	0	(	0	0 0	0	0
support of technology to support student learning.	0% respondents	0	% 0	0%	0%	0%

7. Our school provides a plan for the acquisition and	0	0	0	0	0	0
support of technology to support the school's operational	0%	0%	0%	0%	0%	0%
needs.	respondents					
8. Our school provides high quality student support services	s <b>0</b>	0	0	0	0	0
(e.g., counseling, referrals, educational, and career planning).	0%	0%	0%	0%	0%	0%
p9).	respondents					
9. Our school provides opportunities for students to	0	0	0	0	0	0
participate in activities that interest them.	0%	0%	0%	0%	0%	0%
	respondents					
<b>10.</b> Our school maintains facilities that support student	0	0	0	0	0	0
learning.	0%	0%	0%	0%	0%	0%
	respondents					
<b>11.</b> Our school maintains facilities that contribute to a safe	0	0	0	0	0	0
environment.	0%	0%	0%	0%	0%	0%
	respondents					

G. Using Re	sults for
Continuous	<b>Improvement</b>

Section score: Network average:

Strongly Agree	Agree	Neutral	Disagree	Strongly Disagree	Not Applicable
5	4	3	2	1	

Section score: Network average:	5	4	3	2	1	
	Number of Responses					
	Percentage of Total Responses					
Our school uses multiple assessment measures to	0	0	0	0	0	0
determine student learning and school performance.	0% respondents	0%	0%	0%	0%	0%
2. Our school employs consistent assessment measures	0	0	0	0	0	0
across classrooms and courses.	0% respondents	0%	0%	0%	0%	0%
<b>3.</b> Our school has a systematic process for collecting,	0	0	0	0	0	0
analyzing, and using data.	0% respondents	0%	0%	0%	0%	0%
4. Our school ensures all staff members are trained in the	0	0	0	0	0	0
evaluation, interpretation, and use of data.	0% respondents	0%	0%	0%	0%	0%
5. Our school uses data to monitor student readiness and	0	0	0	0	0	0
success at the next level.	0% respondents	0%	0%	0%	0%	0%
Our school leaders monitor data related to student	0	0	0	0	0	0
achievement.	0% respondents	0%	0%	0%	0%	0%
<b>7.</b> Our school leaders monitor data related to school continuous improvement goals.	0	0	0	0	0	0

0%	0%	0%	0%	0%	0%
respondents					

# **H. Open-Ended Questions**

- 1. What do you like best about our school?
- 2. What do you like least about our school?
- 3. What is one suggestion you would like to offer to improve our school?