run on 10/17/2018







surveys BCPS Student Survey (Elementary 3-5) 2018

run on 10/17/2018

| | _ |
|------|---|
| | |
| - (| |
| - 11 | |
| - 72 | _ |
| | |

Student Survey (Elementary) for Schools

1 survey(s) 240 response(s)

Grade:

N/A

Report Filters

School: Race: N/A N/A

Ethnicity: N/A **Tag:** N/A Gender: N/A



run on 10/17/2018



Student Survey (Elementary) for Schools

1 survey(s) 240 response(s)



AdvancED Certified Content

Report Summary

Overall Score: 2.85

Network Average: 2.77



By Survey Section

Section Score | Network Average



Network Average: 2.9



Network Average: 2.68

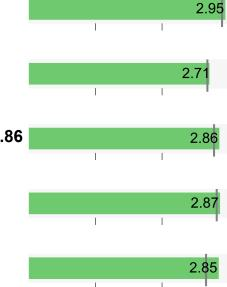




Network Average: 2.82

Using Results for Continuous Improvement: 2.85

Network Average: 2.66





run on 10/17/2018



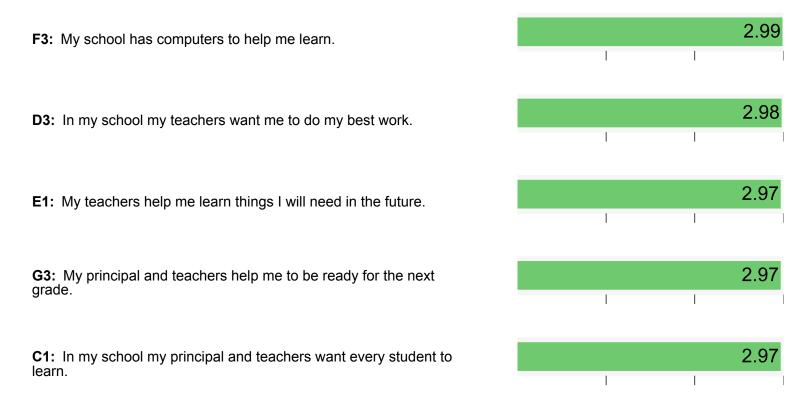
Student Survey (Elementary) for Schools

1 survey(s) 240 response(s)



AdvancED Certified Content

Highest Scoring Items



run on 10/17/2018



Student Survey (Elementary) for Schools

1 survey(s) 240 response(s)



AdvancED Certified Content

Lowest Scoring Items



D1: In my school I am treated fairly.



run on 10/17/2018

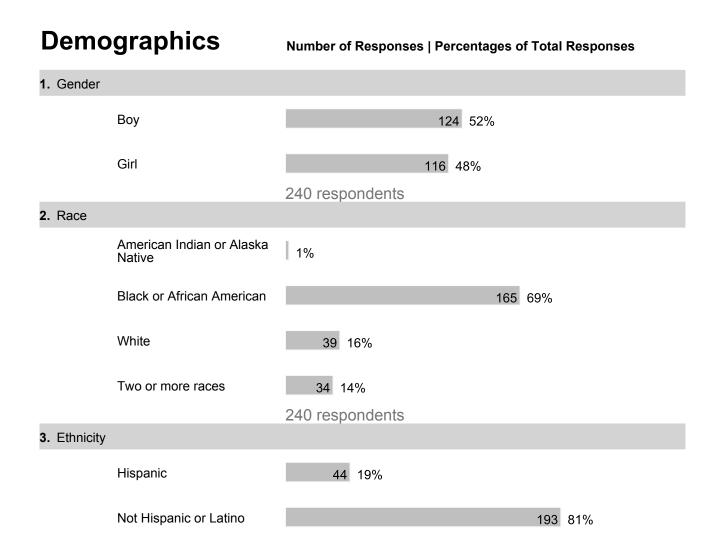


Student Survey (Elementary) for Schools

1 survey(s) 240 response(s)



AdvancED Certified Content



237 respondents

4. Grade

| 3rd grade | 88 37% |
|-----------|-----------------|
| 4th grade | 74 31% |
| 5th grade | 78 33% |
| | 240 respondents |



BCPS Student Survey (Elementary 3-5) 2018 run on 10/17/2018



Student Survey (Elementary) for Schools

1 survey(s) 240 response(s)



AdvancED Certified Content

| C. | Purpose | and | Direction |
|----|---------|-----|------------------|
|----|---------|-----|------------------|

I Agree I'm Not Sure I Don't Agree Section score: 2.95 Network average: 2.9 3 2 1

| Number of Responses | | |
|-------------------------------|----|----|
| Percentage of Total Responses | | |
| 231 | 6 | 1 |
| 97% | 3% | 0% |
| 238 respondents | | |
| 225 | 12 | 1 |
| 95% | 5% | 0% |
| | | |

1. In my school my principal and teachers want every student to learn.

2. In my school I am learning new things that will help me.

D. Governance and Leadership

Section score: 2.71 Network average: 2.68

|) | 4 | ı |
|---|---|---|
| | | |
| | | |

I'm Not Sure

I Don't Agree

I Agree

| Number of Responses | | | |
|-------------------------------|-----|-----|--|
| Percentage of Total Responses | | | |
| 189 | 43 | 5 | |
| 80% 237 respondents | 18% | 2% | |
| 116 | 94 | 27 | |
| 49% 237 respondents | 40% | 11% | |
| 232 | 5 | 0 | |
| 98% 237 respondents | 2% | 0% | |

- 1. In my school I am treated fairly.
- 2. In my school students treat adults with respect.
- 3. In my school my teachers want me to do my best work.

E. Teaching and Assessing for Learning

| Learning | | | |
|--|----------------------------|--------------------|------|
| Section score: 2.86 Network average: 2.78 | 3 | 2 | 1 |
| | Nur | mber of Responses | 6 |
| | Percent | age of Total Respo | nses |
| | 228 | 7 | 0 |
| 1. My teachers help me learn things I will need in the future. | 97% 235 respondents | 3% | 0% |
| | 222 | 12 | 1 |
| 2. My teachers use different activities to help me learn. | 94% 235 respondents | 5% | 0% |
| | 174 | 53 | 8 |
| 3. My teachers listen to me. | 74% 235 respondents | 23% | 3% |
| | 223 | 8 | 4 |
| 4. My teachers tell me how I should behave and do my work. | 95% 235 respondents | 3% | 2% |
| | 196 | 28 | 11 |
| 5. My teachers ask my family to come to school activities. | 83% 235 respondents | 12% | 5% |
| | 193 | 39 | 3 |
| 6. My teachers always help me when I need them. | 82% 235 respondents | 17% | 1% |
| 7. My teachers tell my family how I am doing in school. | 200 | 25 | 10 |

I Agree

I'm Not Sure

I Don't Agree

| | 235 respondents | 11% | 4% |
|-------------------------------------|-----------------|-----|----|
| 8. My teachers care about students. | 222 | 11 | 2 |
| | 94% | 5% | 1% |
| | 235 respondents | | |

F. Resources and Support Systems

I Agree

I'm Not Sure

I Don't Agree

Section score: 2.87 Network average: 2.82

3

2

1

| | Number of Responses Percentage of Total Responses | | 6 |
|---|--|-----|------|
| | | | nses |
| | 170 | 56 | 9 |
| 1. My school is safe and clean. | 72% 235 respondents | 24% | 4% |
| | 224 | 10 | 1 |
| 2. My school has many places where I can learn, such as the library. | 95% 235 respondents | 4% | 0% |
| | 233 | 2 | 0 |
| My school has computers to help me learn. | 99% 235 respondents | 1% | 0% |
| 4. My school wants children in our school to help each other even if we are | 206 | 22 | 7 |
| not friends. | 88% 235 respondents | 9% | 3% |

G. Using Results for Continuous Improvement

Section score: 2.85 Network average: 2.66

· ·

- 2. My principal and teachers tell children when they do a good job.
- 3. My principal and teachers help me to be ready for the next grade.

| i Agree | Till Not Sule | i boli t Agree |
|----------------------------|----------------------|----------------|
| | | |
| 3 | 2 | 1 |
| 1 | Number of Respons | es |
| Perce | entage of Total Resp | oonses |
| 172 | 43 | 20 |
| 73% 235 respondents | 18% | 9% |
| 218 | 16 | 1 |
| 93% 235 respondents | 7% | 0% |
| 228 | 7 | 0 |
| 97% | 3% | 0% |

I'm Not Sure

I Don't Agree

I Agree

235 respondents

H. Open-Ended Questions

- 1. What do you like the most about your school?
- 2. What is one thing you don't like about your school?
- 3. What is one idea that would make your school a better place?