run on 06/11/2018







surveys BCPS Student Survey (Elementary 3-5) 2018

run on 06/11/2018

	_
- (
- 11	
- 72	_

Student Survey (Elementary) for Schools

1 survey(s) 269 response(s)

Report Filters

School: Race: N/A N/A

Grade: N/A

Gender: N/A

Ethnicity: N/A

Tag: N/A



run on 06/11/2018



Student Survey (Elementary) for Schools

1 survey(s) 269 response(s)



AdvancED Certified Content

Report Summary

Overall Score: 2.73

Network Average: 2.77



By Survey Section



Purpose and Direction: 2.87

Network Average: 2.9

Governance and Leadership: 2.59 Network Average: 2.68

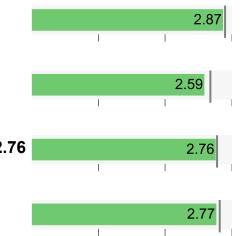
Teaching and Assessing for Learning: 2.76Network Average: 2.78

Resources and Support Systems: 2.77

Network Average: 2.82

Using Results for Continuous Improvement: 2.66

Network Average: 2.66







run on 06/11/2018



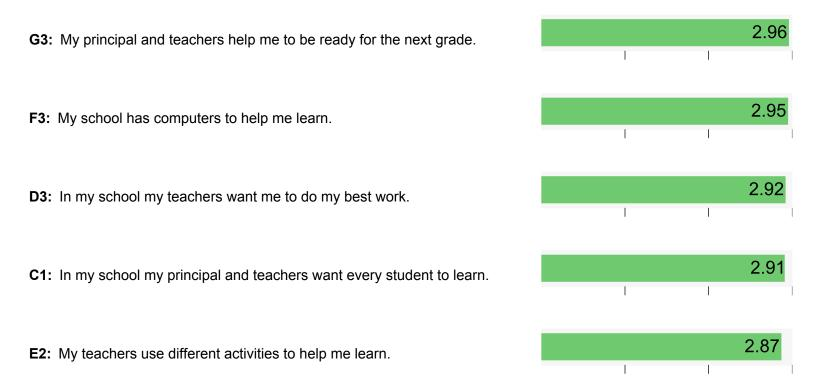
Student Survey (Elementary) for Schools

1 survey(s) 269 response(s)



AdvancED Certified Content

Highest Scoring Items





run on 06/11/2018



Student Survey (Elementary) for Schools

1 survey(s) 269 response(s)

2.16



AdvancED Certified Content

Lowest Scoring Items







run on 06/11/2018

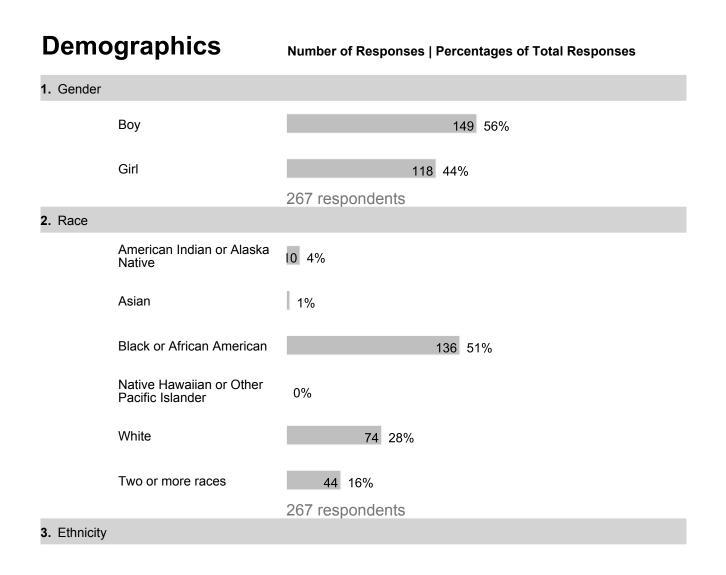


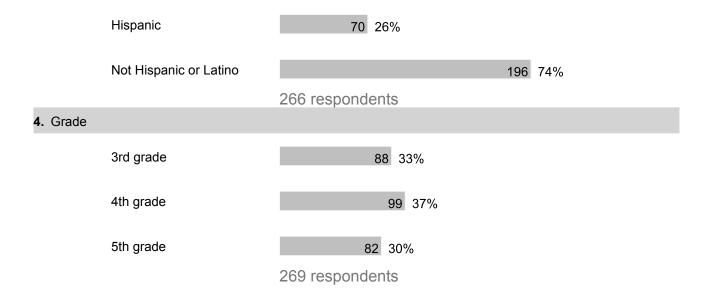
Student Survey (Elementary) for Schools

1 survey(s) 269 response(s)



AdvancED Certified Content







BCPS Student Survey (Elementary 3-5) 2018 run on 06/11/2018

Student Survey (Elementary) for Schools

1 survey(s) 269 response(s)



AdvancED Certified Content

C. Purpose and Direction Section score: 2.87 Network average: 2.9	I Agree	I'm Not Sure	I Don't Agree
	3	2	1
	N	lumber of Response	es
	Perce	ntage of Total Resp	onses

1. In my school my principal and teachers want every student to learn.

2. In my school I am learning new things that will help me.

Percenta	age of Total Respo	nses
243	19	2
92% 264 respondents	7%	1%
221	38	5
84% 264 respondents	14%	2%

D. Governance and Leadership

Section score: 2.59 Network average: 2.68

3 2	1
-----	---

I'm Not Sure

I Don't Agree

I Agree

Number of Responses		
Percenta	age of Total Respo	onses
164	73	23
63% 260 respondents	28%	9%
102	138	20
39% 260 respondents	53%	8%
241	16	3
93% 260 respondents	6%	1%

1. In my school I am treated fairly.

2. In my school students treat adults with respect.

3. In my school my teachers want me to do my best work.

E. Teaching and Assessing for Learning

Section score: 2.76 Network average: 2.78	3	2	1
	Nur	mber of Response	S
	Percent	age of Total Respo	onses
	228	25	5
1. My teachers help me learn things I will need in the future.	88% 258 respondents	10%	2%
	228	26	4
2. My teachers use different activities to help me learn.	88% 258 respondents	10%	2%
	175	68	15
3. My teachers listen to me.	68% 258 respondents	26%	6%
	227	25	6
I. My teachers tell me how I should behave and do my work.	88% 258 respondents	10%	2%
	167	61	30
5. My teachers ask my family to come to school activities.	65% 258 respondents	24%	12%
	197	53	8
6. My teachers always help me when I need them.	76% 258 respondents	21%	3%
7. My teachers tell my family how I am doing in school.	214	36	8

I Agree

I'm Not Sure

I Don't Agree

	83% 258 respondents	14%	3%
	226	18	14
8. My teachers care about students.	88%	7%	5%
	258 respondents		

F. Resources and Support Systems

I Agree

I'm Not Sure

I Don't Agree

Section score: 2.77 Network average: 2.82

3

2

1

	Nun	nber of Responses	3
	Percentage of Total Responses		nses
	157	88	13
. My school is safe and clean.	61% 258 respondents	34%	5%
	215	35	8
2. My school has many places where I can learn, such as the library.	83% 258 respondents	14%	3%
	247	9	2
My school has computers to help me learn.	96%	3%	1%
	258 respondents		
4. My school wants children in our school to help each other even if we are	212	33	13
ot friends.	82% 258 respondents	13%	5%

G. Using Results for Continuous Improvement

Section score: 2.66 Network average: 2.66

1.	My principal	and teachers	ask me what I	think about school.
----	--------------	--------------	---------------	---------------------

- 2. My principal and teachers tell children when they do a good job.
- 3. My principal and teachers help me to be ready for the next grade.

J		3
3	2	1
	_	-
Nu	mber of Response	S
Percen	tage of Total Respo	onses
110	78	69
43%	30%	27%
257 respondents		
226	24	7
88%	9%	3%
257 respondents		
248	7	2
96%	3%	1%
257 respondents		

I'm Not Sure

I Don't Agree

I Agree

H. Open-Ended Questions

- 1. What do you like the most about your school?
- 2. What is one thing you don't like about your school?
- 3. What is one idea that would make your school a better place?