Staff Survey_021119

run on 05/01/2019







_	_	
1/		

1 survey(s) 65 response(s)

Report Filters

Ethnicity: N/A Tag: N/A School: N/A

Gender: Role: N/A N/A

Experience: N/A Race:

N/A





1 survey(s) 65 response(s)



AdvancED Certified Content

Report Summary

Overall Score: 4.47

Network Average: 4.08



By Survey Section



Purpose and Direction: 4.54

Network Average: 4.22

Governance and Leadership: 4.58 Network Average: 4.12

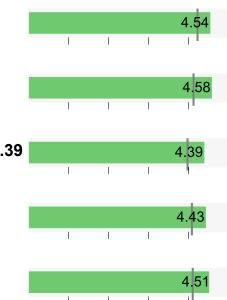
Teaching and Assessing for Learning: 4.39 Network Average: 3.97

Resources and Support Systems: 4.43

Network Average: 4.08

Using Results for Continuous Improvement: 4.51

Network Average: 4.1



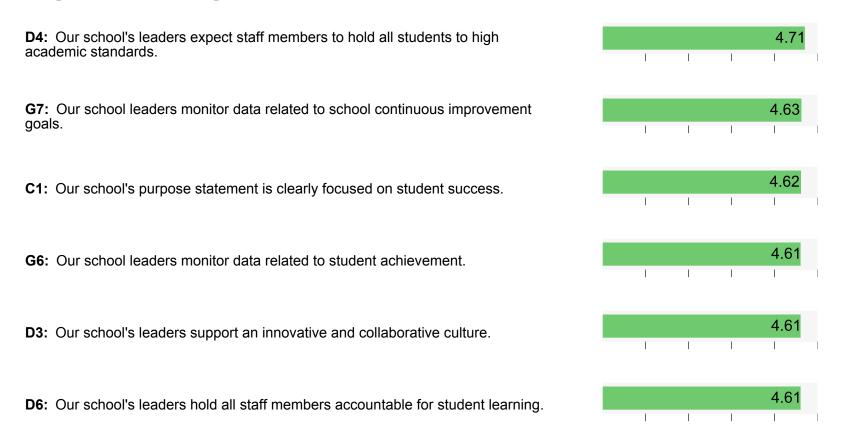


1 survey(s) 65 response(s)



AdvancED Certified Content

Highest Scoring Items







1 survey(s) 65 response(s)



AdvancED Certified Content

Lowest Scoring Items

E3: All teachers in our school regularly use instructional strategies that require student collaboration, self-reflection, and development of critical thinking skills.



E2: All teachers in our school personalize instructional strategies and interventions to address individual learning needs of students.



E8: All teachers in our school use consistent common grading and reporting policies across grade levels and courses based on clearly defined criteria.



F3: Our school provides sufficient material resources to meet student needs.



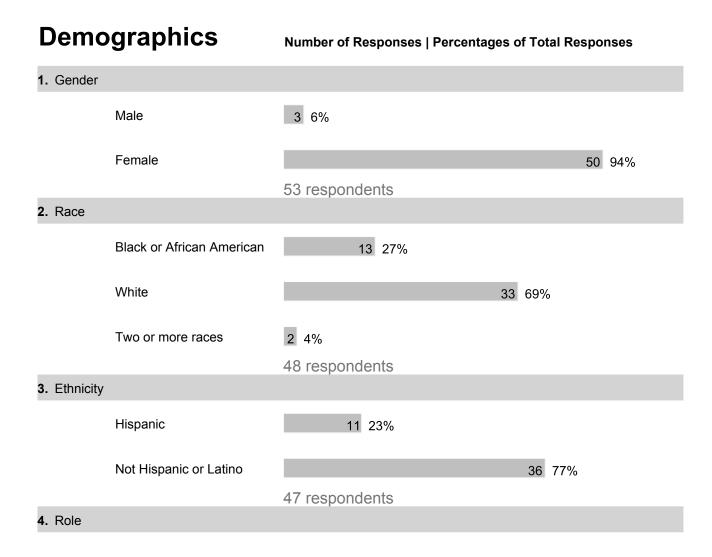
G4: Our school ensures all staff members are trained in the evaluation, interpretation, and use of data.

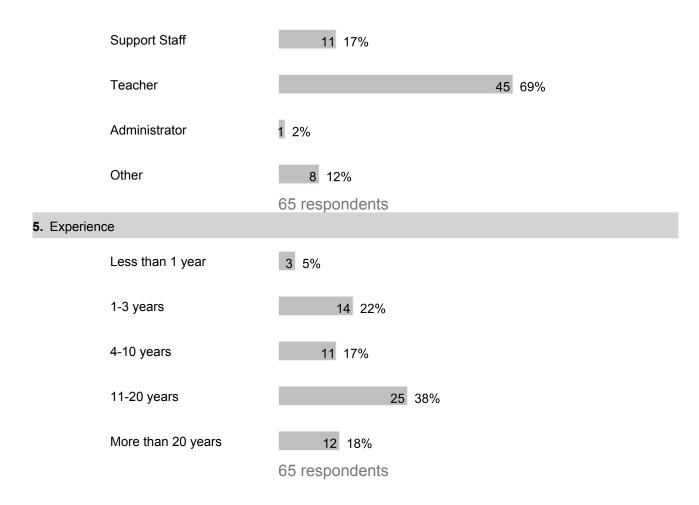




1 survey(s) 65 response(s)











AdvancED Certified Content

C. Purpose and Direction

Strongly Neutral Disagree Strongly Agree Not Section score: 4.54 Network average: 4.22 **Agree** Disagree **Applicable** 5 4 3 2 1 **Number of Responses Percentage of Total Responses** 17 3 0 41 0 0 1. Our school's purpose statement is clearly focused on student success. 67% 28% 5% 0% 0% 0% 61 respondents 37 19 0 **2.** Our school's purpose statement is formally reviewed and revised with involvement from stakeholders. 61% 31% 8% 0% 0% 0% 61 respondents 18 0 39 4 0 3. Our school's purpose statement is based on shared values and beliefs that guide decision-making. 64% 30% 7% 0% 0% 0% 61 respondents 4. Our school's purpose statement is supported by the 20 6 0 0 0 35 policies and practices adopted by the school board or 57% 33% 10% 0% 0% 0% governing body. 61 respondents

5. Our school has a continuous improvement process based on data, goals, actions, and measures for growth.

39	15	7	0	0	0
64%	25%	11%	0%	0%	0%
61 respondents					

D. Governance and Leadership Section score: 4.58 Network average: 4.12	Strongly Agree	Agree	Neutral	Disagree	Strongly Disagree	Not Applicable
	5	4	3	2	1	
			Number	of Respons	ses	
		Pe		of Total Res		
	36	•	20	4 0	0	0
1. Our school's governing body or school board complies with all policies, procedures, laws, and regulations.	60%			7% 0%		0%
	60 respondents					
2. Our school's governing body or school board maintains a		2	21	4 0	0	0
distinction between its roles and responsibilities and those of school leadership.	58% 60 respondents		5%	7% 0%	% 0%	0%
3. Our school's leaders support an innovative and	40	,	17	3 0	0	0
collaborative culture.	67% 60 respondents		8%	5% 0%	0 %	0%
4. Our school's leaders expect staff members to hold all	44	,	15	1 0	0	0
students to high academic standards.	73% 60 respondents		5%	2% 0%	0 %	0%
5. Our school's leaders hold themselves accountable for	40	,	15	3 2	0	0
student learning.	67% 60 respondents		5%	5% 3%	% 0%	0%
6. Our school's leaders hold all staff members accountable	40	,	16	3 1	0	0
for student learning.	67% 60 respondents		7%	5% 2%	% 0%	0%
Our school's leaders regularly evaluate staff members on criteria designed to improve teaching and learning.	39	,	17	2 2	. 0	0

8. Our school's leaders ensure all staff members use supervisory feedback to improve student learning.

- **9.** Our school's leaders engage effectively with all stakeholders about the school's purpose and direction.
- **10.** Our school's leaders provide opportunities for stakeholders to be involved in the school.

65% 60 respondents	28%	3%	3%	0%	0%
37	18	5	0	0	0
62% 60 respondents	30%	8%	0%	0%	0%
38	19	2	1	0	0
63% 60 respondents	32%	3%	2%	0%	0%
38	19	3	0	0	0
63% 60 respondents	32%	5%	0%	0%	0%

E. Teaching and Assessing for Learning	Strongly Agree	Agree	Neutral	Disagre		rongly sagree	Not Applicable
Section score: 4.39 Network average: 3.97	5	4	3	2		1	
			Number	of Respo	nses		
		Pe	rcentage o	of Total R	espon	ses	
1. All teachers in our school monitor and adjust curriculum,	27	2	26	5	1	0	0
instruction, and assessment based on data from student assessments and examination of professional practice.	46% 59 respondents		1%	8%	2%	0%	0%
2. All teachers in our school personalize instructional strategies and interventions to address individual learning needs of students.	27	2	.3	6	3	0	0
	46% 59 respondents		9% 1	10%	5%	0%	0%
3. All teachers in our school regularly use instructional	25	2	26	4	3	0	1
strategies that require student collaboration, self-reflection, and development of critical thinking skills.	42% 59 respondents		1%	7%	5%	0%	2%
4. All teachers in our school use a variety of technologies as	28	2	26	3	2	0	0
instructional resources.	47% 59 respondents		1%	5%	3%	0%	0%
5. All teachers in our school use a process to inform	26	2	26	7	0	0	0
students of their learning expectations and standards of performance.	44% 59 respondents		1% 1	12%	0%	0%	0%
6. All teachers in our school provide students with specific	28	2	23	8	0	0	0
and timely feedback about their learning.	47%	39	9% 1	14%	0%	0%	0%

59 respondents

7. All teachers in our school use multiple types of	30	21	6	2	0	0
assessments to modify instruction and to revise the curriculum.	51%	36%	10%	3%	0%	0%
Curriculum.	59 respondents					
8. All teachers in our school use consistent common	27	26	4	2	0	0
grading and reporting policies across grade levels and courses based on clearly defined criteria.	46%	44%	7%	3%	0%	0%
·	59 respondents					
9. All teachers in our school participate in collaborative	34	22	2	1	0	0
learning communities that meet both informally and formally across grade levels and content areas.	58%	37%	3%	2%	0%	0%
and the ground service and a contract and an a	59 respondents					
10. All teachers in our school have been trained to implement a formal process that promotes discussion about	. 28	24	5	1	0	1
student learning (e.g., action research, examination of	47%	41%	8%	2%	0%	2%
student work, reflection, study teams, and peer coaching).	59 respondents					
11. In our school, challenging curriculum and learning experiences provide equity for all students in the development of learning, thinking, and life skills.	28	25	4	2	0	0
	47%	42%	7%	3%	0%	0%
	59 respondents					
12. In our school, related learning support services are	33	22	4	0	0	0
provided for all students based on their needs.	56%	37%	7%	0%	0%	0%
	59 respondents					
13. In our school, a formal structure exists so that each	29	25	5	0	0	0
student is well known by at least one adult advocate in the school who supports that student's educational experience.	49%	42%	8%	0%	0%	0%
	59 respondents					
14. In our school, all staff members use student data to	31	24	4	0	0	0
address the unique learning needs of all students.	53%	41%	7%	0%	0%	0%
	59 respondents					
15. In our school, staff members provide peer coaching to	31	23	5	0	0	0
teachers.	53%	39%	8%	0%	0%	0%
	59 respondents					
16. In our school, a formal process is in place to support new staff members in their professional practice.	32	21	5	1	0	0

	54% 59 respondents	36%	8%	2%	0%	0%
17. In our school, all staff members participate in continuous professional learning based on identified needs of the school.	35	21	2	1	0	0
	59% 59 respondents	36%	3%	2%	0%	0%
18. In our school, a professional learning program is designed to build capacity among all professional and support staff members.	30	25	2	2	0	0
	51% 59 respondents	42%	3%	3%	0%	0%
19. In our school, all school personnel regularly engage	32	22	5	0	0	0
families in their children's learning progress.	54% 59 respondents	37%	8%	0%	0%	0%
20. In our school, all stakeholders are informed of policies,	32	24	3	0	0	0
processes, and procedures related to grading and reporting	54% 59 respondents	41%	5%	0%	0%	0%

F. Resources and Support Systems	Strongly Agree	Agree	Neutral	Disagree	Strongly Disagree	Not Applicable
Section score: 4.43 Network average: 4.08	5	4	3	2	1	
			Number	of Respons	es	
		Pe	rcentage o	of Total Res	ponses	
1. Our school provides qualified staff members to support student learning.	34	2	20	5 0	0	0
	58% 59 respondents	_	4%	8% 0%	0 %	0%
2. Our school provides instructional time and resources to support our school's goals and priorities.	34	2	20	2 3	0	0
	58% 59 respondents		4%	3% 5%	% 0%	0%
3. Our school provides sufficient material resources to meet	29	2	24	3 2	1	0
student needs.	49% 59 respondents		1%	5% 3%	/ 2%	0%
	31	2	23	2 2	1	0
4. Our school provides protected instructional time.	53% 59 respondents		9%	3% 3%	2 %	0%
5. Our school provides a variety of information resources to	34	•	19	4 1	1	0
support student learning.	58% 59 respondents		2%	7% 2%	2 %	0%
6. Our school provides a plan for the acquisition and	31	2	20	6	l 1	0
support of technology to support student learning.	53%	34	1 % 1	10% 29	% 2%	0%

59 respondents

7. Our school provides a plan for the acquisition and	30	23	4	2	0	0
support of technology to support the school's operational	51%	39%	7%	3%	0%	0%
needs.	59 respondents					
8. Our school provides high quality student support services	33	17	7	1	0	1
(e.g., counseling, referrals, educational, and career planning).	56%	29%	12%	2%	0%	2%
	59 respondents					
9. Our school provides opportunities for students to	38	16	5	0	0	0
participate in activities that interest them.	64%	27%	8%	0%	0%	0%
	59 respondents					
10. Our school maintains facilities that support student	31	26	2	0	0	0
learning.	53%	44%	3%	0%	0%	0%
	59 respondents					
11. Our school maintains facilities that contribute to a safe	35	21	2	1	0	0
environment.	59%	36%	3%	2%	0%	0%
	59 respondents					

G. Using Results for Continuous Improvement

Section score: 4.51 Network average: 4.1

Strongly Agree	Agree	Neutral	Disagree	Strongly Disagree	Not Applicable
5	4	3	2	1	

C	5	4	3	2	1				
		Number of Responses							
	Percentage of Total Responses								
Our school uses multiple assessment measures to	35	18	4	0	1	0			
determine student learning and school performance.	60% 58 respondents	31%	7%	0%	2%	0%			
2. Our school employs consistent assessment measures	34	18	5	1	0	0			
across classrooms and courses.	59% 58 respondents	31%	9%	2%	0%	0%			
3. Our school has a systematic process for collecting, analyzing, and using data.	33	21	4	0	0	0			
	57% 58 respondents	36%	7%	0%	0%	0%			
4. Our school ensures all staff members are trained in the	30	19	6	3	0	0			
evaluation, interpretation, and use of data.	52% 58 respondents	33%	10%	5%	0%	0%			
5. Our school uses data to monitor student readiness and	35	22	1	0	0	0			
success at the next level.	60% 58 respondents	38%	2%	0%	0%	0%			
6. Our school leaders monitor data related to student	37	19	2	0	0	0			
achievement.	64% 58 respondents	33%	3%	0%	0%	0%			
7. Our school leaders monitor data related to school continuous improvement goals.	39	16	3	0	0	0			

67% 28% 5% 0% 0% 0% 58 respondents

H. Open-Ended Questions

- 1. What do you like best about our school?
- 2. What do you like least about our school?
- 3. What is one suggestion you would like to offer to improve our school?