run on 04/18/2019







surveys BCPS Student Survey (Elementary 3-5) 2018

run on 04/18/2019

_	_		
		7	
		n)
- (7	
- /	ñ		

Student Survey (Elementary) for Schools

1 survey(s) 360 response(s)

Report Filters

School: Race: N/A N/A

Grade: N/A

Gender: N/A

Ethnicity: N/A

Tag: N/A



run on 04/18/2019



Student Survey (Elementary) for Schools

1 survey(s) 360 response(s)



AdvancED Certified Content

Report Summary

Overall Score: 2.68

Network Average: 2.77



By Survey Section



Purpose and Direction: 2.88 Network Average: 2.9

Governance and Leadership: 2.54 Network Average: 2.68

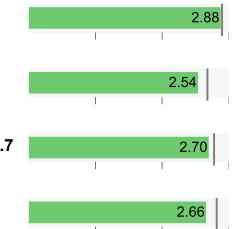
Teaching and Assessing for Learning: 2.7 Network Average: 2.78

Resources and Support Systems: 2.66

Network Average: 2.82

Using Results for Continuous Improvement: 2.64

Network Average: 2.66







run on 04/18/2019



Student Survey (Elementary) for Schools

C1: In my school my principal and teachers want every student to learn.

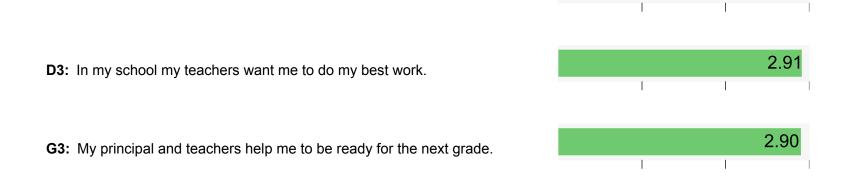
1 survey(s) 360 response(s)

2.92

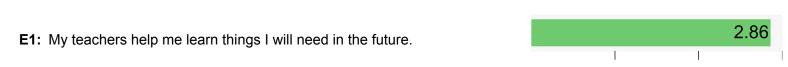


AdvancED Certified Content

Highest Scoring Items







run on 04/18/2019



Student Survey (Elementary) for Schools

1 survey(s) 360 response(s)



AdvancED Certified Content

Lowest Scoring Items



D1: In my school I am treated fairly.

2.45



run on 04/18/2019

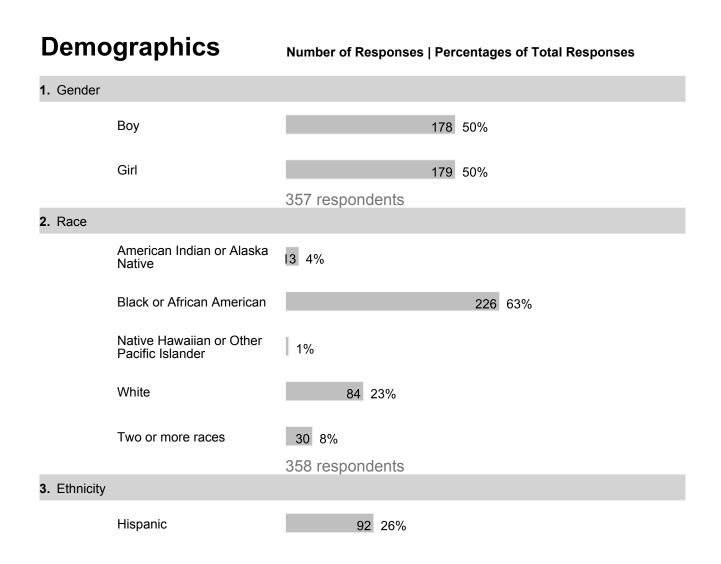


Student Survey (Elementary) for Schools

1 survey(s) 360 response(s)



AdvancED Certified Content



Not Hispanic or Latino

356 respondents

4. Grade

3rd grade

4th grade

103 29%

5th grade

108 30%

359 respondents



BCPS Student Survey (Elementary 3-5) 2018 run on 04/18/2019

Student Survey (Elementary) for Schools

1 survey(s) 360 response(s)



AdvancED Certified Content

C. Purpose and Direction	I A awa a	Um Not Cure	I Davilla Auros	
Section score: 2.88 Network average: 2.9	l Agree	I'm Not Sure	I Don't Agree	
	3	2	1	
	ı	Number of Respons	es	
	Percentage of Total Responses		oonses	
In my school my principal and teachers want every student to learn.	332 93%	19 5%	5 1%	

2. In my school I am learning new things that will help me.

Percentage of Total Responses				
332	19	5		
93% 356 respondents	5%	1%		
306	45	5		
86% 356 respondents	13%	1%		

D. Governance and Leadership

Section score: 2.54 Network average: 2.68

3	2	

I'm Not Sure

I Don't Agree

I Agree

Number of Responses Percentage of Total Responses				
58% 355 respondents	30%	12%		
150	148	57		
42% 355 respondents	42%	16%		
330	17	8		
93% 355 respondents	5%	2%		

1. In my school I am treated fairly.

2. In my school students treat adults with respect.

3. In my school my teachers want me to do my best work.

E. Teaching and Assessing for Learning

Section score: 2.7 Network average: 2.78	3	2	1
	Nun	nber of Responses	5
	Percenta	Percentage of Total Responses	
	306	37	6
My teachers help me learn things I will need in the future.	88% 349 respondents	11%	2%
	304	38	7
2. My teachers use different activities to help me learn.	87% 349 respondents	11%	2%
	209	105	35
3. My teachers listen to me.	60% 349 respondents	30%	10%
	308	30	11
4. My teachers tell me how I should behave and do my work.	88% 349 respondents	9%	3%
	207	83	59
5. My teachers ask my family to come to school activities.	59% 349 respondents	24%	17%
	253	79	17
6. My teachers always help me when I need them.	72% 349 respondents	23%	5%
7. My teachers tell my family how I am doing in school.	280	46	23

I Agree

I'm Not Sure

I Don't Agree

	80% 349 respondents	13%	7%
8. My teachers care about students.	273	62	14
	78% 349 respondents	18%	4%

F. Resources and Support Systems

I Agree

I'm Not Sure

I Don't Agree

Section score: 2.66 Network average: 2.82

3

2

1

	Number of Responses Percentage of Total Responses		
			onses
	153	142	52
1. My school is safe and clean.	44% 347 respondents	41%	15%
	303	35	9
2. My school has many places where I can learn, such as the library.	87% 347 respondents	10%	3%
	311	24	12
My school has computers to help me learn.	90% 347 respondents	7%	3%
 My school wants children in our school to help each other even if we are 	257	61	29
oot friends.	74% 347 respondents	18%	8%

G. Using Results for Continuous Improvement

Section score: 2.64 Network average: 2.66

1.	My principal	and teachers	ask me what I	think about school.
----	--------------	--------------	---------------	---------------------

- 2. My principal and teachers tell children when they do a good job.
- 3. My principal and teachers help me to be ready for the next grade.

IAgiee	Till Not Sule	i boli t Agree
3	2	1
1	Number of Respons	es
Perce	entage of Total Resp	oonses
165	99	81
48% 345 respondents	29%	23%
283	44	18
82% 345 respondents	13%	5%
318	21	6
92%	6%	2%

I'm Not Sure

I Don't Agree

I Agree

345 respondents

H. Open-Ended Questions

- 1. What do you like the most about your school?
- 2. What is one thing you don't like about your school?
- 3. What is one idea that would make your school a better place?