BCPS Parent Survey 2018

run on 11/16/2018







_	_
W.	
-	-

Parent Survey for Schools

1 survey(s) 215 response(s)

Report Filters

School: Race: Grade: N/A N/A

Gender: Ethnicity: Tag: N/A N/A N/A

run on 11/16/2018



Parent Survey for Schools

1 survey(s) 215 response(s)



AdvancED Certified Content

Report Summary

Overall Score: 3.98

Network Average: 4.02



By Survey Section

Section Score | Network Average



Network Average: 4.06



Governance and Leadership: 3.96

Network Average: 3.96



Teaching and Assessing for Learning: 3.93

Network Average: 3.98



Resources and Support Systems: 3.98

Network Average: 4.05



Using Results for Continuous

Improvement: 3.96

Network Average: 4.01



BCPS Parent Survey 2018

run on 11/16/2018



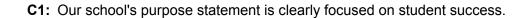
Parent Survey for Schools


1 survey(s) 215 response(s)

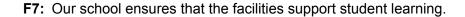



AdvancED Certified Content

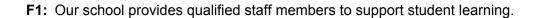
Highest Scoring Items













E13: My child has up-to-date computers and other technology to learn.



G1: Our school ensures that all staff members monitor and report the achievement of school goals.



BCPS Parent Survey 2018

run on 11/16/2018



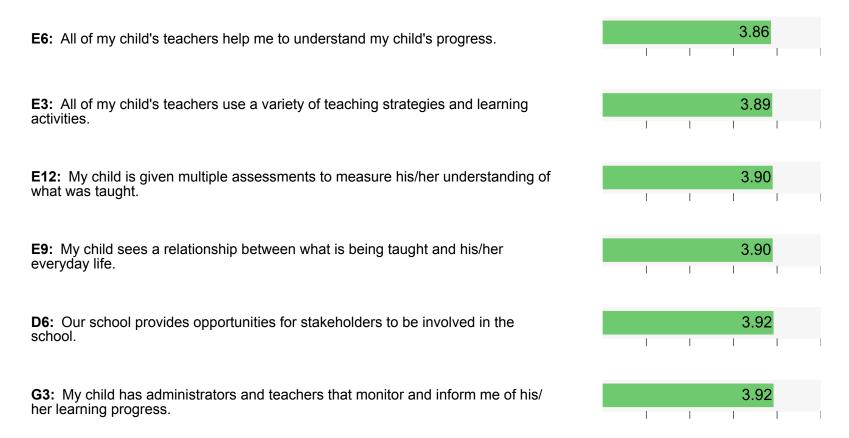
Parent Survey for Schools

1 survey(s) 215 response(s)



AdvancED Certified Content

Lowest Scoring Items





Rarent Survey for Schools

1 survey(s) 215 response(s)



AdvancED Certified Content

Demo	graphics	Number of Responses Percentages of Total Re	esponses
1. Gender			
	Male	7 3%	
	Female		208 97%
		215 respondents	
2. Race			
	Asian	0%	
	Black or African American		213 99%
	White	0%	
		215 respondents	
3. Ethnicity			
	Not Hispanic or Latino		214 100%
		214 respondents	
4. Grade			
	6th grade	70 33%	

7th grade 97 45%

8th grade 46 21%

9th grade 0%

11th grade 0%

215 respondents



BCPS Parent Survey 2018 run on 11/16/2018



Rarent Survey for Schools

1 survey(s) 215 response(s)



AdvancED Certified Content

C. Purpose and Direction

Section score: 4.03 Network average: 4.06	Strongly Agree	Agree	Neutral	Disagree	Strongly Disagree	Not Applicable
	5	4	3	2	1	
			Number	of Respons	es	
Percentage of Total Responses						
Our school's purpose statement is clearly focused on	31	1	74	7 2	0	0
Our school's purpose statement is clearly focused on student success.	14% 214 responden		1%	3% 1%	6 0%	0%
2. Our school's purpose statement is formally reviewed and	17	1	83	12 2	0	0
revised with involvement from parents.	8% 214 responden		6%	6% 1%	0 %	0%
3. Our school has established goals and a plan for	19	1	76	16 3	0	0
improving student learning.	9% 214 responden		2%	7% 1%	0 %	0%

D. Governance and Leadership Section score: 3.96 Network average: 3.96	Strongly Agree	Agree	Neutral	Disagree	Strongly Disagree	Not Applicable		
	5	4	3	2	1			
			Number	of Respons	ses			
		Pe	rcentage (of Total Res	onses			
Our school's governing body operates responsibly and	19	1	79	13 3	0	0		
functions effectively.	9% 214 responder	_	4%	6% 19	% 0%	0%		
2. Our school's governing body does not interfere with the	7	1	89	16 2	0	0		
2. Our school's governing body does not interfere with the operation or leadership of our school.	3% 214 responder		8%	7% 19	% 0%	0%		
3. Our school has high expectations for students in all	12	1	82	19 1	0	0		
classes.	6% 214 responder	_	5%	9% 0°	% 0%	0%		
4. Our school shares responsibility for student learning with	18	1	79	15 1	0	1		
its stakeholders.	8% 214 responder		4%	7% 0°	% 0%	0%		
5. Our school communicates effectively about the school's	9	1	92	10 3	0	0		
goals and activities.	4% 214 responder	_	0%	5% 19	% 0%	0%		
6. Our school provides opportunities for stakeholders to be	9	1	80	22	2 0	Not Applicable 1 nses 0 0 0 0% 0% 0 0 0 0% 0% 0 0 0 0% 0% 0 0 0 0% 0 0 0 0% 0 0 0 0% 0 0 0 0% 0 0 0 0%		
involved in the school.	4% 214 responder		1%	10% 1	% 0%	0%		

E. Teaching and Assessing for Learning	Strongly Agree	Agree	Neutral	Disagree	Strongly Disagree	Not Applicable
Section score: 3.93 Network average: 3.98	5	4	3	2	1	
			Number	of Respor	ises	
		Pe	rcentage	of Total Re	sponses	
All of my child's teachers provide an equitable curriculum	21	1	71	17	4 1	0
that meets his/her learning needs.	10% 214 responder		0%	8%	2% 0%	0%
2. All of my child's teachers give work that challenges my	11	1	83	18	2 0	0
child.	5% 214 responder		6%	8%	1% 0%	0%
3. All of my child's teachers use a variety of teaching	11	1	70	28	5 0	0
strategies and learning activities.	5% 214 responder		9%	13%	2% 0%	0%
4. All of my child's teachers meet his/her learning needs by	21	1	69	18	5 1	0
individualizing instruction.	10% 214 responder		9%	8%	2% 0%	0%
5. All of my child's teachers work as a team to help my child	11	1	82	14	5 2	0
learn.	5% 214 responder		5%	7%	2% 1%	0%
6. All of my child's teachers help me to understand my	8	1	70	30	5 1	0
child's progress.	4% 214 responder		9%	14%	2% 0%	0%
7. All of my child's teachers keep me informed regularly of how my child is being graded.	21	1	70	14	7 2	0

	10% 214 respondents	79%	7%	3%	1%	0%
8. All of my child's teachers report on my child's progress in	8	184	17	4	1	0
easy to understand language.	4% 214 respondents	86%	8%	2%	0%	0%
9. My child sees a relationship between what is being	12	169	31	1	1	0
taught and his/her everyday life.	6% 214 respondents	79%	14%	0%	0%	0%
10. My child knows the expectations for learning in all	22	173	18	1	0	0
classes.	10% 214 respondents	81%	8%	0%	0%	0%
	11	185	15	3	0	0
11. My child has at least one adult advocate in the school.	5% 214 respondents	86%	7%	1%	0%	0%
12. My child is given multiple assessments to measure his/	9	174	30	1	0	0
her understanding of what was taught.	4% 214 respondents	81%	14%	0%	0%	0%
13. My child has up-to-date computers and other	22	174	15	2	0	1
technology to learn.	10% 214 respondents	81%	7%	1%	0%	0%
14. My child has access to support services based on his/	10	182	18	4	0	0
her identified needs.	5% 214 respondents	85%	8%	2%	0%	0%

F. Resources	and	Support
Systems		

Strongly Agree	Agree	Neutral	Disagree	Strongly Disagree	Not Applicable
5	4	3	2	1	

Section score: 3.98 Network average: 4.05	5	4	3	2	1			
	Number of Responses							
		Perc	entage of	Total Respo	nses			
Our school provides qualified staff members to support	27	173	10	1	3	0		
student learning.	13% 214 respondents	81%	5%	0%	1%	0%		
2. Our school provides an adequate supply of learning	14	182	17	1	0	0		
resources that are current and in good condition.	7% 214 respondents	85%	8%	0%	0%	0%		
3. Our school provides a safe learning environment.	15	174	21	3	1	0		
	7% 214 respondents	81%	10%	4 1%	0%	0%		
4. Our school provides students with access to a variety of	26	169	16	2	1	0		
information resources to support their learning.	12% 214 respondents	79%	7%	1%	0%	0%		
5. Our school provides excellent support services (e.g.,	15	181	13	4	1	0		
counseling, and/or career planning).	7% 214 respondents	85%	6%	2%	0%	0%		
6. Our school provides opportunities for students to	14	173	23	4	0	0		
participate in activities that interest them.	7% 214 respondents	81%	11%	/ ₀ 2%	0%	0%		
7. Our school ensures that the facilities support student learning.	27	175	9	3	0	0		

	13% 214 respondents	82%	4%	1%	0%	0%
8. Our school ensures the effective use of financial resources.	14	179	17	3	0	1
	7% 214 respondents	84%	8%	1%	0%	0%
9. Our school ensures that instructional time is protected	16	172	23	3	0	0
and interruptions are minimized.	7% 214 respondents	80%	11%	1%	0%	0%

G. Using Results for Continuous Improvement

Section score: 3.96 Network average: 4.01

Strongly Agree	Agree	Neutral	Disagree	Strongly Disagree	Not Applicable
5	4	3	2	1	

	Number of Responses							
	Percentage of Total Responses							
Our school ensures that all staff members monitor and	22	176	10	4	1	1		
report the achievement of school goals.	10% 214 respondents	82%	5%	2%	0%	0%		
2. My child is prepared for success in the next school year.	10	191	11	1	0	1		
	5% 214 respondents	89%	5%	0%	0%	0%		
3. My child has administrators and teachers that monitor	11	178	18	4	2	1		
and inform me of his/her learning progress.	5% 214 respondents	83%	8%	2%	1%	0%		

H. Open-Ended Questions

- 1. What do you like best about our school?
- 2. What do you like least about our school?
- 3. What is one suggestion you would like to offer to improve our school?