run on 10/12/2018







Staff Survey for Schools

1 survey(s) 55 response(s)

Report Filters

Ethnicity: N/A **Tag:** N/A School: N/A

Gender: Role: N/A N/A

Experience: N/A Race:

N/A

run on 10/12/2018



Staff Survey for Schools

1 survey(s) 55 response(s)



AdvancED Certified Content

Report Summary

Overall Score: 3.91

Network Average: 4.08



By Survey Section



Purpose and Direction: 3.99

Network Average: 4.22



Governance and Leadership: 4.05

Network Average: 4.12



Teaching and Assessing for Learning: 3.86

Network Average: 3.97



Resources and Support Systems: 3.76

Network Average: 4.08



Using Results for Continuous

Improvement: 3.89

Network Average: 4.1





run on 10/12/2018



Staff Survey for Schools


1 survey(s) 55 response(s)



AdvancED Certified Content

Highest Scoring Items

D4: Our school's leaders expect staff members to hold all students to high academic standards.



D1: Our school's governing body or school board complies with all policies, procedures, laws, and regulations.



E1: All teachers in our school monitor and adjust curriculum, instruction, and assessment based on data from student assessments and examination of professional practice.



C1: Our school's purpose statement is clearly focused on student success.



D10: Our school's leaders provide opportunities for stakeholders to be involved in the school.





run on 10/12/2018



Staff Survey for Schools


1 survey(s) 55 response(s)




AdvancED Certified Content

Lowest Scoring Items


F3: Our school provides sufficient material resources to meet student needs.




F8: Our school provides high quality student support services (e.g., counseling, referrals, educational, and career planning).



E12: In our school, related learning support services are provided for all students based on their needs.



G4: Our school ensures all staff members are trained in the evaluation, interpretation, and use of data.



F7: Our school provides a plan for the acquisition and support of technology to support the school's operational needs.

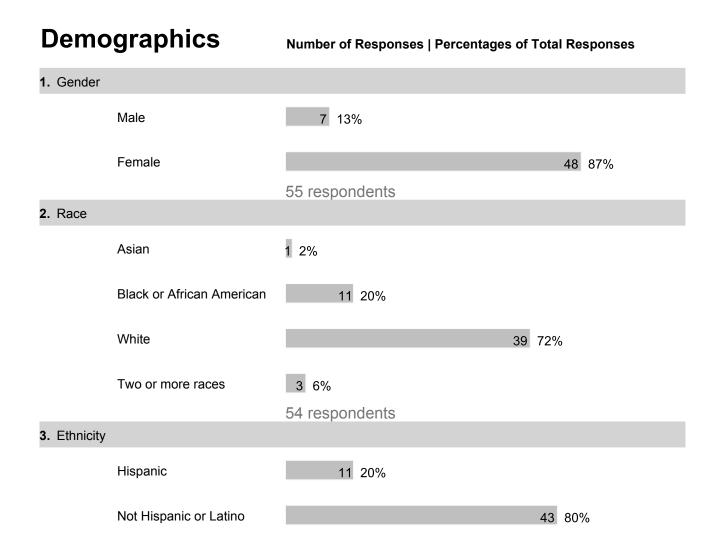


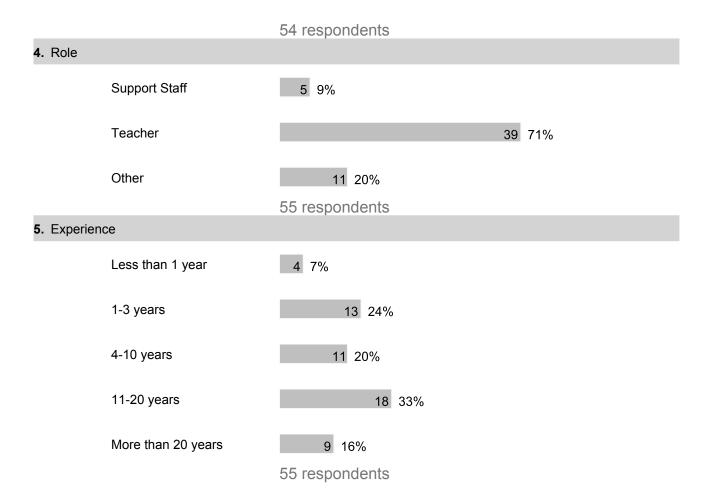


Staff Survey for Schools

1 survey(s) 55 response(s)







Surveys BCPS Staff Survey 2018 run on 10/12/2018



Staff Survey for Schools

1 survey(s) 55 response(s)



AdvancED Certified Content

C. Purpose and Direction

Section score: 3.99 Network average: 4.22	Strongly Agree	Agree	Neutral	Disagree	Strongly Disagree	Not Applicable
	5	4	3	2	1	
			Number	of Respons	es	
		Pe	rcentage o	of Total Res	ponses	
Our school's purpose statement is clearly focused on	16	2	29	7) 1	1
student success.	30% 54 respondent		1% 1	3% 09	% 2%	2%
2. Our school's purpose statement is formally reviewed and	10	2	29	8 4	4 0	3
revised with involvement from stakeholders.	19% 54 respondent		1% 1	5% 79	% 0%	6%
3. Our school's purpose statement is based on shared	10	2	29	13 1	0	1
values and beliefs that guide decision-making.	19% 54 respondent		1% 2	24% 29	% 0%	2%
4. Our school's purpose statement is supported by the	11	3	80	11 1	0	1
policies and practices adopted by the school board or governing body.	20% 54 respondent		6% 2	20% 29	% 0%	2%

5. Our school has a continuous improvement process based on data, goals, actions, and measures for growth.

14	31	8	1	0	0
26%	57%	15%	2%	0%	0%
54 respondents					

D. Governance and Leadership Section score: 4.05 Network average: 4.12	Strongly Agree	Agree	Neutral	Disagree	Strongly Disagree	Not Applicable
	5	4	3	2	1	
			Number	of Respons	ses	
		Pe		of Total Res		
	22	2	3	9	0 0	0
 Our school's governing body or school board complies with all policies, procedures, laws, and regulations. 	41% 54 respondents	43			% 0%	0%
2. Our school's governing body or school board maintains a	15	2	8	11	0 0	0
distinction between its roles and responsibilities and those of school leadership.	28% 54 respondents		2% 2	20% 0	% 0%	0%
3. Our school's leaders support an innovative and	16	2	7	9	2 0	0
collaborative culture.	30% 54 respondents)%	17% 4	% 0%	0%
4. Our school's leaders expect staff members to hold all	24	2	2	7	1 0	0
students to high academic standards.	44% 54 respondents		%	13% 2	% 0%	0%
5. Our school's leaders hold themselves accountable for	17	2	1	11	3 2	0
student learning.	31% 54 respondents)% 2	20% 6	% 4%	0%
6. Our school's leaders hold all staff members accountable	16	2	8	6	3 1	0
for student learning.	30% 54 respondents		2%	11% 6	% 2%	0%
Our school's leaders regularly evaluate staff members on criteria designed to improve teaching and learning.	15	2	9	7	2 0	1

	28% 54 respondents	54%	13%	4%	0%	2%
8. Our school's leaders ensure all staff members use	12	28	12	1	0	1
supervisory feedback to improve student learning.	22% 54 respondents	52%	22%	2%	0%	2%
9. Our school's leaders engage effectively with all	11	27	11	5	0	0
stakeholders about the school's purpose and direction.	20% 54 respondents	50%	20%	9%	0%	0%
10. Our school's leaders provide opportunities for	16	28	9	1	0	0
stakeholders to be involved in the school.	30% 54 respondents	52%	17%	2%	0%	0%

E. Teaching and Assessing for Learning Section score: 3.86 Network average: 3.97	Strongly Agree 5	Agree 4	Neutral 3	Disagree 2	Strongly Disagree	Not Applicable
	5	4		2	<u>'</u>	
			Number	of Respons	ses	
		Pe	rcentage o	of Total Res	ponses	
1. All teachers in our school monitor and adjust curriculum,	19	2	23	11	1 0	0
instruction, and assessment based on data from student assessments and examination of professional practice.	35% 54 respondents		3% 2	20% 2	% 0%	0%
2. All teachers in our school personalize instructional	13	2	26	11	3 0	1
strategies and interventions to address individual learning needs of students.	24% 54 respondents		3% 2	20% 6	% 0%	2%
3. All teachers in our school regularly use instructional	14	2	25	12	2 0	1
strategies that require student collaboration, self-reflection, and development of critical thinking skills.	26% 54 respondents		5% 2	22% 4	% 0%	2%
4. All teachers in our school use a variety of technologies as	12	2	27	11	1 2	1
instructional resources.	22% 54 respondents)% 2	20% 2	% 4%	2%
5. All teachers in our school use a process to inform	13	2	29	11	0 0	1
students of their learning expectations and standards of performance.	24% 54 respondents		1% 2	20% 0	% 0%	2%
6. All teachers in our school provide students with specific	10	2	28	14	1 0	1
and timely feedback about their learning.	19%	52	2% 2	26% 2	% 0%	2%

54 respondents

7. All teachers in our school use multiple types of	12	28	12	0	1	1
assessments to modify instruction and to revise the curriculum.	22% 54 respondents	52%	22%	0%	2%	2%
8. All teachers in our school use consistent common	8	28	12	1	4	1
grading and reporting policies across grade levels and courses based on clearly defined criteria.	15%	52%	22%	2%	7%	2%
	54 respondents					
9. All teachers in our school participate in collaborative	12	27	12	1	1	1
learning communities that meet both informally and formally across grade levels and content areas.	22%	50%	22%	2%	2%	2%
-	54 respondents					
10. All teachers in our school have been trained to implement a formal process that promotes discussion about	t 7	26	16	4	0	1
student learning (e.g., action research, examination of student work, reflection, study teams, and peer coaching).	13%	48%	30%	7%	0%	2%
	54 respondents					
11. In our school, challenging curriculum and learning	12	30	11	1	0	0
experiences provide equity for all students in the development of learning, thinking, and life skills.	22%	56%	20%	2%	0%	0%
	54 respondents					
12. In our school, related learning support services are	5	29	16	2	2	0
provided for all students based on their needs.	9%	54 %	30%	4%	4%	0%
	54 respondents					
13. In our school, a formal structure exists so that each	7	34	9	2	2	0
student is well known by at least one adult advocate in the school who supports that student's educational experience.	13%	63%	17%	4%	4%	0%
	54 respondents					
14. In our school, all staff members use student data to	12	27	13	2	0	0
address the unique learning needs of all students.	22%	50%	24%	4%	0%	0%
	54 respondents					
15. In our school, staff members provide peer coaching to	9	30	12	1	2	0
teachers.	17%	56%	22%	2%	4%	0%
	54 respondents					
16. In our school, a formal process is in place to support new staff members in their professional practice.	8	28	13	4	1	0

	15% 54 respondents	52%	24%	7%	2%	0%
17. In our school, all staff members participate in	10	30	11	1	1	1
continuous professional learning based on identified needs of the school.	19% 54 respondents	56%	20%	2%	2%	2%
18. In our school, a professional learning program is	7	32	12	1	1	1
designed to build capacity among all professional and support staff members.	13% 54 respondents	59%	22%	2%	2%	2%
19. In our school, all school personnel regularly engage	9	27	17	0	0	1
families in their children's learning progress.	17% 54 respondents	50%	31%	0%	0%	2%
20. In our school, all stakeholders are informed of policies,	10	28	15	0	1	0
processes, and procedures related to grading and reporting	19%	52%	28%	0%	2%	0%
	54 respondents					

F.	Resources	and	Support
Sy	/stems		

Strongly Agree	Agree	Neutral	Disagree	Strongly Disagree	Not Applicable
5	4	3	2	1	

Section score: 3.76 Network average: 4.08	5	4	3	2	1	
		Number of Responses				
	Percentage of Total Responses					
Our school provides qualified staff members to support	11	36	6	1	0	0
student learning.	20% 54 respondents	67%	11%	2%	0%	0%
2. Our school provides instructional time and resources to	10	31	11	0	2	0
support our school's goals and priorities.	19% 54 respondents	57%	20%	0%	4%	0%
3. Our school provides sufficient material resources to meet	, 3	22	19	8	2	0
student needs.	6% 54 respondents	41%	35%	15%	4%	0%
	10	32	9	1	1	1
4. Our school provides protected instructional time.	19% 54 respondents	59%	17%	2%	2%	2%
5. Our school provides a variety of information resources to	5	31	15	2	1	0
support student learning.	9% 54 respondents	57%	28%	4%	2%	0%
6. Our school provides a plan for the acquisition and	7	32	12	2	1	0
support of technology to support student learning.	13% 54 respondents	59%	22%	4%	2%	0%

7. Our school provides a plan for the acquisition and	5	32	14	1	2	0
support of technology to support the school's operational needs.	9%	59%	26%	2%	4%	0%
neeus.	54 respondents					
8. Our school provides high quality student support services	7	24	15	6	1	1
(e.g., counseling, referrals, educational, and career planning).	13% 54 respondents	44%	28%	11%	2%	2%
9. Our school provides opportunities for students to	7	27	16	4	0	0
participate in activities that interest them.	13% 54 respondents	50%	30%	7%	0%	0%
10. Our school maintains facilities that support student	6	38	8	1	1	0
learning.	11% 54 respondents	70%	15%	2%	2%	0%
11. Our school maintains facilities that contribute to a safe	10	33	8	3	0	0
environment.	19% 54 respondents	61%	15%	6%	0%	0%

G. Using Results for Continuous Improvement

Section score: 3.89 Network average: 4.1

Strongly Agree	Agree	Neutral	Disagree	Strongly Disagree	Not Applicable
5	4	3	2	1	

Ç	5	4	3	2	1	
	Number of Responses					
	Percentage of Total Responses					
Our school uses multiple assessment measures to determine student learning and school performance.	12	35	5	2	0	0
	22% 54 respondents	65%	9%	4%	0%	0%
2. Our school employs consistent assessment measures across classrooms and courses.	6	35	12	1	0	0
	11% 54 respondents	65%	22%	2%	0%	0%
3. Our school has a systematic process for collecting, analyzing, and using data.	8	32	10	4	0	0
	15% 54 respondents	59%	19%	7%	0%	0%
4. Our school ensures all staff members are trained in the evaluation, interpretation, and use of data.	7	24	18	5	0	0
	13% 54 respondents	44%	33%	9%	0%	0%
5. Our school uses data to monitor student readiness and success at the next level.	11	31	11	0	0	1
	20% 54 respondents	57%	20%	0%	0%	2%
6. Our school leaders monitor data related to student achievement.	13	28	12	1	0	0
	24% 54 respondents	52%	22%	2%	0%	0%
7. Our school leaders monitor data related to school continuous improvement goals.	13	26	12	3	0	0

24% **48**% **22**% **6**% **0**% **0**% 54 respondents

H. Open-Ended Questions

- 1. What do you like best about our school?
- 2. What do you like least about our school?
- 3. What is one suggestion you would like to offer to improve our school?