run on 11/16/2018







run on 11/16/2018

Ш	
- 12	~

Student Survey (Middle and High) for Schools

1 survey(s) 625 response(s)

#### **Report Filters**

School: Race: Grade: N/A N/A

**Gender:** Ethnicity: Tag: N/A N/A N/A



run on 11/16/2018



Student Survey (Middle and High) for Schools

1 survey(s) 625 response(s)



#### **AdvancED Certified Content**

#### **Report Summary**

**Overall Score: 3.44** 

Network Average: 3.64



#### **By Survey Section**













Network Average: 3.54

## Using Results for Continuous Improvement: 3.31


Network Average: 3.51


#### **Section Score | Network Average**













Student Survey (Middle and High) for Schools

1 survey(s) 625 response(s)



**AdvancED Certified Content** 

## **Highest Scoring Items**

**E1:** My school gives me multiple assessments to check my understanding of what was taught.

3.94

**E11:** All of my teachers use tests, projects, presentations, and portfolios to check my understanding of what was taught.

3.94

**D3:** In my school, the principal and teachers have high expectations of me.

3.90

G3: My school prepares me for success in the next school year.

3.86

C1: In my school, programs and services are available to help me succeed.

3.86



run on 11/16/2018



Student Survey (Middle and High) for Schools

1 survey(s) 625 response(s)




**AdvancED Certified Content** 

## **Lowest Scoring Items**

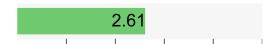
**F2:** In my school, students respect the property of others.




**F5:** In my school, students help each other even if they are not friends.




**D2:** In my school, students treat adults with respect.



C4: In my school, all students are treated with respect.



**F1:** In my school, the building and grounds are safe, clean, and provide a healthy place for learning.





run on 11/16/2018

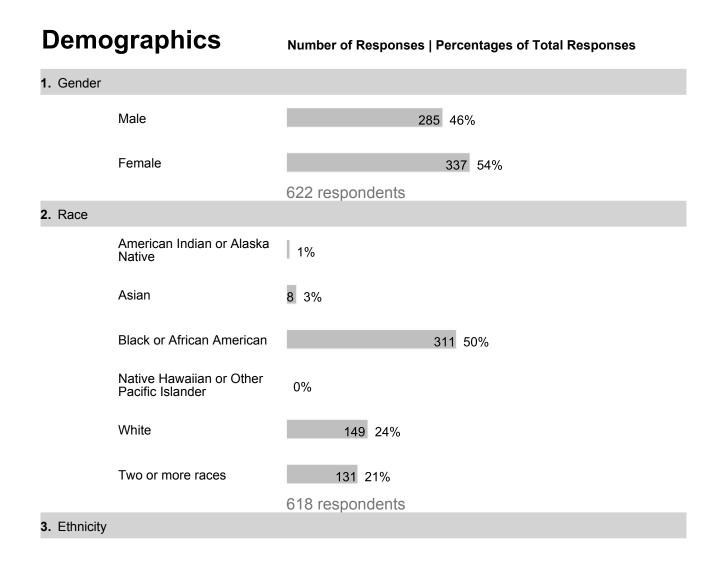


Student Survey (Middle and High) for Schools

1 survey(s) 625 response(s)



#### **AdvancED Certified Content**



Hispanic 181 30%

Not Hispanic or Latino 421 70%

602 respondents

#### 4. Grade

6th grade 267 43%

7th grade 133 21%

8th grade 213 34%

9th grade 0%

10th grade 1%

11th grade 0%

12th grade 0%

625 respondents



# Student Survey (Middle and High)\_021418 run on 11/16/2018



Student Survey (Middle and High) for Schools

1 survey(s) 625 response(s)



#### AdvancED Certified Content

## **C. Purpose and Direction**

Section score: 3.49 Network average: 3.72	Strongly Agree	Agree	Neutral	Disagree	Strongly Disagree	Not Applicable	
	5	4	3	2	1		
	Number of Responses  Percentage of Total Responses						
	Percentage of Total Responses						
In my school, programs and services are available to	123	2	89	161 1	6 14	4	
help me succeed.	<b>20%</b> 607 responder		3% 2	27% 3	% 2%	1%	
2. In my school, the purpose and expectations are clearly	94	2	91 ·	168 3	18	2	
explained to me and my family.	15% 607 responder		3% 2	28% 6	% 3%	0%	
O to accomplish a bigh most to advention in offered	109	2	35 ·	197 4	0 20	6	
3. In my school, a high quality education is offered.	18% 607 responder		9% 3	32% 7	% 3%	1%	
4. In any calcal, all abudants are treated with assess	46	9	3 1	89 12	22 135	22	
4. In my school, all students are treated with respect.	8%		5% 3	1% 20	% 22%	4%	
	607 responder	าเร					

F. La man and the old the selection of the method to be selected and	114	254	180	33	19	7
<b>5.</b> In my school, teachers work together to improve student learning.	19%	42%	30%	5%	3%	1%
a	607 respondents					

D. Governance and Leadership  Section score: 3.37 Network average: 3.54	Strongly Agree	Agree	Neutral	Disagree	Strongly Disagree	Not Applicable
	5	4	3	2	1	
	Number of Responses					
		Pe	rcentage o	of Total Res	ponses	
A le monache et miles que emplied envelle te ell'etradente	150	22	24 1	19 6	38 38 38 38 A	8
1. In my school, rules are applied equally to all students.	25% 604 respondent		<b>7</b> % 2	0% 1	1% 6%	1%
	26	8	8 1	88 1	50 129	23
2. In my school, students treat adults with respect.	4% 604 respondent		3%	1% 25	5% 21%	4%
3. In my school, the principal and teachers have high	177	2	48	130 2	28 17	129 23 21% 4%
<b>3.</b> In my school, the principal and teachers have high expectations of me.	29%	41	1% 2	22% 5	3%	1%

604 respondents

E. Teaching and Assessing for Learning	Strongly Agree	Agree	Neutral	Disagree	Strongly Disagree	Not Applicable
Section score: 3.52 Network average: 3.66	5	4	3	2	1	
			Number	of Respons	ses	
		Pe	rcentage o	of Total Res	ponses	
	158	2'	76	108 2	5 17	3
<ol> <li>My school gives me multiple assessments to check my understanding of what was taught.</li> </ol>	<b>27%</b> 587 responden	47			% 3%	1%
2. My school provides me with challenging curriculum and	114	2	90	136 3	1 13	3
learning experiences.	19% 587 respondent		9% 2	23% 5	% 2%	1%
3. My school prepares me to deal with issues I may face in	98	2	14 1	168 6	0 41	6
the future.	17% 587 responden		5% 2	9% 10	7%	1%
	100	2	21	173 4	8 37	8
4. My school motivates me to learn new things.	17% 587 responden		3% 2	29% 8	% 6%	1%
<b>5.</b> My school offers opportunities for my family to become	61	1	70 2	206 8	4 44	22
involved in school activities and my learning.	10% 587 responden		9% 3	35% 14	<b>1</b> % 7%	4%
6. My school makes sure there is at least one adult who	88	16	69 1	68 8	6 60	16
knows me well and shows interest in my education and future.	15% 587 respondent	<b>29</b> ts	)% 2	9% 15	% 10%	3%
7. My school provides learning services for me according to my needs.	75	2	24	194 5	3 31	10

	13% 587 respondents	38%	33%	9%	5%	2%
8. All of my teachers use a variety of teaching methods and		244	147	39	26	5
learning activities to help me develop the skills I will need to succeed.	21% 587 respondents	42%	25%	7%	4%	1%
<b>9.</b> All of my teachers change their teaching to meet my learning needs.	64	150	200	102	60	11
	11% 587 respondents	26%	34%	17%	10%	2%
<b>10.</b> All of my teachers explain their expectations for learning	133	265	129	38	18	4
and behavior so I can be successful.	23% 587 respondents	45%	22%	6%	3%	1%
11. All of my teachers use tests, projects, presentations,	177	248	104	23	27	8
and portfolios to check my understanding of what was taught.	<b>30%</b> 587 respondents	42%	18%	4%	5%	1%
<b>12.</b> All of my teachers provide me with information about m	<sub>v</sub> 105	263	155	37	24	3
learning and grades.	18% 587 respondents	45%	26%	6%	4%	1%
<b>13.</b> All of my teachers keep my family informed of my	75	153	203	91	53	12
academic progress.	13% 587 respondents	26%	35%	16%	9%	2%
	94	201	163	62	57	10
<b>14.</b> All of my teachers fairly grade and evaluate my work.	16% 587 respondents	34%	28%	11%	10%	2%

F. Resources	and	<b>Support</b>
Systems		

Section score: 3.1 Network average: 3.54

Strongly Agree	Agree	Neutral	Disagree	Strongly Disagree	Not Applicable
5	4	3	2	1	

	5	4	3	2	1				
		Number of Responses							
	Percentage of Total Responses								
<b>1.</b> In my school, the building and grounds are safe, clean, and provide a healthy place for learning.	43	132	144	117	120	20			
	7% 576 respondents	23%	25%	20%	21%	3%			
2. In my school, students respect the property of others.	29	61	148	149	165	24			
	5% 576 respondents	11%	26%	26%	29%	4%			
<b>3.</b> In my school, a variety of resources are available to help me succeed (e.g., teaching staff, technology, media center).	101	250	162	29	30	4			
		43%	28%	5%	5%	1%			
4. In my school, computers are up-to-date and used by	92	232	155	46	44	7			
teachers to help me learn.	16% 576 respondents	40%	27%	8%	8%	1%			
5. In my school, students help each other even if they are	31	82	157	124	161	21			
<b>5.</b> In my school, students help each other even if they are not friends.	5% 576 respondents	14%	27%	22%	28%	4%			
<b>6.</b> In my school, I can participate in activities that interest	109	226	145	49	36	11			
me.	19% 576 respondents	39%	25%	9%	6%	2%			
<b>7.</b> In my school, I have access to counseling, career planning, and other programs to help me in school.	83	193	196	55	34	15			

 14%
 34%
 34%
 10%
 6%
 3%

 576 respondents

# G. Using Results for Continuous Improvement

Section score: 3.31 Network average: 3.51

Strongly Agree	Agree	Neutral	Disagree	Strongly Disagree	Not Applicable
5	4	3	2	1	

	Number of Responses						
	Percentage of Total Responses						
My school shares information about school success with	46	157	216	88	46	21	
my family and community members.	8% 574 respondents	27%	38%	15%	8%	4%	
2 My school considers students' opinions when planning	43	139	195	96	80	21	
<b>2.</b> My school considers students' opinions when planning ways to improve the school.	<b>7%</b> 574 respondents	24%	34%	17%	14%	4%	
3. My school prepares me for success in the next school	147	246	136	19	23	3	
year.	26% 574 respondents	43%	24%	3%	4%	1%	

## **H. Open-Ended Questions**

- 1. What do you like best about your school?
- 2. What do you like least about your school?
- 3. What is one suggestion you would like to offer to improve your school?