run on 04/22/2019







surveys BCPS Student Survey (Elementary 3-5) 2018

run on 04/22/2019

	0		
- ((١	
- (v	,	
- 22			

Student Survey (Elementary) for Schools

1 survey(s) 78 response(s)

Grade:

N/A

Report Filters

School: Race: N/A N/A

Ethnicity: N/A **Tag:** N/A Gender: N/A



run on 04/22/2019



Student Survey (Elementary) for Schools

1 survey(s) 78 response(s)



AdvancED Certified Content

Report Summary

Overall Score: 2.86

Network Average: 2.77



By Survey Section



2.95



Network Average: 2.9



Network Average: 2.68

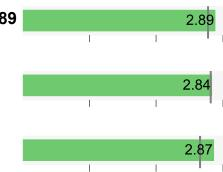




Network Average: 2.82

Using Results for Continuous Improvement: 2.87

Network Average: 2.66





run on 04/22/2019



Student Survey (Elementary) for Schools

D3: In my school my teachers want me to do my best work.

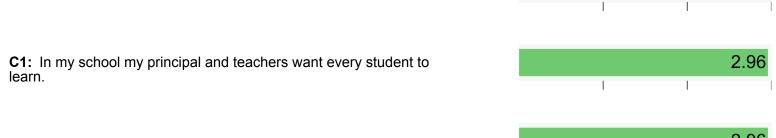
1 survey(s) 78 response(s)

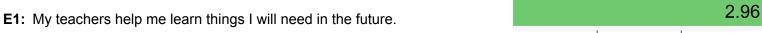
2.99

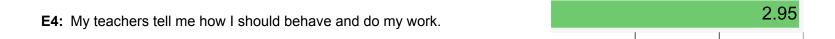


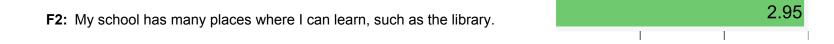
AdvancED Certified Content

Highest Scoring Items











run on 04/22/2019



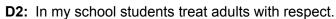
Student Survey (Elementary) for Schools

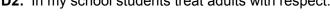
1 survey(s) 78 response(s)

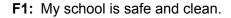


AdvancED Certified Content

Lowest Scoring Items

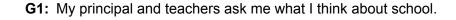
























run on 04/22/2019

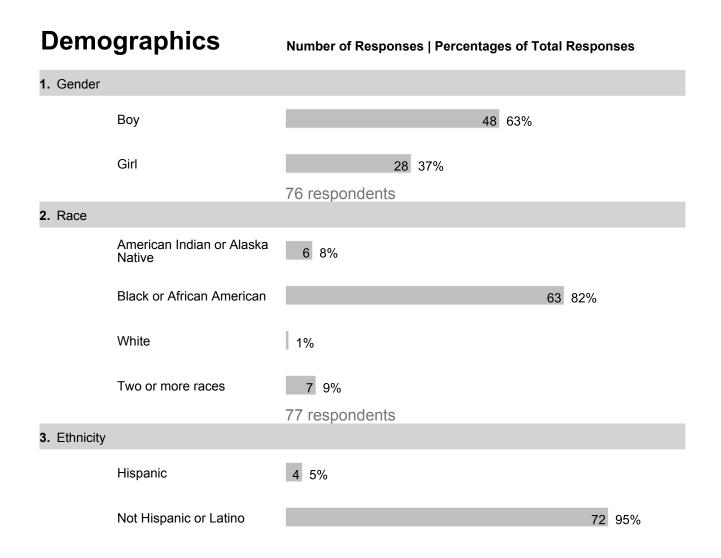


Student Survey (Elementary) for Schools

1 survey(s) 78 response(s)



AdvancED Certified Content



76 respondents

4. Grade 3rd grade 77 99% 5th grade 1% 78 respondents



BCPS Student Survey (Elementary 3-5) 2018 run on 04/22/2019

Student Survey (Elementary) for Schools

1 survey(s) 78 response(s)



AdvancED Certified Content

C. Purpose and Direction

Section score: 2.95 Network average: 2.9

2

I Agree

3

1

I Don't Agree

1.	In my school	my principal	and teachers	want every	student to learn.

2. In my school I am learning new things that will help me.

Percenta	age of Total Respo	onses
71	3	0
96% 74 respondents	4%	0%
70	3	1
95% 74 respondents	4%	1%

Number of Responses

I'm Not Sure

D. Governance and Leadership

Section score: 2.77 Network average: 2.68

1.	In my school I am trea	ated fairly.

- 2. In my school students treat adults with respect.
- 3. In my school my teachers want me to do my best work.

3	2	1
	-	·
Nι	imber of Responses	3
Percen	tage of Total Respo	nses
60	11	3
81%	15%	4%
74 respondents		
45	25	4
61%	34%	5%
74 respondents		
73	1	0
99%	1%	0%
74 respondents		

I'm Not Sure

I Don't Agree

I Agree

E. Teaching and Assessing for Learning

Section score: 2.89 Network average: 2.78	3	2	1	
	Nui	mber of Responses	5	
	Percent	Percentage of Total Responses		
	70	3	0	
My teachers help me learn things I will need in the future.	96% 73 respondents	4%	0%	
	68	4	1	
2. My teachers use different activities to help me learn.	93% 73 respondents	5%	1%	
O. Mustanahara liatan ta maa	65	3	5	
3. My teachers listen to me.	89% 73 respondents	4%	7%	
	70	2	1	
4. My teachers tell me how I should behave and do my work.	96% 73 respondents	3%	1%	
	58	10	5	
5. My teachers ask my family to come to school activities.	79% 73 respondents	14%	7%	
	69	3	1	
6. My teachers always help me when I need them.	95% 73 respondents	4%	1%	
7. My teachers tell my family how I am doing in school.	67	4	2	

I Agree

I'm Not Sure

I Don't Agree

	73 respondents	5%	3%
	70	1	2
8. My teachers care about students.	96% 73 respondents	1%	3%

F. Resources and Support Systems

I Agree

I'm Not Sure

I Don't Agree

Section score: 2.84 Network average: 2.82

3

2

1

	Number of Responses Percentage of Total Responses		
			nses
	47	25	1
1. My school is safe and clean.	64%	34%	1%
	73 respondents		
	70	2	1
2. My school has many places where I can learn, such as the library.	96%	3%	1%
	73 respondents		
	68	4	1
3. My school has computers to help me learn.	93%	5%	1%
	73 respondents		
4. My school wants children in our school to help each other even if we are	66	5	2
not friends.	90%	7%	3%
	73 respondents		

G. Using Results for Continuous Improvement

Section score: 2.87 Network average: 2.66

- 2. My principal and teachers tell children when they do a good job.
- 3. My principal and teachers help me to be ready for the next grade.

3	2	1
Nu	mber of Responses	6
Percen	tage of Total Respo	nses
59	7	4
84% 70 respondents	10%	6%
63	6	1
90% 70 respondents	9%	1%
66	3	1
94% 70 respondents	4%	1%

I'm Not Sure

I Don't Agree

I Agree

H. Open-Ended Questions

- 1. What do you like the most about your school?
- 2. What is one thing you don't like about your school?
- 3. What is one idea that would make your school a better place?