BCPS Staff Survey 2018

run on 11/06/2018





Copyright © 2016 AdvancED All Rights Reserved

Ethnicity: N/A **Tag:** N/A School: N/A Gender: Role: N/A N/A Experience: N/A Race: N/A

Report Filters

Staff Survey for Schools

run on 11/06/2018

surveys BCPS Staff Survey 2018

1 survey(s) 43 response(s)

:	surveys	BCPS Staff Survey 2018
		run on 11/06/2018

run on 11/06/2018

1 survey(s) 43 response(s)

Staff Survey for Schools



Report Summary	By Survey Section	Section Score Network Average
Overall Score: 4.21 Network Average: 4.08	Purpose and Direction: 4.21 Network Average: 4.22	4.21
4.21	rk Average: 4.08	4.17
	Teaching and Assessing for Learning: 4.16 Network Average: 3.97	6 4 .1 <mark>6</mark>
		4.21
	Using Results for Continuous Improvement: 4.36 Network Average: 4.1	4.36

SURVEYS BCPS Staff Survey 2018

Staff Survey for Schools

R AdvancED Certified Content

Highest Scoring Items

G6: Our school leaders monitor data related to student achievement.

G7: Our school leaders monitor data related to school continuous improvement goals.

D4: Our school's leaders expect staff members to hold all students to high academic standards.

F1: Our school provides qualified staff members to support student learning.

F4: Our school provides protected instructional time.

			4.49	
I	I	I	I	1
			4.46	


1


			4.45
I	I	I	I

1

1







1 survey(s) 43 response(s)

surveys **BCPS Staff Survey 2018** run on 11/06/2018

Staff Survey for Schools

AdvancED Certified Content

Lowest Scoring Items

F3: Our school provides sufficient material resources to meet student needs.

F8: Our school provides high quality student support services (e.g., counseling, referrals, educational, and career planning).

D9: Our school's leaders engage effectively with all stakeholders about the school's purpose and direction.

C2: Our school's purpose statement is formally reviewed and revised with involvement from stakeholders.

D10: Our school's leaders provide opportunities for stakeholders to be involved in the school.

E19: In our school, all school personnel regularly engage families in their children's learning progress.

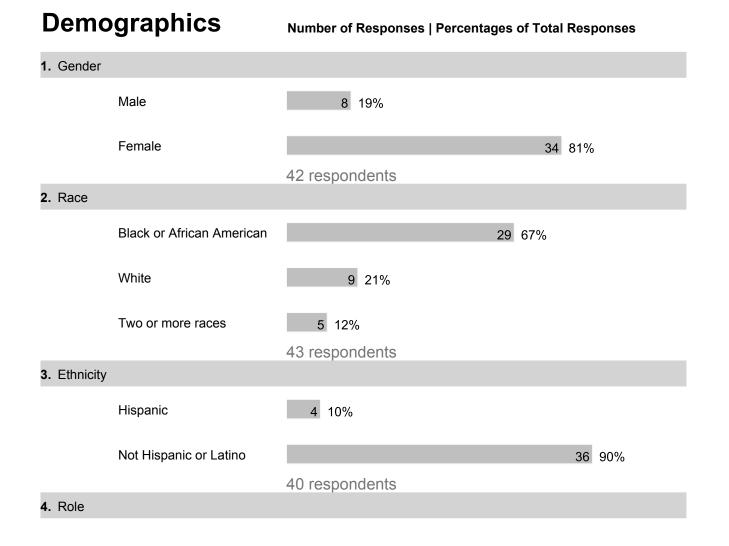


1 survey(s) 43 response(s)

Staff Survey for Schools

1 survey(s) 43 response(s)

AdvancED Certified Content



Support Staff	2 5%
Teacher	35 81%
Other	6 14%
	43 respondents
5. Experience	
Less than 1 year	3 7%
1-3 years	5 12%
4-10 years	11 26%
11-20 years	16 37%
More than 20 years	8 19%
	43 respondents

SURVEYS BCPS Staff Survey 2018 run on 11/06/2018

Staff Survey for Schools

AdvancED Certified Content

C. Purpose and Direction

Section score: 4.21 Network average: 4.22	Agree	Agroo	itoutiui	Diodgioo	Disagree	Not Applicable
	5	4	3	2	1	
			Number	of Respon	ses	
		Pe	rcentage o	of Total Re	sponses	
1. Our school's purpose statement is clearly focused on	20	1	19	2	0 1	0
dent success.	48% 42 respondent		5%	5% ()% 2%	0%
. Our school's purpose statement is formally reviewed ar	13	1	9	7	1 1	1
revised with involvement from stakeholders.	$5 4$ $\frac{5 4}{20}$ bose statement is clearly focused on $\frac{20 19}{48\% 45\%}$ $\frac{42 \text{ respondents}}{42 \text{ respondents}}$ bose statement is based on shared hat guide decision-making.} $\frac{15 23}{36\% 55\%}$ $\frac{15 23}{36\% 55\%}$ $\frac{16 19}{42 \text{ respondents}}$	5% 1	17%	2% 2%	2%	
3. Our school's purpose statement is based on shared	15	2	23	3	0 1	0
values and beliefs that guide decision-making.			5%	7% ()% 2%	0%
4. Our school's purpose statement is supported by the	16	1	9	6	0 1	0
policies and practices adopted by the school board or governing body.			5% 1	14%	0% 2%	0%

Strongly Agree

Neutral

Page 8 of 19

1 survey(s) 43 response(s)

Strongly

Disagree

	19	18	4	0	1	0
5. Our school has a continuous improvement process based on data, goals, actions, and measures for growth.	45%	43%	10%	0%	2%	0%
	42 respondents					

D. Governance and Leadership Section score: 4.17 Network average: 4.12	Strongly Agree	Agree	Neutral	Disagree	Strongly Disagree	Not Applicable
	5	4	3	2	1	
			Number	of Respons	ses	
		Ре	ercentage o	of Total Res	ponses	
1. Our school's governing body or school board complies	16		18	6	0 1	0
with all policies, procedures, laws, and regulations.	39% 41 respondent		4% 1	15% 0	% 2%	0%
2. Our school's governing body or school board maintains a distinction between its roles and responsibilities and those of school leadership.	15		18	6	1 1	0
	37% 41 respondent		4% 1	15% 2	% 2%	0%
3. Our school's leaders support an innovative and	18		16	5	1 1	0
collaborative culture.	44% 41 respondent		9% 1	2% 2	% 2%	0%
4. Our school's leaders expect staff members to hold all	24		13	3 () 1	0
students to high academic standards.	59% 41 respondent	-	2%	7% 0°	% 2%	0%
5. Our school's leaders hold themselves accountable for	17		16	5	1 2	0
student learning.	41% 41 respondent	-	9% 1	2% 2	% 5%	0%
6. Our school's leaders hold all staff members accountable	20		15	4	1 1	0
for student learning.	49% 41 respondent	_	7% 1	10% 2	% 2%	0%
Our school's leaders regularly evaluate staff members on criteria designed to improve teaching and learning.	18		20	2 0) 1	0

	44% 41 respondents	49%	5%	0%	2%	0%
8. Our school's leaders ensure all staff members use supervisory feedback to improve student learning.	16	18	4	2	1	0
	39% 41 respondents	44%	10%	5%	2%	0%
9. Our school's leaders engage effectively with all	11	21	8	0	1	0
stakeholders about the school's purpose and direction.	27% 41 respondents	51%	20%	0%	2%	0%
10. Our school's leaders provide opportunities for	14	17	8	1	1	0
stakeholders to be involved in the school.	34% 41 respondents	41%	20%	2%	2%	0%

E. Teaching and Assessing for Learning	Strongly Agree	Agree	Neutral	Disagree	Strongly Disagree	Not Applicable
Section score: 4.16 Network average: 3.97	5	4	3	2	1	
			Number	of Respons	ses	
		Pe	rcentage o	of Total Res	ponses	
1. All teachers in our school monitor and adjust curriculum,	18		20	2 0) 1	0
instruction, and assessment based on data from student assessments and examination of professional practice.	44% 41 respondent		9%	5% 0%	% 2%	0%
 All teachers in our school personalize instructional strategies and interventions to address individual learning needs of students. 	13	2	23	4 (0 1	0
	32% 41 respondent	_	6% 1	0% 0	% 2%	0%
3. All teachers in our school regularly use instructional	15	1	19	6	0 1	0
strategies that require student collaboration, self-reflection, and development of critical thinking skills.	37% 41 respondent		6% 1	5% 0	% 2%	0%
4. All teachers in our school use a variety of technologies as	20		17	3 0) 1	0
instructional resources.	49% 41 respondent		1%	7% 0%	% 2%	0%
5. All teachers in our school use a process to inform	15	2	22	3 0) 1	0
students of their learning expectations and standards of performance.	37% 41 respondent		4%	7% 0%	% 2%	0%
6. All teachers in our school provide students with specific	13	2	21	6	0 1	0
and timely feedback about their learning.	32% 41 respondent		1% 1	5% 0	% 2%	0%

7. All teachers in our school use multiple types of	15	20	5	0	1	0
assessments to modify instruction and to revise the curriculum.	37% 41 respondents	49%	12%	0%	2%	0%
8. All teachers in our school use consistent common	16	20	3	1	1	0
grading and reporting policies across grade levels and courses based on clearly defined criteria.	39% 41 respondents	49%	7%	2%	2%	0%
9. All teachers in our school participate in collaborative	16	19	4	1	1	0
learning communities that meet both informally and formally across grade levels and content areas.	39% 41 respondents	46%	10%	2%	2%	0%
10. All teachers in our school have been trained to implement a formal process that promotes discussion about	14	21	4	1	1	0
student learning (e.g., action research, examination of student work, reflection, study teams, and peer coaching).	34% 41 respondents	51%	10%	2%	2%	0%
11. In our school, challenging curriculum and learning	13	24	3	0	1	0
experiences provide equity for all students in the development of learning, thinking, and life skills.	32% 41 respondents	59%	7%	0%	2%	0%
12. In our school, related learning support services are	11	26	3	0	1	0
provided for all students based on their needs.	27% 41 respondents	63%	7%	0%	2%	0%
13. In our school, a formal structure exists so that each	14	21	5	0	1	0
student is well known by at least one adult advocate in the school who supports that student's educational experience.	34% 41 respondents	51%	12%	0%	2%	0%
14. In our school, all staff members use student data to	13	21	5	1	1	0
address the unique learning needs of all students.	32% 41 respondents	51%	12%	2%	2%	0%
15. In our school, staff members provide peer coaching to	14	21	3	2	1	0
teachers.	34% 41 respondents	51%	7%	5%	2%	0%
16. In our school, a formal process is in place to support new staff members in their professional practice.	16	21	2	1	1	0

	39% 41 respondents	51%	5%	2%	2%	0%
17. In our school, all staff members participate in continuous professional learning based on identified needs of the school.	16 39%	18 44%	5 12%	0%	1 2%	1 2%
18. In our school, a professional learning program is designed to build capacity among all professional and support staff members.	41 respondents 14	23	2	1	1	0
	34% 41 respondents	56%	5%	2%	2%	0%
19. In our school, all school personnel regularly engage families in their children's learning progress.	12	20	8	0	1	0
amines in their children's learning progress.	29% 41 respondents	49%	20%	0%	2%	0%
20. In our school, all stakeholders are informed of policies,	16	17	7	0	1	0
processes, and procedures related to grading and reporting	. 39% 41 respondents	41%	17%	0%	2%	0%

41 respondents

F. Resources and Support Strongly Neutral Disagree Strongly Agree Not **Systems** Agree Disagree **Applicable** Section score: 4.21 Network average: 4.08 4 3 2 5 1 **Number of Responses Percentage of Total Responses** 15 2 21 0 1 0 1. Our school provides qualified staff members to support student learning. 54% 38% 5% 0% 3% 0% 39 respondents 19 16 3 0 0 1 2. Our school provides instructional time and resources to support our school's goals and priorities. 49% 41% 8% 0% 3% 0% 39 respondents 11 18 7 1 2 0 3. Our school provides sufficient material resources to meet student needs. 28% 46% 18% 3% 5% 0% 39 respondents 20 17 1 0 1 0 4. Our school provides protected instructional time. 51% 3% 44% 0% 3% 0% 39 respondents 3 2 0 17 16 1 5. Our school provides a variety of information resources to support student learning. 44% 41% 8% 5% 3% 0% 39 respondents 19 1 0 17 1 1 6. Our school provides a plan for the acquisition and support of technology to support student learning. 44% 49% 3% 3% 3% 0% 39 respondents

7. Our school provides a plan for the acquisition and	16	19	2	1	1	0
support of technology to support the school's operational needs.	41% 39 respondents	49%	5%	3%	3%	0%
8. Our school provides high quality student support service	s 13	15	8	2	1	0
(e.g., counseling, referrals, educational, and career planning).	33% 39 respondents	38%	21%	5%	3%	0%
9. Our school provides opportunities for students to	15	17	5	1	1	0
participate in activities that interest them.	38% 39 respondents	44%	13%	3%	3%	0%
10. Our school maintains facilities that support student	16	19	3	0	1	0
learning.	41% 39 respondents	49%	8%	0%	3%	0%
11. Our school maintains facilities that contribute to a safe environment.	15	19	4	0	1	0
	38% 39 respondents	49%	10%	0%	3%	0%

G. Using Results for Continuous Improvement

Section score: 4.36 Network average: 4.1

Strongly Agree	Agree	Neutral	Disagree	Strongly Disagree	Not Applicable
5	4	3	2	1	

	Number of Responses							
	Percentage of Total Responses							
1. Our school uses multiple assessment measures to	18	20	0	0	1	0		
determine student learning and school performance.	46% 39 respondents	51%	0%	0%	3%	0%		
2. Our school employs consistent assessment measures	15	23	0	0	1	0		
across classrooms and courses.	38% 39 respondents	59%	0%	0%	3%	0%		
3. Our school has a systematic process for collecting,	18	17	3	0	1	0		
analyzing, and using data.	46% 39 respondents	44%	8%	0%	3%	0%		
4. Our school ensures all staff members are trained in the	16	19	2	1	1	0		
evaluation, interpretation, and use of data.	41% 39 respondents	49%	5%	3%	3%	0%		
5. Our school uses data to monitor student readiness and success at the next level.	19	17	2	0	1	0		
	49% 39 respondents	44%	5%	0%	3%	0%		
6. Our school leaders monitor data related to student achievement.	22	16	0	0	1	0		
	56% 39 respondents	41%	0%	0%	3%	0%		
 Our school leaders monitor data related to school continuous improvement goals. 	21	17	0	0	1	0		

54%	44%	0%	0%	3%	0%
39 respondents					

H. Open-Ended Questions

- 1. What do you like best about our school?
- 2. What do you like least about our school?
- 3. What is one suggestion you would like to offer to improve our school?